Gloucestershire Hospitals

GLOUCESTERSHIRE HOSPITALS NHS FOUNDATION TRUST Public Board of Directors Meeting 13.30, Thursday 11 May 2023 Bluecoat Room, Gloucester Guildhall AGENDA						
Ref	Item	Purpose	Report type	Time		
1	Chair's Welcome and Introduction					
2	Apologies for absence			13.30		
3	Declarations of interest					
4	Minutes of Board meeting held on 9 March 2023	Approval	Enc 1	10.05		
5	Matters arising from Board meeting held on 9 March 2023	Assurance		13.35		
6	Staff Story Katherine Holland, Patient Experience Manager	Information	Presentation	13.40		
7	Chief Executive's Briefing Deborah Lee, Chief Executive Officer	Information	Enc 2	14.00		
8	Board Assurance Framework Kat Cleverley, Trust Secretary	Review	Enc 3	14.15		
9	Trust Risk Register Mark Pietroni, Medical Director	Assurance	Enc 4	14.25		
10	Operational Plan 2023-24 <i>Karen Johnson, Director of Finance, and Qadar Zada, Chief Operating Officer</i>	Assurance	Enc 5	14.35		
11	Finance and Resources Committee Report Jaki Meekings-Davis, Non- Executive Director, Karen Johnson, Director of Finance	Assurance	Enc 6	14.45		
12	People and Organisational Development Committee Report <i>Balvinder</i> <i>Heran, Non-Executive Director</i>	Assurance	Enc 7	15.15		
	Break (15.30-15.40)					
13	Quality and Performance Committee Report <i>Alison Moon, Non-Executive Director, Matt Holdaway, Chief Nurse and Director of Quality, and Qadar Zada, Chief Operating Officer</i>	Assurance	Enc 8	15.40		
14	Audit and Assurance Committee Report Claire Feehily, Non-Executive Director	Assurance	Enc 9	16.10		
15	Any other business		None	16.20		
16	Governor Observations					
	Close by 16.45					

Unconfirmed

	GLOUCESTERSHIRE HOSPITALS NHS FOUNDATION TRUST						
	Minutes of the Public Board of Directors' Meeting						
	9 March 2023, 10.15, Lecture Hall Redwood Education Centre						
Chair							
Prese	ent	Vareta Bryan	VB	Non-Executive Director			
		Claire Feehily	CF	Non-Executive Director			
		Marie-Annick Gournet	MAG	Non-Executive Director			
		Balvinder Heran	BH	Non-Executive Director			
	Matt Holdaway MH Chief Nurse and Director of Quality						
		Karen Johnson	KJ	Director of Finance			
		Simon Lanceley	SL	Director of Strategy and Transformation			
		Kaye Law-Fox	KLF	Associate Non-Executive Director/Chair of GMS			
		Deborah Lee	DL	Chief Executive Officer			
		Alison Moon	AM	Non-Executive Director			
		Sally Moyle	SM	Associate Non-Executive Director			
		Mike Napier	MN	Non-Executive Director			
		Mark Pietroni	MP	Medical Director and Director of Safety			
		Rebecca Pritchard	RP CR	Associate Non-Executive Director			
		Claire Radley		Director for People and Organisational Development			
		Qadar Zada	QZ	Chief Operating Officer			
Atter	nding	Karen Bradshaw	KB	Parent (item 6 only)			
		James Brown	JB	Director of Engagement, Involvement and Communications			
		Kat Cleverley	KC	Trust Secretary (minutes)			
		Suzie Cro	SC	Deputy Director of Quality (item 6 only)			
		Micky Griffith	MG	Programme Director (item 14 only)			
		Henry Harrison	HH	NHS Graduate Management Trainee			
		Katherine HollandKHKaren TomisinoKT		Patient Experience Manager (item 6 only)			
				Matron, Neonatal and Paediatric Special Nursing (item 6 only)			
		Becky Wood	BW	Paediatric Nurse (item 6 only)			
Obse	rvers	Four governors, two mem	bers of sta	ff, and two CQC representatives observed the meeting in person.			
Ref				Item			
1	Chair'	s welcome and introductio	n				
	DE we	lcomed everyone to the me	eeting.				
	DE ad	advised the Board that she continued to jointly visit services with the Chair of Gloucestershire Health and					
	Care I	NHS Foundation Trust; rece	ent visits h	ad included eating disorders services, acute stroke services and			
			•	gical admissions unit next week and would be walked through the			
action plan, which demonstrated a great amount of work that was underway following the CQC report				ount of work that was underway following the CQC report.			
2	Apolo	gies for absence					
Jaki Meekings-Davis, Non-Executive Director							
3 Declarations of interest							
	There	were no new declarations.					
4	Minut	es of Board meeting held o	on 12 Janua	ary 2023			
	The m	inutes were approved as a	true and ac	ccurate record.			
5	Matte	ers arising from Board meet	ting held o	n 12 January 2023			

Unconfirmed

	All matters arising were updated.
6	Patient Story
	KB presented the story of her son, who was a patient of the Trust's paediatric oncology services. KB focused on parents' feelings and experiences of looking after their child in hospital and noted some key suggestions, including: somewhere to sleep when in hospital for a longer period of time; sustenance; ability to talk, ask questions and raise concerns; and confidence that those providing care were trained, skilled and knowledgeable. Open communication was particularly important, and parents would benefit from understanding the correct procedure for raising concerns and complaints, and a dedicated platform for parents to raise thoughts and ideas for improvement.
	The Board was advised of achievements that had been made so far, including: implementation of a parent representation group that met monthly with senior staff to provide feedback and ideas; folding beds had been located within the hospital and utilised on the ward; a new fridge freezer had been installed in the parents' kitchen; tea and coffee had been made available; additional storage had been created for parents to use; and emergency toiletry and comfort packs had been provided by the Charity. These improvements would be extended to the main ward to increase positive patient and family experience.
	Further improvements were suggested; appropriate in-house psychological support for patients, parents and siblings; and staff improvements including robust plans around skills training, knowledge transfer, covering staff absence, consistency and retention, and filling vacancies at the earliest opportunity.
	BW noted that the team was involved in the Paediatric Early Warning System (PEWS) project; one of the aspects of the project was for nurses to speak to the child and families to ask how the child was different from the last time they were observed. The Board was advised that a Worries and Concern project had been established which aimed to improve patient and family experience.
	The Board thanked KB for attending and sharing her and her son's story. The Board was impressed by the patient-led activity that was in progress to improve the experience of all patients and families using the Trust's services.
7	Chief Executive's Briefing
	DL briefed the Board as follows:
	 Although the Trust continued to experience a very challenging operational environment, encouraging improvements in performance had been seen and a positive upward trajectory continued. Pre-empting and boarding continued, however processes and policies continued to be monitored on a regular basis to ensure the best care possible for patients who met boarding criteria. The commitment remained to cease boarding as soon as operational conditions permitted. The Trust continued to focus on delayed discharge, and the Board noted particular improvements with regards to patients with No Criteria to Reside (NCTR) and improving patient experience; the Board was advised of two young people who had been in hospital for over 180 days but had now been discharged. Continued focused work would support the decongestion of Emergency Departments, with an improvement programme in place that had identified a number of themes and trends to identify appropriate packages of care to enable patients to go home sooner. Cancer performance was progressing well, with 264 patients now waiting over 62 days, down from 420 patients. DL commended the Chief Operating Officer's leadership for this significant improvement. The organisation was busy preparing for industrial action that was planned for the following week, with learning points incorporated from previous planning. The Board was advised that the Trust would not be able to open all services over the three-day strike period, but focus on ward-based care and emergency care would be prioritised. Staff survey results had been published today, which were very disappointing. The Trust had held staff
	webinars in advance of the publication; over 300 staff had attended.

	 The Trust had celebrated Overseas Workers' Day. Four workshops had been arranged to discuss the Equality Diversity System which would focus on the organisation's assessment of its impact of discrimination on patients and staff, which provided an opportunity for the Trust to support a healthier and happier workforce, which in turn would increase quality of patient care. DL had taken part in Bristol Medical School's annual review of the Undergraduate Academy, and feedback had been very positive. The Board noted that, in recognition of how much staff valued the subsidised food offer at the Trust, this would continue through to next year. In collaboration with the Trust's Green Council, free drinks would be provided to staff only if a reusable cup was used and plastic bottled water would no longer be available.
8	Board Assurance Framework
	The BAF was presented for assurance. A new set of strategic risks had been developed which reflected the current position of the Trust. The risks would be discussed at relevant Committees for further refinement and updates at each meeting, and would be regularly reviewed by executive leads. The corporate governance team would now begin to look at aligning committee agendas to the strategic risks set out in the BAF to provide greater focus on the key strategic issues and to continue to refine reporting. KC advised that the People and Organisational Development Committee had discussed the new People risks on 28 February, and the agenda had been aligned to the two risks; reports and discussions would be aligned accordingly to develop a clear link between key concerns and issues, the Board Assurance Framework, and discussions held at committee and Board meetings.
9	Scheme of Delegation, Standing Financial Instructions and Standing Orders
	The documents were presented for ratification, as they had been approved at Finance and Resources Committee in January. Communication to staff on the key changes would be included as part of the usual staff briefings. The Board ratified the Scheme of Delegation, Standing Financial Instructions and Standing Orders.
10	Trust Risk Register
	The Board received the report for information, noting that two new risks had been added to the register. MP advised that the risk related to water safety would be discussed at Quality and Performance Committee to provide a fuller update.
11	People and Organisational Development Committee Report
	BH advised the Board that the Committee met formally every other month, with development sessions in between to focus on key priorities of retention, recruitment and staff wellbeing and morale. Additional staff, including divisional leads, were invited to the development sessions to monitor the impact of the work of the Committee. BH noted that February's meeting had been strong, with a focus on the staff survey results and plans to address the key themes. There was a lot of work to do, however there was also a lot of enthusiasm to make real, positive change for staff.
	Staff Survey Results
	Staff survey results had been published at 9.30am this morning. Webinars had been held with staff yesterday, with comments, questions and reflections captured. The Board noted that 50% of the Trust's staff had responded to the survey, and bank colleagues had been included for the first time.
	The Trust's engagement score was 6.3, which had deteriorated from last year and was below the national average of 6.6. In relation to People Promises scores, the Trust was the worst-performing trust across the following areas: Compassionate and Inclusive; A Voice that Counts; Working Flexibly; and We Are a Team.
	CR advised the Board that a lot of work had already started to address the feedback reflected in the survey, with culture work focusing on addressing poor behaviours, confronting discrimination, building psychological safety,

	and increasing involvement of colleagues on matters and decisions that affect them. Focus would also be needed to improve health and wellbeing, including flexible working, maintaining an effective work/life balance, and improving team and line manager relationships and effectiveness.
	CR advised that Board of the change principles that would be utilised, with three key priorities: Teamwork and Leadership; Discrimination; and Raising Concerns and Speaking Up.
	CF acknowledged that the results were difficult, but commended the candid approach and the programme that would support significant improvement. CF noted that the Trust would need to ensure facilitators, trainers and developers who helped the organisation with this work were able to engage with the most challenged teams to really make a difference.
	MN reflected his disappointment at the results, and challenged the sufficiency of the action plans in place; the overall programme would take three years, but what was the plan to address some of the challenges in the immediate term. RP noted that she had joined one of the staff webinars and had also reflected on the three-year timeframe, noting that some staff may feel frustrated at the length of time and wondered what the Trust was going to do now. VB reflected that the work would feel disruptive and uncertain to the organisation, and queried how this would be anchored within the Trust so that staff would not feel overwhelmed.
	MAG felt that bridging the gap between initiatives that the Trust had implemented in the past and the new culture programme, as there may have been successes in previous years. MAG also noted that race discrimination would require intercultural understanding and communication.
	DL noted that the senior team wanted to signal this as a watershed moment for the Trust, where there would be recognition of the issues and a collaborative effort to make real, positive change for all staff members. The Board was also advised that the culture programme work had been underway for some time, with a lot of work already taken place. The Trust had extended the food subsidy offer as a result of staff feedback and to show staff how much they were valued; a letter would also be sent from the CEO to each member of staff to ask them for the one key thing that would make a difference to their response to recommend the Trust as a place to work and receive care. DL recognised that the immediate here and now was just as important as the longer-term culture programme and felt that there were a number of quick wins that would signal the Trust's intent and provide staff with a sense of change.
	MH also reflected on the need for a cultural education programme for wards in the Trust who were welcoming international workers.
	KLF felt that the three-year culture programme was positive, and indicated that the issues were being carefully considered and planned, rather than a reactive solution. BH noted her support for the programme and timeframe for delivery.
	CR advised the Board that pace would be key, and the team would review staff experience around ward moves, with clinicians and ward staff deciding the timings to ensure greater involvement and a better overall process.
	The Board supported the culture work, noting that they would take part in development workshops and receive regular updates on the programme.
12	Quality and Performance Committee Report
	AM updated the Board on key issues from February and January meetings. The Committee continued to see a pressured system. Comprehensive maternity reports had been received in February, including the Safer Staffing report. Planned care and cancer performance had been noted, with some assurance taken on the plans in place and the recent improvements in cancer noted. The Committee had been advised of a new emerging risk related to end-of-life care reflecting delays in discharge meaning many patients did not get to die at home despite this being their preference, which the Committee was monitoring. The red rated area on the report related to urgent and emergency care, which continued to be driven by the pre-empting and boarding of patients.
	Quality and Performance Report

	Other key points were highlighted as follows:
	 There had been an increase in PALS contacts and complaints, related to boarding. Themes were identified around experience of boarding, and privacy and dignity issues. The Board was advised that the boarding policy continued to be reviewed three times per week, with thematic analysis reviewed. Themes were consistent around safe staffing and criteria of patients receiving corridor care. Teams continued to hold safety huddles, which monitored the impact of boarding. The Trust had initiated a quality improvement project around handover procedures, and an audit into adherence to the National Early Warning Score (NEWS) would be undertaken. The Board was advised that a Quality Summit had been organised to discuss boarding, its associated issues and risks, and consider the trajectory needed to stop boarding practices. The Summit would include emergency department congestion issues. MH noted that it was important to involve staff in this summit.
13	thanked RP for flagging this and responded that this was due to a data error which would be rectified. Maternity Safer Staffing Report
10	The Board received the report for information, noting that it had been reviewed by Quality and Performance Committee in February. The report provided assurance on the workforce planning tools utilised to review midwifery staff establishments, and actions taken to address staff shortages and increased pressures.
	The Board particularly noted the number of red flag incidents related to induction of labour, which the CQC had reported as an issue for the service in the section 29a warning notice. The Board was advised that a quality improvement project was underway to support learning and improvement in this area. The percentage of incidents related to red flags would be included in future reports, for increased clarity. CF queried if there was adequate resource in place to manage quality governance processes. MH reflected that this was challenging, as staff also had clinical roles to fulfil, however streamlining of reporting mechanisms was underway with the Trust's Maternity Advisor, and was expected to support with capacity. MH also advised that four new matrons had recently been recruited and would significantly increase capacity to support the quality governance programme.
	DL asked when the Trust could expect to be at full midwifery establishment to enable the Aveta unit to reopen. MH noted that midwifery recruitment tended to fall at the end of summer, at which point there would be greater clarity around timescales for the reopening of the unit; a new model of care was in development which would reduce reliance on midwifery staff.
14	Fit for the Future 2 Business Case
	The business case set out the case for change for the reconfiguration of five specialist hospital services as part of the continued implementation of the Trust's Centres of Excellence clinical strategy; Benign Gynaecology; Diabetes and Endocrinology; Non-Interventional Cardiology; Respiratory; and Stroke.
	SL advised the Board that there had been a great level of clinical engagement in the programme, and that there would be no changes to outpatient clinics. Some ward moves may need to take place as part of the plan; however, assurance was provided that these would be managed well and with full staff involvement.
	The Board approved the following recommendations:
	 To locate the majority of Benign Gynaecology Day Cases at Cheltenham General Hospital To centralise the dedicated Diabetes and Endocrinology inpatient beds at Gloucestershire Royal Hospital and provide a Diabetes and Endocrinology consult service at Cheltenham General Hospital To centralise Non-Interventional Cardiology inpatient beds at Gloucestershire Royal Hospital and provide a Cardiology consult service at Cheltenham General Hospital and provide a Cardiology consult service at Cheltenham General Hospital To centralise Respiratory inpatient beds at Gloucestershire Royal Hospital and provide a Respiratory consult service at Cheltenham General Hospital

	 To establish a Respiratory High Care unit at Gloucestershire Royal Hospital To locate the Hyper Acute Stroke Unit and Acute Stroke Unit at Cheltenham General Hospital
.5	Finance and Resources Committee Report
	MN advised the Board of key discussions held during January and February, noting that financial performance was incredibly concerning and had been for some time, however the Trust was on plan to contribute to a breakeven position as a system. Other key concerns related to the achievement of the capital programme financial sustainability, cyber security plans, and high levels of vacancies within GMS.
	Finance Report
	Other key points were highlighted as follows:
	 The Trust had reported a year-to-date deficit of £8.4m, which was £7m adverse to plan. The material underlying financial deficit was being supported by non-recurrent benefits. A balanced position would be reported in Month 11 due to the positive outcome of the HMRC legal case. The Board was advised that some improvements had been seen in divisional performance, although nothing that made a material difference to the financial position. The system was required to breakeven at year-end, and all organisations with the ICB were forecasting breakeven positions. The financial sustainability programme had a current £3.2m gap, which was an overall positive position however a number of schemes that supported the position were non-recurrent. The Trust was looking to utilise a number of recurrent opportunities for the next financial year. In relation to the capital programme, the Trust had goods delivered, works done or services received to the value of £38.5m, leaving £26.2m to be delivered in the final eight weeks of the year.
	Digital Transformation Report
	The Board set out updates on the four key work areas: Electronic Patient Record; Clinical Systems Optimisation Infrastructure and Cyber; and Business Intelligence. The work plan continued to deliver 57 projects alongside business-as-usual operations. Delivery continued although a high rate of vacancies was impacting on optimal service. The programme of work for 2023-24 was currently being finalised.
	The Board discussed the need to ensure basic IT was in place and working, including wifi. SH noted that the service was aware of key problem areas, and continuous improvement plans were in place. AM reflected that i would be beneficial to review what the team had enabled and celebrate successful implementation of new systems.
	Capital Plan 2023-24
	The Board noted that the plan had been reviewed at Finance and Resources Committee, and had been scrutinise by capital lead colleagues and the Executive team. KJ advised that notional figures for 2024-25 had also been se out, however these figures required further work. KJ confirmed that a level of contingency would be included.
	The Board supported the draft plan.
	Finance Strategy
	The Board received the strategy, and commended its easy to read, approachable format. DE asked that the Trust net zero target and approach be included, and DL reflected that the transformational element of the strateg should be strengthened. MN noted that the BAF risk around financial sustainability should also be taken int account, particularly regarding the significant underlying deficit which needed to be balanced against what the Trust hoped to achieve.
	The Board approved the strategy noting that the transformational approach and net zero targets would h

The Board **approved** the strategy, noting that the transformational approach and net zero targets would be strengthened.

Unconfirmed

16	Audit and Assurance Committee Report
	The Committee had met in January. MN highlighted the Risk Assurance Report which had been rated red in relation to achievement of key performance indicators; the Risk Management Group was undertaking a review into a streamlined approach to KPI reporting, which would be reported back through the Committee. KJ advised that responsiveness to internal audit reviews had improved.
	DL and CF would discuss the best approach to risk assurance reporting at Audit and Assurance Committee. Action
17	Any other business
	None.
18	Governor observations
	AH provided the following feedback:
	• AH asked when the improvements noted in the patient story would be rolled out to other areas, and that the presentation should be shared with paediatric staff.
	 AH commended the Board Assurance Framework, and the corporate governance team for the work that had gone into its revision.
	 AH shared the disappointment with the staff survey results, and noted the potential impact on staff who may already be struggling and unable to wait for the conclusion of the three-year culture change programme.
	Close

	Actions/Decisions					
Item	Action	Owner/	Update			
		Due Date				
Scheme of	The Board ratified the Scheme of Delegation, Standing Financial	Instructions and	Standing			
Delegation, Standing	Orders.					
Financial Instructions						
and Standing Orders						
Fit for the Future 2	The Board approved the following:					
Business Case	 To locate the majority of Benign Gynaecology Day Cases at Ch 	eltenham Genera	l Hospital			
	• To centralise the dedicated Diabetes and Endocrinology inpa	atient beds at Gl	oucestershire			
	Royal Hospital and provide a Diabetes and Endocrinology of	onsult service at	Cheltenham			
	General Hospital					
	• To centralise Non-Interventional Cardiology inpatient beds at Gloucestershire Royal Hospital					
	and provide a Cardiology consult service at Cheltenham General Hospital					
	• To centralise Respiratory inpatient beds at Gloucestershire	Royal Hospital a	nd provide a			
	Respiratory consult service at Cheltenham General Hospital					
	• To establish a Respiratory High Care unit at Gloucestershire Ro	oyal Hospital				
	• To locate the Hyper Acute Stroke Unit and Acute Stroke Unit a	t Cheltenham Ger	neral Hospital			
Finance Strategy	The Board approved the strategy, noting that the transformatio	nal approach and	net zero			
	target would be strengthened within the document.					
Audit and Assurance	DL and CF would discuss the best approach to risk assurance	DL/CF	In progress			
Committee Report	reporting.					

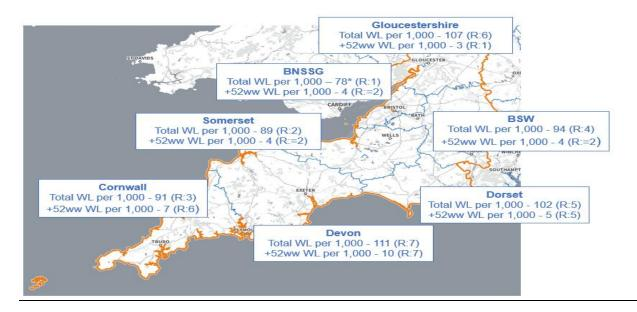
CHIEF EXECUTIVE OFFICER'S REPORT TO THE BOARD OF DIRECTORS MAY 2023

1 Operational Context

1.1 The Trust continues on a broadly positive trajectory in respect of operational performance however the situation in respect of urgent and emergency care (UEC)remains fragile. Inevitably, recent industrial action by junior doctors and nursing in colleagues has introduced a number of operational challenges but our teams and leaders have worked incredibly effectively to maintain safe care.

1.2 We continue to progress make in respect of supporting patients with No Criteria To Reside (NCTR) to be discharged home or to onward care. The number of patients whose discharge is delayed has reduced further with an average of 195 for the month of April, and an average of 183 in the last seven days; this is from a peak of 257 in January. The Operational Planning Trajectory commits the system to achieve 160 by March 2024 although as a system we are aiming to improve upon this. These recent improvements have enabled us to achieve our plan of closing our winter ward at Cheltenham General (Prescott) without a significant impact on flow. This week we will be holding our Clinical Summit where we will work with clinical colleagues to develop a plan for reducing and, ultimately. eliminating the need to board patients on our wards and care for patients in areas not intended for this purpose including day surgery and Emergency Department cohort areas.

1.3 The Trust continues to perform well in respect of elective waiting times and Gloucestershire was the only system in the South West Region to achieve the national standard of no patients waiting more than 78 weeks and are now well placed to achieve the 65-week standard. Of particular note, is was achieved despite the total number patients waiting for planned care being the highest in the SW; this speaks to the diligence and focus of our teams in managing the Patient Tracker List (PTL). In Gloucestershire, there are 107 patients per 1,000 population in a waiting list, compared to 96 per 1,000 waiting in the South West; however, we have just 3 per 100,000 waiting more than 52 weeks, compared to 6 per 1,000 in the Region. The greater number of patients waiting overall does underline the importance of delivering the operational plan requirement of 105% of 2019/20 activity to enable us reduce the total number of patients waiting.



1.4 Teams have worked incredibly hard to minimise the loss of elective activity associated with industrial action. Despite the short notice changes to the period of industrial action by members of the Royal College of Nursing (RCN), teams managed to re-book 90% of the activity that had been stood down meaning only 58 patients (41 outpatients and 17 elective procedures) were impacted by industrial action. Regrettably, the junior doctor strike days had a much more significant impact with 241 elective procedures cancelled and 715 outpatients. However, thanks to the efforts of our administrative teams 89% of these patients have been re-booked.

1.5 The very significant focus on cancer is continuing to bear fruit with significant reductions in the number of patients waiting more than 62 days for their first definitive treatment following a GP referral. As of today, there are 197 patients waiting more than 62-days to commence treatment, from a position of 402 at the start of the calendar year. This does mean that the 62-day performance measure is declining (as expected) as we treat many more of our longest waiting patients who have already breached the standard. Our goal remains to achieve the national standard of 85% of patients being treated within 62 days of GP referral and our operational plan submission proposes that we will achieve the standard by the end of June 2023. Equally positively, every speciality is on track to achieve the two-week wait standard for the first time since before the pandemic – this is a hugely important milestone in supporting delivery of the 62-day target. None of this would be possible without the hard work and dedication of our staff. Finally, we remain one of only two Trusts in the SW Region achieving the 28-day Faster Diagnosis Standard.

2 Key Highlights

2.1 Following the publication of the staff survey in March, work has progressed to establish the Staff Engagement Taskforce. Following a call for Expressions of Interest, over 30 people have been appointed to the Taskforce. An induction was held from 24th – 26th April comprising: team profiling and development; an introduction to project management; input from Library Services about evidence-based practice; an overview of QI approaches and support; and a structured review of staff survey feedback and the responses to the QR code. Members of the Taskforce have self-organised into four groups focussing on policy; management behaviours; reward and recognition (feeling valued); and patient experience. They have continued to meet since the induction to develop project plans and actions and are being supported by a dedicated Project Manager who has met with each group to refine their plans and ensure milestones and deliverables are captured. The Taskforce has requested monthly whole-group sessions to ensure learning, progress and duplication are considered.

2.2Members of the Executive Team and the Chair attended the launch of the One Gloucestershire Reciprocal Mentoring Programme on 25th April. All members of the Executive Team have an allocated partner that they will meet with on at least four occasions over the next six months, with the overall aim of achieving greater insight and understanding of the experiences of staff with protected characteristics.

2.3 Tracie Jolliff, Head of Inclusive System Development for NHSE, is working with the Director for People to consider opportunities and support for progressing our Equality, Diversity and Inclusion agenda. She has made a number of suggestions that we are continuing to explore, including building skill in anti-racist practice alongside a 12 to18 month Board Development Programme.

2.3 Building on our commitment to diversity and inclusion, I was delighted to see that Muslim colleagues hosted two lftar events during the period of Ramadan, with catering providing by our

GMS colleagues, staff from across the Trust were joined by partners from many organisations across Gloucestershire including the fire service. These events attracted attention regionally and nationally and hopefully pave the way for more celebrations that reflect our diverse workforce. Members of the Diversity Network are planning on joining colleagues in the Pride Parade on September 9th and Board members are invited to join the march.

2.4 Last week, the Care Quality Commission visited the Trust to assess progress against the actions arising out of the Section 29a Warning Notice served last year. They visited maternity and surgical services on both sites and met staff from many different services, observed their practice, spoke to patients and their families and reviewed numerous sources of data. Attached is their letter capturing the verbal feedback given on the day pending their final report. We are still in the process of fulfilling their data requests including providing evidence with respect to their observations regarding Executive visibility which has increased significantly since their visit following the introduction of the *Back To The Floor Programme*. This most recent visit was not a core service inspection and as such will not result in a re-assessment of the inadequate safety rating in the two services, however, paves the way for an improved rating when the CQC undertakes the full core service re-assessment which we believe is likely to be in Q3 of this year (October to December).

2.5 Today, we joined midwives from around the world to celebrate International Day of the Midwife. A number of initiatives took place across the Trust and attached is the message of thanks sent to our midwifery colleagues by Matt Holdaway, Chief Nurse and Lisa Stephens, Director of Midwifery.

2.6 Finally, for colleagues working this weekend who would like the opportunity to mark the coronation of King Charles III our restaurants will be providing a themed menu to mark the occasion with TVs available for staff, patients and visitors to watch the ceremony.

Deborah Lee Chief Executive Officer 5th May 2023

International Day of the Midwife 2023

I am a Gloucestershire

Celebrating International Day of the Midwife 2023

Today is International Day of The Midwife when we celebrate our midwives and give heartfelt thanks for everything they do for the people of Gloucestershire.

We join the worldwide midwifery community in marking International Day of the Midwife and appreciating the hard work, dedication and commitment of our midwifery team who provide such fantastic care for women and birthing people, babies and their families here in Gloucestershire.

Working across our units and in our community, whether over months, weeks or hours, our midwifery team develop trusting relationships with people through a life-changing experience, using their professional skills and knowledge to support families on this journey.

While midwives' work often brings great joy to families, it can also be very challenging with a consequent impact on their emotional and physical wellbeing. We not only recognise this but also pledge to find more ways to support them with this in the coming year.

To our midwives, thank you for everything you do in caring for our patients, which empowers them to bring new babies into the world with confidence. The fantastic feedback that we receive every day confirms that our local community hugely appreciates your time, care, professionalism and expertise. Enjoy your special day!



Lisa Stephens Director of Midwifery (Interim)



Matt Holdaway Director of Quality and Chief Nurse



Email

Our reference: INS2-14498088151 Deborah Lee Chief Executive Gloucestershire Hospitals NHS Foundation Trust Address 1 Alexandra House Address 2: Cheltenham General Hospital Town: Cheltenham County Gloucestershire Postcode GL53 7AN Care Quality Commission Citygate Gallowgate Newcastle Upon Tyne NE1 4PA

Telephone: 03000 616161 Fax: 03000 616171

www.cqc.org.uk

Date: 03/05/2023

CQC Reference Number: INS2-14498088151

Dear Ms Lee

Re: CQC inspection of Gloucestershire Hospitals NHS Foundation Trust

Following your feedback meetings with Neil Powell, Sharon Hayward-Wright, Claire Babbage, Corine Koppenol and Ann Goodwin. I thought it would be helpful to give you written feedback as highlighted at the inspection and given to you and your colleagues Matt Holdaway, Suzi Cro and Alan Dyke at the feedback meeting.

This letter does not replace the draft report and evidence log we will send to you, but simply confirms what we fed-back on the 26 and 27 April and provides you with a basis to start considering what action is needed.

We would encourage you to discuss the findings of our inspection at the public session of your next board meeting. If your next board meeting takes place prior to receiving a final or draft inspection report and evidence log, this correspondence should be used to inform discussions with the board. When scheduling a discussion of this letter, or the draft report, please inform your CQC Regional Communications Manager, who is copied in to this letter.

An overview of our feedback

The feedback to you was:

Maternity -

Staff told us they felt staffing levels had improved since the last inspection.

Staff all felt supported by their immediate line managers.

The band 5 nurse role on the maternity ward was described as 'invalualbe' and staff wanted it to stay.

We had positive feedback from patients.

On the birth unit the safety net for the birth pool had been sent to be cleaned and staff were not aware of when it would be returned. Staff told us there was not another one available. The birth pool was being used on the 27 April 2023 as this was mentioned at the 08.30 safety briefing.

On the birth unit anti-emetics of stemetil and cyclizine were being stored in the CD cupboard with controlled drugs.

On the birth unit we also saw in the drugs fridge decanted ampules of oxytocin and syntocinon into other containers ready to be used by staff. This was not how your pharmacy had not delivered the medication to the unit.

Staff on the ward felt as they didn't have an acurity tool for their staffing levels when other areas on the maternity unit were short staff, their staff were moved to cover.

Surgery-

Staff told us that they felt there had been an improvement in staffing since last inspection and we note that vacancies across the Directorate and been reduced.

Staff informed us that they had a positive relationship with their Directorate managers who were visible on the units at Gloucester and Cheltenham sites.

Staff told us that they did not see members of the executive team on the units, across both sites.

Cheltenham Hospital

We visited the Chedworth unit and found that multiple oxygen bottles were stored in the discharge unit which is currently not in service.

On the day of the visit the temperature of the unit was very warm in places and we were told by staff that thermometers had been requested. The room temperature were medications are stored were not recorded.

We were informed that children undergo non-specialist emergency surgery at the hospital and that the standard operating procedure may not meet the standards for non-specialist emergency surgical care of children produced by the Royal College of Surgeons in the provision of specialist paediatric anathestic care.

Staff and patients told us that they liked the design of the Chedworth Unit

Staff told us that they had concerns about oncall staffing arrangements when staff were transferred from Cheltenham to Gloucester sites to cover staff shortage and resource demands of Gloucester Royal Hospital. Staff felt that this could leave the Cheltenham site short of staff.

Gloucester Royal Hospital

Staff told us that they felt they were not fully informed, in a timely way, of changes to the developmental plans and staff moves, and that they relied on Trust wide announcements.

We saw that there had been an improvement in the numbers of patients nursed in areas that were outside of their intended purpose.

We saw that the Surgical Assessment Unit had been extended and that the numbers of patients who required ward based care being nursed in recovery has been reduced.

Staff told us that the auditing of NEWS2 and patients notes has improved.

We found that mixed sex breeches are being recorded.

We found that there has been a reduction of never events across both sites.

We saw patient notes across both sites which showed evidence of risk assessments being undertaken

Staff informed us that they were involved in the governance process.

A draft inspection report will be sent to you once we have completed our due processes and you will have the opportunity to check the factual accuracy of the report. I am also copying this letter to Sue Little at NHS England.

Could I take this opportunity to thank you once again for the arrangements that you made to help organise the inspection, and for the cooperation that we experienced from you and your staff.

If you have any questions about this letter, please contact me through our National Customer Service Centre using the details below:

Telephone: 03000 616161

Write to: CQC Citygate Gallowgate Newcastle upon Tyne NE1 4PA

If you do get in touch, please make sure you quote or have the reference number (above) to hand. It may cause delay if you are not able to give it to us.

Yours sincerely

Odette Coveney Operation Manager

c.c. Chair of Trust

Sue Little

CQC regional communications manager - John Scott.

Board Assurance Framework Summary

Ref	Strategic Risk	Date of Entry	Last Update	Lead	Target Risk Score	Previous Risk Score	Current Risk Score
	are recognised for the excellence of care and treatment we deliver to ndards and pledges		•	y our CQC Outsta			
SR1	Failure to effectively deliver urgent and emergency care services across the Trust and Integrated Care System	Dec 2022	Feb 2023	CNO/MD/COO	3x3=9	N/A	5x5=25
SR2	Failure to implement the quality governance framework	Dec 2022	Feb 2023	CNO/MD	3x4=12	N/A	4x4=16
	have a compassionate, skilful and sustainable workforce, organised retains the very best people	d around the	patient, that	describes us as a	n outstanding e	mployer who atti	acts, develops
SR3	Inability to attract and recruit a compassionate, skilful and sustainable workforce	Mar 2022	April 2023	DOP	3x4=12	3x2=6	5x4=20
SR4	Failure to retain our workforce and create a positive working culture	Dec 2022	April 2023	DOP	3x4=12	N/A	5x4=20
3. Qua	ality improvement is at the heart of everything we do; our staff feel	empowered	and equipped	to do the very be	est for their pati	ents and each ot	her
SR5	Failure to implement effective improvement approaches as a core part of change management	Dec 2022	Feb 2023	MD/CNO	2x3=6	N/A	4x4=16
	put patients, families and carers first to ensure that care is delive tners	ered and expo	erienced in a	n integrated way	in partnership	with our health a	and social care
SR6	Individual and organisational priorities and resources are not aligned to deliver integrated care	Dec 2022	Jan 2023	COO/DST	2x3=6	4x3=12	5x3=15
5. Pat	ients, the public and staff tell us that they feel involved in the plann	ing, design a	nd evaluation	of our services			
SR7	Failure to engage and ensure participation with public, patients and communities	Dec 2022	April 2023	DST	1x3=3	3x3=9	3x3=9
SR8	Failure to ensure opportunities and capacity for staff to engage and participate	Jan 2023	April 2023	DOP	2x3=6	3x3=9	4x3=12
7. We	e are a Trust in financial balance, with a sustainable financial footing	evidenced b	y our NHSI O	utstanding rating	for Use of Resou	urces	
SR9	Failure to deliver recurrent financial sustainability	July 2019	April 2023	DOF	4x3=12	4x4=16	5x4=20
	have developed our estate and work with our health and social care t minimise our environmental impact	e partners, to	ensure servio	ces are accessible	and delivered fr	om the best poss	ible facilities
SR10	Inability to access level of capital required to ensure a safe and sustainable estate and infrastructure that is fit for purpose and provides an environment that colleagues are proud to work in.	July 2019	April 2023	DST	4x3=12	4x4=16	4x4=16
SR11	Failure to meet statutory and regulatory standards and targets enroute to becoming a net-zero carbon organisation by 2040	Dec 2022	April 2023	DST	3x3=9	3x3=9	3x3=9
	use our electronic patient record system and other technology to d tem to ensure joined-up care	rive safe, reli	able and resp	onsive care, and I	ink to our partn	ers in the health	and social care

Board Assurance Framework Summary

SR12	Failure to detect and control risks to cyber security	Dec 2022	Jan 2023	CDIO	3x3=9	N/A	4x3=12
SR13	Inability to maximise digital systems functionality	Dec 2022	Jan 2023	CDIO	2x3=6	N/A	3x4=12
10. We	10. We are research active, providing innovative and ground-breaking treatments; staff from all disciplines contribute to tomorrow's evidence base, enabling us to be						
one	one of the best University Hospitals in the UK						
SR14	Failure to invest in research active departments that deliver high	Feb 2023	April 2023	MD	2x3=6	N/A	3x4=12
	quality care						

Archived Risks (score of 4 and below)

We have established centres of excellence that provide urgent, planned and specialist care to the highest standards, and ensure as many Gloucestershire residents as			
possible	e receive care within county		
SR	Risk that the phased approach to implementation of our Centre of Excellence model is extended beyond reasonable timescales due to a range of dependencies		

e.g., estate, capital, workforce, technology delaying the realisation of patient benefits.

BOARD ASSURANCE FRAMEWORK RISK SUMMARY SR1: Urgent and emergency care

REF	STRATEGIC RI	SK	GOAL/ENABLER	CAU	SES		CONSEQUENCES	LEAD COMMITTEE	LEAD	LINKED RISKS
SR1	Failure to effectiv deliver urgent an emergency care services across th Trust and Integra Care System	d ie	We are recognised for the excellence of care and treatment we deliver to our patients, evidenced by our CQC Outstanding rating and delivery of all NHS Constitution standards and pledges	Reduced flow out with high levels of Optimised of Disc who are unable to community pathw Not enough disch hospital, including (Simple discharge Increase acuity of admitted which m length of stay is en therefore daily dis and the opportun people away from reduced.	f Medically harge patients b access vay arges from the g pathway zero s) patients being heans that xtended, and scharges lower ity to divert	staff Poter serio Poter Poor Incre Long Deter and a Highe	me and considerable pressure upon and impact on well being ntial for increased moderate and us clinical incidents ntial for delay related harm patient experience ased number of 12hour breaches er waiting times in our ED. rioration in ambulance handover times imbulance community response times. r levels of patients being cared for in prary settings.	Quality and Performance Committee	CNO/MD/ COO	SR2 SR3 SR4 SR5 SR8 SR9
CU	RRENT RISK SCORE		RATIONALE		TARGET R SCORE	RATIONAL F			RISK F	IISTORY
	5x5=25	Cong Impa and Failu	requires improvement rating (I gestion within the ED departme act on staff experience, attrac retention re to deliver ED performance st em Opel Level 4	nt tion, recruitment	Dec 2024 3x3=9	L	Patients are managed within the d access times at each stage of their jou absolute minimum. Ambulances are offloaded within 15 m patients triaged within 30 minutes an ED is no greater than 12 hours	urney kept to an inutes of arrival,		: 2022 loped BAF risk
CONT	ROLS/MITIGATI	-			GAPS IN	CONT				
sys Ne Us pre Ad col	 Range of work programmes to support with managing demand internally and with system partners – including Discharge programme, Winter ward, winter plan, Newton work programme Use of additional temporary settings on wards to provide additional capacity for pre-empting and Boarding Weekly GOLD meeting at System level to review demand and agree actions 				to plan	-	act of Industrial Action being noted and nce for all possible actions	mitigations develo	oped as annou	inced, unable

BOARD ASSURANCE FRAMEWORK RISK SUMMARY SR1: Urgent and emergency care

 ED Metrics on Quality and Performance Report and Performance Committee Quality and Performance Committee Report to 		y Board and Quality		
ACTIONS PLANNED Action	Lead	Due date	Update	
Work underway to implement recommendations from Newton review	ICB	Ongoing	Currently agreeing terms of reference, programme led by	ICB and working in conjunction with Trust
Trust wide Discharge QI programme	Andrew Seaton	July 2023	Programme underway and meeting with MDT	
UEC Improvement Board overseeing performance	CEO	Ongoing	Regular meetings every fortnight	
POSITIVE ASSURANCES		NEGATIVE ASSURANC	ES	PLANNED ASSURANCE
 Emergency Care Report: Friends and Family Test increased to 80% the hig seen for 2 years Handover delays reduced from 194 delays over 4 2 Jan to 8 delays w/c 23 Jan Quality and Performance Report Feb 2023: Reduction in ED attendances from 19,175 Jan 20, 10,946 Jan 2023 	hours w/c	 Safety Checklist of NEWS2 score NEWS2 comp NEWS2 comp Refreshments Quality and Performar ED% of time to init ED% total time in of ED number of pati 0) QDG Exception Report congestion 		 Planned Pilot system wide CQC Inspection of UEC Dec 2021 (report published March 2022) Internal audit reviews 2022-2025

BOARD ASSURANCE FRAMEWORK RISK SUMMARY SR2: Quality governance framework

REF	STR	ATEGIC RISK	GOAL/ENABLER	CAU	SES		CONSEQUENCES	LEAD COMMITTEE	LEAD	LINKED RISKS
SR2	embed	o successfully the quality nce framework	We are recognised for the excellence of care and treatment we deliver to our patients, evidenced by our CQC Outstanding rating and delivery of all NHS Constitution standards and pledges	A range of quality governance issues have been highlighted by internal indicators such as incidents and complaints, and by external reviewers including CQC.		sei	gative impact on quality of Quality and CNO vices, patient outcomes, Performance ulatory status and reputation. Committee		CNO	SR1 SR3 SR4 SR5 SR8 SR9
	RENT SCORE		RATIONALE		TARGET RIS	К	RATIONAL	E	RIS	K HISTORY
			uality governance framework is in c		2022/23 Q3	;	Implementation and embedding governance framework.	g of the quality		
4x4	l=16	 3 services (subcontracted service, maternity and surgery) have CQC Section 29A warning notices related to governance CCQ inadequate ratings for maternity and surgery Well led requires improvement score for Trust and a MUST DO action to improve governance 			3x4=12		governance framework.		Newly de	veloped BAF risk
CONT	ROLS/M	ITIGATIONS			GAPS IN CO	ΝΤΙ	ROL			
 Tru Qu Qu exi sig Ke De Uri Mo Re Ins thr Qu Ris Qu 	 Quality and Performance Committee Report to Board Trust Risk Register Report to Board Quality and Performance Report (QPR) to Board Quality and Performance Committee oversees progress of risks, safety, experience, access/performance and outcome improvement plans in areas where significant issues/concern highlighted Key Issues and Assurance Report (KIAR) Delivery Group Exception Reporting (Maternity, Quality, Planned Care and Cancer) Urgent and Emergency Care Board Monitoring of performance, access and quality metrics via Quality & Performance Report Inspection and review by external bodies (including CQC inspections) reported through the Regulatory Report Quality Strategy (insight, involve, improve) Risk Management processes 			Staff	Surv	-Led Report ey Results overnance processes				

BOARD ASSURANCE FRAMEWORK RISK SUMMARY SR2: Quality governance framework

 Implementation of Operational and Winter Plans Annual Reports for key programmes (complaints, FTSU, equality, safeguarding, infection prevention and control) 						
ACTIONS PLANNED						
Action	Lead	Due date	Update			
Review of the Quality Governance framework (Quality Plan to deliver assurance and improvement)	CNO	Q1 2023/24 In progress and reviewed by Feb QDG				
Work in progress for the closure of the CQC S29A	in progress for the closure of the CQC S29A CNO Overdue Q3			Continue regular oversight meetings with CQC and ICS/LMNS.		
warning notices		2022/23	Regular oversight of risks and action plans.			
Work to improve the ratings of the core services rated as inadequate to improve governance	CNO	Q2 2023/24	MDG and QDG have oversight of the CQC improvement p improvement action plans	lan for the S29a, Must do and Should do		
Formal governance review, focusing on quality ward to	CNO/DOF/	Dec 2023	Proposal agreed and start of review early March			
Board processes	Trust Sec					
POSITIVE ASSURANCES NEGATIVE ASS		SURANCES	PLANNED ASSURANCE			
Learning from Deaths Report		Cancer per	Cancer performance (haematology, urology and lower GI) Reporting to Q&P as per schedu Internal audit reviews 2022-202 			

BOARD ASSURANCE FRAMEWORK RISK SUMMARY SR3: Workforce - Recruitment and Attraction

REF	STRATEGIC RISK	GOAL/ENABLER	CAUSES	CONSEQUENCES	LEAD COMMITTE	EE LEAD	LINKED RISKS	
SR3	Inability to	We have a compassionate, skilful and sustainable	Increased demand.	Reduced capacity to deliver key				
	attract a skilful,	workforce, organised around the patient which	Reduced pipeline	strategies, operational plan and high-	People and	Director for	SR1	
	compassionate	describes us as an outstanding employer who	locally and nationally	quality services.	Organisational		SR4	
	workforce that is	attracts the very best people.	to fill workforce gaps.	Increased staff pressure.	Development	OD	SR5	
	representative of		Reduced training	Increased reliance on temporary	Committee		SR9	
	the communities		commissions.	staffing.				
	we serve.		Hard to fill specialty	Reduced ability to recruit the best				
			posts across multiple	people due to deterioration in				
			professions on a	reputation.				
			national scale.					
CU	RRENT RISK SCORE		TARGET RISK SCORE	RATIONALE		RISK I	HISTORY	
		The pandemic has had a significant impact on						
		the NHS to recruit to its expanding workforce.	March 2024			Risk score	October	
		On a platform of increased operational pressures, rapid demand, a competitive		A number of workforce plans focused on recruitment, retention and improved culture would have positive impact on the Trust's ability to attract		escalated to 20	2022	
	5x4=20	market place, reduced pipelines, challenged training places and funding, the risk to the		and retain a skilful, compassionate wo				
	574-20	Trust is significant for filling its workforce gaps		and retain a skind, compassionate wo				
		and developing its services. Staff shortages				New risk created	January	
		and deteriorating staff experience will impact	3x4=12		1	or staff retention	2023	
		further on the Trust's ability to attract and				- see SR3		
		recruit to the organisation.						
CON	TROLS/MITIGATI			GAPS IN CONTROL				
-	nternational recruitm			 Delays in time to hire 				
	K RN graduate cohor	•••		 No formalised marketing and attra 	action strategy / p	lan		
	-	hips, TNA Cohorts and student placement capacity		 Inability to match recruitment needs (due to national and local shortages) 				
	duction pilot of coho			 High dependency on temporary st 			0,	
		her alternative speciality roles		 Poor establishment controls 	0			
	ccreditation of Prece							
• F	ormalised workforce	Operational Plan submission 2022/2023 to NHSE, inte						
0	ngoing focus for 23/2	24						
• T	echnology Enhanced	Learning and Simulation Based Education						
• N	ETS Group created to	promote survey, to review and action results.						
■ A	HP HCSW Associate E	ducator Post created with funding bid from NHSE for						
n	onths PT							

BOARD ASSURANCE FRAMEWORK RISK SUMMARY SR3: Workforce - Recruitment and Attraction

ACTIONS PLANNED							
Action	Lead	Due date	Update				
Transactional recruitment review commenced in June 2022 as part of a formal transformation change programme	DDfPOD	Ongoing	Reporting into the Workforce Sustainability Programme Board, the focussed review continues with clear benefit realisation being evidenced with time to hire and improved customer survey / experience outcomes.				
Development of a marketing and strategy / plan	DDfPOD	Delayed	This is a key work-stream within the Workforce Sustainability Programme and is to include the procurement of an external marketing company to support the design and implementation of innovative and creative attraction solutions, and a unique recruitment brand for the Trust. Together with the appointment to a new role (fully funded within existing financial envelope) of a Marketing & Attraction Lead.				
			The invest to save case presented to DOAG in March 2023 was not fully supported by all Divisions and therefore a further review is required in order to achieve the funding stream required.				
			Increased overseas nurse recruitment has been agreed supported by NHSE funding. The outcome of a further bid has been confirmed as successful allowing the Trust to secure a further cohort of 80 overseas nurses.				
Interventions and activities to deliver the workforce plan across the Trust	DDfPOD	Ongoing	A successful Trust Open Day was held in March 2023 which saw 150 attendees and 15 job offers made on the day.				
			Fresh focus and attraction drive for UK based nurse graduates is required in 23/24. Further ICS collaborative recruitment events are being planned for 23/24.				
Temporary staffing controls and compliance	DDfPOD	Ongoing	This key workstream continues under the Workforce Sustainability Programme. Focus over the last 2 months has been on recruiting to the Bank Team following successful investment to the service, ongoing efforts in improving grip and control with medical agency use, developing SoPs for temporary staffing bookings and controls, and supporting the Trust wide response to ongoing Industrial Action.				
Focussed planning of a Preceptorship Academy and commencement of a master accredited module	ADED	Launched	The first cohort of Preceptees have commenced on the Level 7 accredited Preceptorship Module. This is an attraction to newly qualified clinicians to the Trust. The Preceptorship Academy has launched, with branding and a SharePoint for Preceptees to access.				
NETS (National Education and Training Survey) Group created	ADED	Ongoing progress	NETS Group (consisting of key stakeholders, leads from placement areas and influential roles) met at the end of March 2023 to discuss the results of the NETS Survey. 2/3 themes have been requested by service leads from their areas/learners, actions and timelines. HEE NETS meeting postponed to allow for senior nursing/AHP/Midwifery representation to be available. Actions being collated for mid-April ready for the HEE meeting.				

BOARD ASSURANCE FRAMEWORK RISK SUMMARY SR3: Workforce - Recruitment and Attraction

AHP HCSW Associate Educator Post created using BID funding from NHSE	ADED	Delayed	Funding from NHSE for a fixed term AHP specific HCSW Associate Educator role, specifically aimed at the attraction to AHP HCSW posts for the Trust, working in collaboration with recruitment and the One Gloucestershire System. Focus will be on AHP HCSW development areas to support attraction and retention. This post will work alongside the HCSW Associate Educator focusing on nursing HCAs. Post went to AHP leads for comment, out to recruitment, but no suitable appointment. Review of objecti- being undertaken with Simon Lovett, new Head of AHPs.			
POSITIVE ASSURANCES		NEGATIVE ASSURAN	ICES	PLANNED ASSURANCE		
 Ability to offer flexible working arrangements Flexibility with the targeted use of Bank incentives and Trust-wide reward Extended funding into 23/24 on a number of initiatives Improving vacancy and turnover performance seen in January 2023 data 		competitive as some	e gaps les with AfC pay-scales not as	 Financial Sustainability Programme Board Internal audit reviews 2022-25: Workforce Planning Cross health economy reviews Equalities, Diversity and Inclusion Recruitment and Selection 		

Key:

RAG Rating	RAG Definition
Blue	Completed
Green	On track to be delivered within planned timeframes
Amber	Delays to delivery within planned timeframes
Red	Risk to achievement

BOARD ASSURANCE FRAMEWORK RISK SUMMARY SR4: Workforce - Culture, Experience and Retention

April 2023

from HEE has been assigned to a new budget to fund this programme.

REF	STRATEGIC RISK	GOAL/ENAB	LER	CAUSES	CONSEQUENCES	LEAD COMMITTEE	LEAD	LINKED I	RISKS
SR4	Inability to attract and retain a skilful, compassionate workforce that is representative of the communities we serve.	To transform the Trust work and receive care fair and compassionate allows everyone to thr	by building a e culture that	Staffing issues across multiple professions on national scale. Lack of resilience in staff teams. Increased pressure leading to high sickness and turnover levels.	Reduced capacity to deliver key strategies, operational plan and high-quality services. Increased staff pressure. Increased reliance on temporary staffing. Reduced ability to recruit the best people due to deterioration in reputation.	People and Organisational Development Committee	Director for People & OD	See Ri upda April 2	ate
CURRENT RISK SCORE	RA	TIONALE		TARGET RISK SCORE	RATIONALI	E	RISK F	IISTORY	
5x4=20 'Push' factors can hamper the psychological contract with the Trust which can reduce people's commitment to their job, their team and the organisation. Poor staff experience, low morale, feeling less valued and listened to, unable to speak up and develop trusting relationships with colleagues, all contribute to the Trust's inability to retain its skilled workforce.			3x4 = 12	A number of workforce plans for improved culture and staff enga positive impact on the Trust's a skilful, compassionate workforc			Jan 2023		
CONTROLS	/MITIGATIONS				GAPS IN CONTROL				
 Staff Experience Improvement Programme: Leadership and Team Working Discrimination Raising Concerns and Speaking Up Taskforce Colleague Communications and Engagement Restorative Just principles and practice, 4 steps approach and people police Divisional colleague engagement plans Proactive Health and Wellbeing interventions Addressing HCSW remuneration T&Cs 				es and processes	 Increased staff sickness abs illness Pace of operational perform Deteriorating staff experien productivity and ultimately Lack of time for staff to cor 	mance recovery leadin nce leading to increas poor patient experie	ng to staff burne ed absence, tur nce	out	
ACTIONS P	LANNED				-				
Action		L	ead	Due date	Update				
Develop Spec	nd leadership development dification for external OD support nd Teamwork development prog		lead of L&OD	September 2023 - ongoing	Tender document finalised and supplier expected 1 st Septembe per annum, over a 3-year perior together in an action learning so	r 2023. The programm d, in the form of man	ne aims to work ager developme	c with 50 te ent to come	eams ie

BOARD ASSURANCE FRAMEWORK RISK SUMMARY SR4: Workforce - Culture, Experience and Retention

Teamwork and leadership development Develop organisation map to support Divisions in determining priority teams to work through the Leadership and Teamwork development programme	Head of L&OD	ТВС	The Culture and Staff Experience Project Coordinator commences in post on 17 th April 2023 and will take responsibility for delivering this, working with the ESR teams and Divisions.
Discrimination Develop full plan for the new workstream as identified by the 2022 Staff Survey results, including aim, deliverables, benefits and milestones in relation to Anti-racism campaign and "looking after our international nurses"	Head of L&OD	To commence April 2023	 Full scoping of the workstream to take place week commencing 17th April with Head of L&OD, and Head of Heath Inequalities and Healthy Hospitals. Metrics have been identified in order to monitor progress of the workstream. Current data will act as the baseline, which will initially focus on People Promise Element 1: We are compassionate and inclusive as well as Race related Violence and Aggression incidents data held by the Trust Risk department.
Raising Concerns and Speaking Up Develop full plan for the new workstream as identified by the 2022 Staff Survey results, including aim, deliverables, benefits and milestones	Lead FTSU Guardian	ТВС	Full scoping of this workstream will commence when the new lead Freedom to Speak Up Guardian starts in post.
Taskforce Establish a taskforce to respond to the question posed to staff <i>"what is the one thing you would like to change"</i>	Staff Experience Programme Manager	To commence April 2023	 35 Expressions of Interest have been received for the Taskforce. It has been agreed that everyone who took time to express an interest will be included onto the taskforce. An induction programme is currently in development for week of the 24th April 2023, with the aim to commence design and delivery of projects and interventions suggested by staff from May -December 2023.
 Restorative Just, 4 Steps Approach and People Policies and Processes Schedule of policy reviews for Trust people policies Supporting procedures that utilise the four-step model and tools within people processes and investigations Established resources, advice and guidance to support line management practice 	ADofW&R	TBC	Full scoping of workstream will commence when the new Associate Director of Workforce & Resourcing commences in post in June 2023.
 Colleague communications and Engagement Review and audit all internal communication channels completed Review and engage services on Staff Survey results Ongoing promotion of NQPS in Q4, 1, 2 	DofComms	January - May 2023	Comms and Engagement plan staff survey results put into action. Webinars held 8 th March sharing staff survey results with colleagues from across the Trust. Engagement events continued for a further 4-weeks thereafter. Recording of webinars shared Trust wide. NQPS took place in January 2023. Results were analysed alongside staff survey results. Further NQPS to launch in April 2023

BOARD ASSURANCE FRAMEWORK RISK SUMMARY SR4: Workforce - Culture, Experience and Retention

Establish a Trust wide Retention Group focussing on 2-3 core initiatives at a time, informed by expert exit data analysis	P&OD ADs	ТВС	Delayed due to reduced capacity across the P&OD portfolio and ongoing operational pressures. To commence formally with the two new P&OD Associa Director appointments		
Financial Wellbeing Support	Head of L&OD	April 2023	Half-price food and free tea/co offer extended for all staff for 2	ffee (when bringing own mug) from GHT food outlets 2023-24.	
		September 2023	Set up of Hardship fund being in launch in autumn 2023.	nvestigated in partnership with Hospitals charity, for	
Mental Health Wellbeing Support	Staff Psychology Lead	Ongoing	approved. This allows for an as	m posts within the Staff Psychology team has been soured longer-term planning of the Services offering her health and wellbeing interventions for staff.	
National Programme for B2-B3 HCSW Job profiles and pay drift. To include addressing GHT's legacy of varying pay and sick pay T&Cs for this staff group	DDfPOD	Commencing April 2023	Programme and Project Management support now identified with first scoping meeting in April 2023. The programme group will work in close partnership with ICS colleagues for a collaborative System approach, together with Staff Side colleagues.		
Becoming a Real Living Wage Employer (ICS collaboration)	DDfPOD	Timescales not yet set	Early discussions being held with One Gloucestershire ICS partners. National living wage uplift has been applied with effect from 1 April 2023		
Cultural Awareness Pilot site for National Programme	ADED	Ongoing	EOI was submitted to be a pilot Trust for a new Cultural Awareness training package. As a Trust we have been chosen to provide a locally delivered days workshop for leaders from an IEN background and for line managers of IENS. Th will feed into a Nationally delivered programme.		
POSITIVE ASSURANCES		NEGATIVE ASSURANC	ČES	PLANNED ASSURANCE	
 Ability to offer flexible working arrangements Diversity Network with three sub-groups (ethnic minority; LGE disability). Compassionate Behaviours Framework Technology Enhanced Learning and Simulation Based Education Divisional colleague engagement plans Proactive Health and Wellbeing interventions covering physica financial wellbeing 	 Below average staff survey results Diversity gaps in senior positions Gender pay gap Cost of living increases Exit interview trends Inconsistent Pay T&Cs for HCSWs Culture and Staff Experies Programme Internal audit reviews 20 Cultural Maturity Equalities, Diversity 		 Internal audit reviews 2022-25: Cultural Maturity Cross health economy reviews Equalities, Diversity and Inclusion Health and Wellbeing 		

Key:

RAG Rating	RAG Definition
Blue	Completed
Green	On track to be delivered within planned timeframes
Amber	Delays to delivery within planned timeframes
Red	Risk to achievement

BOARD ASSURANCE FRAMEWORK RISK SUMMARY SR5: Quality improvement methodologies

REF	STRATEGIC RISK	GOAL/ENABLER		CAUSES		CONSEQUENCES	LEAD COMMITTEE	LEAD	LINKED RISKS			
SR5	Failure to	Quality	• No ag	reed approaches f	for • Jump to solution	s without engaging staff in process	Quality and	CNO	SR1			
	implement	improvement is at	continua	l and compl	lex • Limited coordina	tion of improvement at all levels	Performance		SR2			
	effective	the heart of	improve	ment (The GHNHST Wa	ay) • No drive for im	provement and limited checks on	Committee		SR8			
	improvement	everything we do;		improvement capac		gement.						
	approaches as	our staff feel		the Governance syste	, ,	ities and adhoc activity without						
	a core part of	empowered and		formal planning a	nd resource with po	or outcomes						
	change	equipped to do the	prioritisa		for • Inconsistent ch	ecks and balances to support						
	management	very best for their		mprovement		proaches in change management						
		patients and each		Ward to Board qual	ity							
		other		nce arrangements								
CURRE	ENT RISK SCORE		RATIONALE		TARGET RISK SCORE	RATIONALE		RISK	HISTORY			
		Staff and CQC feedba		ny initiatives	Dec 2023	Implementation of Quality Governa	ince					
		Staff engagement sco				arrangements						
	4x4=16	Need to build a syster all levels	matic improv	ement function at	2x3=6	Implementation of PSIRF Implementation of a prioritisation p	record for	Newly developed BAF risk				
		Lack of capacity to su	nnort imnro	vomont		improvement activity from Ward to						
CONTR	OLS/MITIGATION		pport impro	vement	GAPS IN CONTRO	GAPS IN CONTROL						
• 00	ality and Perform	ance Committee Repor	t to Board		Ouality govern	Quality governance arrangements						
	-	rmation Board Report 1				CQC Well-Led Report						
	•.	n that requires a priori		ch								
		in that requires a phone										
Action			Lead	Due date	Update							
	of the Quality Go	vernance framework	CN	Q1 2023/24		In progress and reviewed by Feb QDG						
	Plan to deliver as		0.1	α======,= :	p. 68. 666 a.r.a.							
•	improvement)											
•	Introduction of PSIRF			Q3 2023/24								
	Establish A3 thinking approach to establish a			Q3 2023/24								
recognised planning and monitoring approach for		or D\SL	· •									
improv	ement	U										
POSITI	/E ASSURANCES		NEGATIVE	ASSURANCES			PLANNED A	SSURANCE				
• Feed	back from staff or	safety huddles	CQC W	/ell-Led Report			Internal a	udit reviews 20)22-25			

BOARD ASSURANCE FRAMEWORK RISK SUMMARY SR6: Individual and organisational priorities not aligned

REF.	STRATEGIC RISK		GOAL/ENABL	ER	CAUS	SES	CONSEQUENCES LEAD COMMIT		LEAD	LINKED RISKS
SR6	Individual and organisational priorities and resources are not aligned to deliver effective integrated care		carers first to ensure that care is delivered and experienced in an integrated way in partnership with our health and social care partners		organisations have their own strategy and priorities		 Lack of integration and system working Wrong priorities and lack of single strategy for Gloucestershire restriction of the movement of resources (including financial and workforce) leading to an impact upon the scope of integration 	Quality and Performance	COO/DST	SR1 SR7
CURRI	ENT RISK SCORE		RATIONALE	TAR	GET RISK SC	ORE	RATIONALE		RISI	KHISTORY
			pment of an Integrated	Aug 2022	Jan 2023	Jan 2024	Developed and embedded system wor	rking	Q2 2021/2	22
	5x3=15	Glouce	stershire system	3x3=9	3x3=9	2x3=6			Q4 2021/2	2
CONT	ROLS/MITIGATI	ONS				GAPS IN	CONTROL		<u> </u>	
 priority areas System wide development of Operational Plan System GOLD meetings weekly Quality and Performance Committee oversees progress of improvement plans in areas of significant concern. Delivery Group exception reporting (Maternity, Quality, Planned Care and Cancer) Urgent and Emergency Care Board Monitoring of key performance metrics via Quality and Performance Report (QPR) Quality Strategy in place Risk Management processes Executive Review processes Trust investment plans Key issues and assurance reporting (KIAR) ICB attendance at Q&P Committee Triumvirates in place for the Operational/Clinical Divisions Close working relationships between Operational Divisions and Finance/HR proven in delivery of some priorities 							ed).			
	NS PLANNED									
Action					Due date	Update				

BOARD ASSURANCE FRAMEWORK RISK SUMMARY SR6: Individual and organisational priorities not aligned

Refresh of Trust Strategy to align with priorities of ICS	DST	Ongoing		
Meeting of the ICB Board	CEO	Ongoing		
Continuation of Operational Plan delivery monitoring at system level	CO0	March 2023	Meeting confirmed and in diaries twice pe	er month. Reporting being finalised
POSITIVE ASSURANCES		NEGATIV	/E ASSURANCES	PLANNED ASSURANCE
 Elective Recovery Board in place Regular 'systemwide' planning meetings in place KPI (Cancer performance, diagnostics etc) monitoring meetings a established GIRFT Report – Urology services have made significant improvem Quality and Performance Report A high performer on elective recovery - continued to make significant progress on the number of patients on the wait A winter ward plan was in development, with 24-34 additi beds for this winter. Cancer performance. Plans in place to improve the two-week-wait pathway, Marginal gains against the 62-day standard. 	ents ing list.	 CQC Mat CQC S29 Surgery QPR metri Many acce 	onal Plan 2022/23 not fully compliant ternity Service report (inadequate rating) A Warning notice for maternity and cs ess, performance and quality metrics "red" and not meeting their performance	 Operational Plan 2022/23 to be monitored delivery on formal basis from June 2022. CQC Well Led Inspection (report due October 2022) 'Flow' focussed strategy and delivery group planned Internal audit reviews 2022-25: Outpatient Clinic Management Discharge Processes Cultural Maturity Clinical Programme Group Patient Safety: Learning from Complaints/Incidents Patient Deterioration Equalities, Diversity and Inclusion Infection Prevention and Control

BOARD ASSURANCE FRAMEWORK RISK SUMMARY SR7: Community engagement and participation

REF.	STRATEG	STRATEGIC RISK GOA		L/ENABLER		CAUSES			CONSEQUENCES	LEAD COMMITTEE	LEAD	LINKED RISKS
SR7	participation with	Failure to engage and ensure participation with public, patients and communitiesPatients, the public communities tell involved in the p and evaluation o		ll us that they feel planning, design		Insufficient engagem involvement approac methodologies or tin		ı <i>,</i>	Communities and external stakeholders feel uninformed	Quality and Performance / People and OD	DoST	SR1 SR6
CURR	ENT RISK SCORE	RATIC	DNALE	TA	RGET RI	SK SCORE			RATIONAL		RIS	K HISTORY
External engagement has improved but requires a more			Apri	2023	Jan 2	2024	publ	mpact mapping and metrics that show increase in public and community involvement.			3 3x3=9 22 3x3=9	
	3x3=9	systematic appr joined up worki organisations	-	Зх	2=6	1x	3	10%	10% increase in membership, that reflects the		Aug 202 Nov 202	
CONT	ROLS/MITIGATIO	-				GAPS	IN CON			•		
 Board approved Engagement and Involvement Strategy Annual Review of Engagement and Involvement published Quarterly Strategy and Engagement Governors Group Annual Members' Meeting Engagement Tracker – mapping activity/impact – 8700 contacts over 58 community events / projects Quarterly patient experience report to Quality and Performance Committee One Gloucestershire approach to public involvement – codesign of 'Working with People & Communities' Strategy Community Outreach Worker in post (funded by NHS Charities Together) to support seldom heard groups and identify gaps in engagement. Successful completion of Fit for the Future programme Programme to develop a 1000 strong ICS 'Citizens Panel' to support local 						 Resc Enga publ Revi 	ource gap agement T lic/patient	for enga Toolkit – t involve	ent of impact of public and aging, involving and growi joint with ICS partners – ement. England approach in asse	ng Trust Membership. to improve the quality a	and consiste	
	ONS PLANNED			Lood	Duada							
ActionLeadDue dateFirst NHS Community Iftar (13 April) which was a collaborative project involving all three NHS organisationsDEI&CApril 2023				023 Iftar su	Update Iftar successfully delivered with over 180 people in attendance. Followed up with a Community Iftar at Friendship Café on 17 April.							
Development of an engagement tracker – in part for NHS CT DEI&C April 20. and also for publication				Tracker complete. Plan to publish as part of Annual Review in May/June 2023								
the qua	ngagement Toolkit (ality and consistency	of public/patien	t involvement	DEI&C	July 202	Trust S	ICS Project Group to develop new toolkit, being led by Trust. Using best practice and mapping to the Trust Strategy and ICB '10 Steps to better engagement'.					
Annual	Members Meeting	– community foci	used event	DEI&C/ Corp Gov	Oct 202	23 Plan to celebra		ge face-	to-face event for AMM w	ith community partners	and aligned	d to the NHS75

BOARD ASSURANCE FRAMEWORK RISK SUMMARY SR7: Community engagement and participation

Membership Strategy 2023-2025	Corp Gov	April 2023	il 2023 Development of refreshed Membership Strategy – engagement workshop with Governors to help influence plan and approach.						
POSITIVE ASSURANCES		NEGATIVE	ASSURANCES	PLANNED ASSURANCE					
 Codesign of One Gloucestershire 'Working with People & Communities' Strategy Positive feedback from the Consultation Institute on Fit for Future engagement and consultation programme Progress demonstrated in publication of Engagement & Involvement Annual Review 2021/22 & 2022/23 Level of engagement and involvement from Governors Inclusion of patient and staff stories at Trust Board includ annual learning report One Gloucestershire involvement group established – ensijoined up priorities and work. FFTF programme completed 	or the ing bi-	limited divOpportun and growFriends ar particular	hbership has reduced to below 2,000 with versity ity to actively elect more divers Governors membership id Family Test Scores have dipped, in ED and PALS calls have tripled in last 18 om around 200+ per month to over 600.	 Internal audit reviews 2022-25: Patient Safety: Learning from Complaints/Incidents Equalities, Diversity and Inclusion ICS Citizens Panel 					

BOARD ASSURANCE FRAMEWORK RISK SUMMARY SR8: Staff engagement and participation

REF.	STRATEGIC RISK		GOAL/	AL/ENABLER			CAUSES		CONSEQUENCES	LEAD COMMITTEE	LEAD	LINKED RISKS
SR8	SR8Failure to ensure opportunities and capacity for staff to engage and participatein the plann improvemen proud to work		in the planning, improvements o	II us that they feel involved lanning, design and ements of services. Staff are o work at the Trust and in lity of care.		Insufficient engagement and involvement approach, methodologies or timing.		Colleagues reflect tha they would not recommend Trust as a place to work or receive care.	Performance /	DoST	SR1 SR5 SR6 SR7	
CURRE	INT RISK SCORE	RATIC	NALE	T/	ARGET R	ISK SCOR	RE		RATIONA	LE	RIS	K HISTORY
		Internal engage involvement an requires more v	d approaches	June 2023		j	an 2024	build	Leadership and Team Development programme Feb builds capacity and opportunity for staff Marcl			22 3x3=9
	4x3=12	Survey scores sl	now significant	3>	(3=9		2x3=6	• Impr	gement ovements within key SI	•	Aug 202:	L 3x2=6
		deterioration in scores	net promoter					Scor	es, including Net Promo	ter.	Nov 202	1 3x2=6
CONT	ROLS/MITIGATIO	ONS				GA	APS IN CO	NTROL				
 Staff Experience Improvement Programme Board established Board approved Engagement and Involvement Strategy – with key milestones for staff engagement Monthly Team Brief to cascade key messages NHS Staff Survey and NHS Quarterly Pulse Survey Colleague Experience and Internal Communications Manager recruited. Engagement and Involvement programme in place with local communities. Leadership and Team Development presented to TLT and specification finalised ready to publish to marketplace for competition. 						• F • [r • A	 Objective measurement of how well key messages are being cascaded to and understood by colleagues. Resources to develop new approaches and tools to help reach and actively engage colleagues Data analysis and insights to ensure the Trust understands the experience of colleagues and what matters most to them Anonymous reporting tools/systems for staff to raise concerns Ensuring 'people' are at the heart of our stories 					•
Action	NS PLANNED			Lead	Due da	ato Un	odate					
Staff Ex	perience Taskforce and lead change on			Claire Radley	April 20		Opticity Taskforce being recruited and programme of induction and project support in place					
Development of Staff Experience Improvement ProgrammeClaireMarchBoardRadley2023					Res	Structured review and approach to culture and staff engagement, including Leadership and Teamwork; Restorative Just Principles and Practice; Colleague Communications and Engagement.						
Review internal communications channels and opportunitiesDEI&CMarchfor engagement. Team Brief now well established.2023					use	Feedback on Team Brief cascade, review of communication channels aimed at colleagues who do not use email/digital systems regularly. Exploring face-to-face and virtual engagement events with leaders.						
				DEI&C/ DfP	May 20		+ Back to the involve all Di		mpleted between Aug	2022-Feb 2023 and a furt	her 90+ plar	ned. Wider scope
Develop	Development of Staff Survey engagement programme, including a review of engaging services and back to the floor.DEI&COct-Dec2022					c Wo	Working Group established and plan developed. Key interventions and resources developing to support all divisions.					
	IVE ASSURANCE			•	NEGA	· _ ·	SURANCES		PLA	NNED ASSURANCE		

BOARD ASSURANCE FRAMEWORK RISK SUMMARY SR8: Staff engagement and participation

Staff Experience Improvement Programme Board established	Engagement score from 2022 NHS staff Survey	Internal audit reviews 2022-25:
Review of Communications and Engagement – Our Brilliant Basics	dropped to 6.3 - 0.3 point reduction on 2021 score	Staff Experience Improvement Programme Board
Staff Experience and Internal Communications Role in place	and our lowest in 6+ years.	review
	• Significant drop in net promoter scores within Staff	Internal Communication and Engagement approaches
	Survey: Only 43% would recommend the Trust as a	Cultural Maturity and managing incivility and
	place to work (down from 58%) and only 44% as a	discrimination
	place to receive care (down from 53%).	Staff Engagement and experience
		Recruitment and Retention

BOARD ASSURANCE FRAMEWORK RISK SUMMARY SR9: Financial sustainability

REF.	STRATEGIC RISK	GOAL/ENABLER		(CAUSES		CONSEQUENCES	LEAD COMMITTEE	LEAD	LINKED RISKS
SR9	Failure to deliver recurrent financial sustainability	We are a Trust in financial balance, with a sustainable financial footing evidenced by our NHSI Outstanding rating for Use of Resources. We are a Trust with minimal backlog maintenance and fit for purpose equipment.	 The inability to deliver recurrent financial savings creating a financial gap. Lack of financial accountability within the organisational culture. Recruitment and retention challenges leading to high-cost temporary staffing. Current economic crisis around cost of living, inflation and supply chain challenges. External demands resulting is lack of flow of patients driving escalation costs and reducing productivity. Conflict between clearing backlog demand v financia sustainability. The level of resources to support the trust is not sufficient, including the need to maintain our buildings. 			the ing to living, atients /ity. nancial is not	 The Trust and ICS continues to have an underlying financial baseline deficit which may grow in size. Higher sustainability targets for the following year. Creating an adverse impact on patient care outcomes. Inability to deliver the current level of services. Impact on future regulatory ratings and reputation; regulatory scrutiny/intervention leading to increased risk of reduced autonomy. Prevention of investment to enhance services and inability to achieve the strategic objectives 	Finance and Resources	DOF	SR1 SR3 SR4 SR6 SR10 SR14
CURR										
RIS		RATIONALE		TARGET RISK SCORE			RATIONALE		RISK	HISTORY
SCO	The plan	for 23/24 shows a ba	•	Dec	5x3=15		yone in the Trust (from Board to ward) understar		Aug	
	is yet	r, there is a level of risk to be mitigated, £9r mational FSP target,	m gap on the	2022 April 2023	4x3=12	their element of responsibility around good stewardship of public money.On line financial training to raise awareness of the importance of good			21 April 21	
	Divisiona target w	al FSP target and £2 hich was agreed as part otal risk £12m.	1.4m additional	June 2023	4x3=12	● Full I	cial control. review of all revenue investments made during the rmine whether they are still to be supported of	•	Sept 20 July	
5x4=	• Increase	cost of temporary	staffing due to			com	nitment should be removed.		19	
	 The lac restriction the abilition Pressure focus or 	 workforce challenges. The lack of flow in the hospital causing restrictions on elective recovery impacting on the ability to earn ERF. Pressure on operational capacity, limiting the focus on how to drive out efficiencies whilst improving patient outcomes. 				 Continued monthly monitoring to understand the drivers of the deficit. Drive the financial sustainability programme to start to see the recurrent benefits of financial improvement. Full review of all non-clinical agency spend showing clear exit plans for those posts that can be recruited to permanently. Full review of all vacant posts with a view to removing those that have been vacant for 12 months or more 				

BOARD ASSURANCE FRAMEWORK RISK SUMMARY SR9: Financial sustainability

April 2023

 Productivity information is showing a reductio in activity but not a corresponding reduction in costs to match. 			 Development of system transform longer term financial health inclusion Development and acceptance of a second second	ded Newton a financial recovery plan if				
CONTROLS/MITIGATIONS			applicable – showing clear executive leads. GAPS IN CONTROL					
 PMO proactively supporting operational and corporate and deliver future sustainable schemes using tools suce Programme Delivery Group for financial sustainability raise importance of financial balance Pay Assurance Group (PAG) ICS one savings programme to share ideas, resources a Monthly monitoring of the financial position Controls around temporary staffing Driving productivity through transformation programme Weekly financial recovery meetings in place with those from plan 	h as mode chaired by and drive c nes i.e., th	eatres and OP	 Clear line of accountability with no accountability framework Robust benefits identification, delivery and tracking across major projects Controls on the approval of WLIs/overtime payments needs strengthening Inability to generate ideas Capacity issues to generate and implement ideas at pace i.e., RMN decision making thresholds 					
ACTIONS PLANNED	1							
Action	Lead	Due date	Update					
Robust benefits identification, delivery and tracking across major projects	DOF/ DOS	Sep 23		ng process needs to be re-launched to bring business, ble plan. Guidance to be produced along with timeframe.				
Trust wide communication is being developed and sent out to inform the organisation of the financial position to get the message understood	DOS/P MO	Aug 23		n more traction on ideas for medium term plan during the				
Drivers of the pressures understood and communicated to system and regulator partners	DOF	Monthly	This would form part of the regular monthly deficit then more formal plans will be develo	monitoring, if the financial position starts to move into a ped.				
HFMA self-assessment recommendations to be implemented	DOF	Sept 23		ort presented to Audit Committee in November. Action				
WTE growth from 19/20 actuals to 22/23 establishment understood and challenged	DOP	Jul 23	WTE growth was presented to F&D in Sept 2 growth is still required.	22 but further work needed to understand whether WTE				
POSITIVE ASSURANCES		NEGATIVE A	ASSURANCES	PLANNED ASSURANCE				
 Achieved key annual financial targets in 2021-22. Achieved key annual financial targets in 2022-23. Continued the monitoring of financial sustainability with a greater focus on recurrent savings Planned Truinto 23/24 Continuing programme 			ary staff spend consistently above target.Internal Audits planned 2022-25:Trust and System underlying deficit moving 24 a significant concern.Oross health economy reviews Oross health economy reviewsang under-delivery of recurring efficiency me.Risk Maturity Orata Qualityevement for 2023/24is a cause for concernBudgetary Control Oratiable Funds					

Risk Score: Likelihood x Consequence: 1-6 = low, 8-12 = moderate, 15-25 = high.

BOARD ASSURANCE FRAMEWORK RISK SUMMARY SR9: Financial sustainability

Development of productivity analysis at divisional level	 Lack of benefit realisation on schemes that should be delivering financial improvement No real consequences of financial deviation No review on whether to continue to stop a project if overspending 	 Payroll Overpayments NHSE/I scrutiny of Trust/system finances. ICS accountability and assurance on system wide transformational changes. 							
UPDATE									
April 2023: Planned action due dates updated with a number of further actions applicable to the new financial year.									

BOARD ASSURANCE FRAMEWORK RISK SUMMARY SR10: Inability to secure capital

REF.	STRATEG	GIC RISK	GOAL/ENABL	ER	CAUSES		CONSEQUENCES	LEAD	LEAD	LINKED
SR10	Inability to access required to ensur sustainable estate infrastructure tha purpose and prov environment that proud to work in.	We have develop our estate and work with our health and socia care partners, to ensure services a accessible and delivered from th best possible facilities that minimise our environmental impact.	Exp • Age of C infr are • Pre pro of-l • Sca £72 Infr	ional Capital Departme enditure Limits (CDEL) e, condition and inefficie GHFT buildings & astructure vious equipment purch file resulting in peaks ir ife equipment le of backlog maintenau M of which £41M is Cri astructure Risk (2021 6 vey)	ency nase n end- nce: itical	 Unable to address backlog and critical infrastructure risks resulting in service interruptions impact on patient access, safety and quality Poor quality theatre and ward environment impacting on patient outcomes & patient & colleague experience Equipment failures leading to service interruptions impacting on patient access and diagnosis timescales 	COMMITTEE Finance and Resources Committee	DST	RISKS SR9 SR11	
CURR	ENT RISK SCORE	RATIC	DNALE	TARG	ET RISK SCORE		RATIONALE	RISK H	ISTORY	
	4x4=16	One Gloucester results in an an budget of c£24I GHFT. This is sp estates, digital a This allocation i address the sca maintenance (£ within an appro timescale as we refurbishment, replacement & programme.	nual capital M per year for lit across and equipment. s insufficient to le of backlog 72M) risk opriate ell as a equipment	Jan 2023 4x4=16	Jan 2024 4x3=12	G • E st • E p d u • I0 c c c • G • N	DEL limits constrain the level of capital in Gloucestershire can commit to Estate backlog maintenance schemes com trategic and operational priorities, includ estate schemes, digital and equipment rep equipment Managed Equipment Service (procurement on hold as business case did lemonstrate value for money and impact inknown in 21/22. CS Partners have greater awareness of ris arrying across estates in particular, which hange in CDEL allocation from 2023/24. GHFT have a good track record of securing IHSE schemes (UEC, TIF, CDC etc) and the include backlog maintenance element.	npete with other ling strategic placement MES) I not of IFRS16 was sk GHFT is n could lead to a g capital from	Apr 2023 Feb 2023 Sept 2022 July 2022 April 2021 April 2021 Oct 2020	
	ROLS/MITIGATI						INTROL			
Inf • All im	ust Board and ICB si frastructure Risk I NHSE/I capital bids mediate and/or link proved risk reportir	include costs of a ed development	address backlog ma areas	intenance risl	s in La • La • La	ack of all vestme	ternative routes to capital other than NH ternatives to a reliance on capital to add nt due to Trust and ICS revenue position arity on scale of national funding and app 5.	ress estate, refurb e.g. MES		

BOARD ASSURANCE FRAMEWORK RISK SUMMARY SR10: Inability to secure capital

 Transition to develop 5 year estates capital programme to timescale of when highest risks will be addressed 	provide assura	nce &						
 Exploring options to dispose of estate with capital receipt u 	used to address	backlog						
risks		backing						
Emerging ICS CDEL prioritisation process that is starting to	recognise the l	evel of risk						
being carried by each organisation		ever of fish						
 Developing 'library' of GHFT & ICS estates schemes, some v 	vith supporting	g Strategic						
Outline Case and feasibility studies to ensure GHFT is well r	• •							
national capital programmes								
ACTIONS PLANNED								
Action	Lead	Due date	Update					
Review equipment MES business case learning from how	DoF/ DST	Q2 23/24	Project to be re-launched from April 2023. Will require p	roject resource.				
other Trusts/ ICSs have managed IFRS16								
Improve awareness across ICS partners of level of risk GHFT is	DoF/ DST	From Q3	ICS capital group established with DoF and DST. Improved awareness of risk is already influencing					
carrying across estate and equipment		22/23	CDEL prioritisation decision making					
Review scope, function, priorities and resourcing of ICS	DST	Q1 23/24	Raise via ICS Strategic Executive					
Estates Strategy Group								
Explore partnership opportunities to develop GHFT estate	DST/ GMS	From Q3	Opportunities in progress/ being explored with GCC and other potential partners.					
and/or adjacent sites		22/23						
POSITIVE ASSURANCES		NEGATIVE	ASSURANCES	PLANNED ASSURANCE				
• Trust ability to respond to and secure ad-hoc capital funding	in-year from	Level of	estate risk is increasing as reflected through risk scores	Internal audit reviews 2023-25:				
NHSE&I. Schemes include backlog maintenance element		 Unable t 	o fund a ward refurbishment programme until 2024/25	 Environmental Sustainability 				
• PFI is being maintained to 'Condition B' in line with contract				 Estates Management 				
• New estate comes on line in 2023 (GSSD) providing good qua	lity estate							
with reduced maintenance requirement. GSSD has addressed	areas							
carrying backlog e.g., Gallery Wing, DSU at CGH.								
• Estate capital investment has been prioritised in 2023/24 at £	14/£24M							
CDEL.								
• Recent investment in Radiology has reduced equipment risks	(but							
resulting in lumpy replacement profile)								
UPDATE								
April 2023: actions updated to reflect progression and new action	ons for 2023-2	4						

BOARD ASSURANCE FRAMEWORK RISK SUMMARY SR11: Sustainable healthcare

REF.	STRATEGIC R	ISK	GOAL/ENABLER	CA	USES		CONSEQUENCES	LEAD COMMITTEE	LEAD	LINKED RISKS
SR11 Failure to meet statutory and regulatory standards and targets enroute to becoming a net-zero carbon footprint NHS organisation by 2040 We have developed our estate and work with our health and social care partners, to ensure services are accessible and delivered from the best possible facilities that minimise our environmental impact.			 Unable to meet our Green Plan objectives. Unable to secure or prioritise investment required to: Retro-fit existing buildings and/ or construct new buildings to required EPC standard Increase electrical infrastructure to provide EV charging for patients, visitors, colleagues and fleet Migrate from fossil fuel energy supplies Unable to migrate 90% of vehicle fleet to low & ultra-low carbon emission engines by 2028 			Statutory and/or regulatory implications (as yet undefined) Increase revenue cost of running inefficient estates and fleet using high-cost fossil fuel energy Potential increase lifecycle cost of Hybrid/EV fleet Potential impact on recruitment & retention Reputational impact	Finance and Resources Committee	DoST	SR9 SR10	
CURR	ENT RISK SCORE		RATIONALE		RISK SCORE RATIONALE				RISK	HISTORY
	3x3=9	ach carb • Eleo requ	e of investment required to ieve required EPC ratings and oon reduction across GHFT estate strical infrastructure investment uired to stabilise and then ease capacity to support EVs	Jan 2023 3x3=9	Jan 2024 3x3=9		IFT has been successful in se ants	ecuring external	Apr 2023 Feb 2023 Dec 2022	
CONT	ROLS/MITIGATI				GAPS IN CONTRO	L		l		
 All new strategic estate schemes designed to meet BREEAM good (refurb) or excellent (new build) ratings Continue to pursue external grant funding (Public Sector Decarbonisation Scheme – PSDS) to retro-fit existing buildings and migrate energy supplies away from fossil fuels Invest in GHFT electrical infrastructure to support transition to Hybrid and Electric Vehicles (EV)for i) GHFT/ ICS fleet ii) visitors and colleagues Board approved Green Plan and supporting governance structure: Executive Lead, 					 Lack of a program standards and targ estate capital sche Lack of clarity on s objectives defined Unclear on consec ICS investment de Reliance on goody 	me to gets l emes uppo in N queno cision vill w	ort to be made available to NI IHS Long Term Plan ce of not achieving standards ns vithin GHFT to develop and pr is 0.5 wte, Green Council is v	form investment p HS Trusts to achie and targets, whic ogress sustainabil	riorities and ve NHS Gree h could influ ity schemes	impact on en Plan/ ence GHFT and i.e. GMS
	NS PLANNED				I					

BOARD ASSURANCE FRAMEWORK RISK SUMMARY SR11: Sustainable healthcare

Action	Lead	Due date	Update		
Progress on delivery against GHFT Green Plan reported through F&R Committee	DST	From 2021	Process established. Last update in July 2022		
Continue to research and respond to external grant applications	GMS (THu)	Ongoing	GHFT secured £11M from latest PSDS	scheme	
Establish EV Task & Finish Group	DST	Q4 2022/23	Term of Reference produced. Group to	o mobilise in Q1	
Engage in ICS/ Gloucestershire County Sustainability groups to make linkages and pursue joint initiatives	GMS (JC)	Ongoing	GHFT/ GMS involved in EV strategy group to explore multi-partner optio support transition to EV across public sector organisations and shared us infrastructure		
Explore options within PFI contract to improve EPC ratings of PFI estate ahead of transfer to GHFT in 2035	DST	Q4 2022/23	Will form part of PFI contract review		
POSITIVE ASSURANCES		NEGATIVE AS	SURANCES	PLANNED ASSURANCE	
 SSD Programme progressing to plan at BREEAM 'good' level £13M (2021/22) and £11M (2022/23) of Public Sector Deck (PSDS) funding secured GHFT declaration of Climate Emergency in 2020 resulting i Plan ICS Green Plan defined as part of establishing NHS Glouces Vital energy contract performance is demonstrating reduc returning power to national grid – enabler to achieving 809 emissions between 2028 and 2032 Response to local initiatives by GHFT colleagues e.g. Green against £50k sustainability budget etc 	arbonisation Scheme n Board approved Green stershire ICS ing emissions and % reduction in carbon	 Unlikely to m transition to Scale of esta PSDS (phase moving to a carbon reduc Trusts need) 	4) and other grants schemes are part funded model, so only 30-50% of ction schemes are funded meaning to fund the rest from existing capital. urrently accounted for in our draft 5-	Internal audit reviews 2023-2025: • Environmental Sustainability	

BOARD ASSURANCE FRAMEWORK RISK SUMMARY SR12: Cyber security

REF	EF STRATEGIC RISK		GOAL/ENABLER	CA	USES		CONSEQUENCES	LEAD COMMITTEE	LEAD	LINKED RISKS
SR12	SR12 Failure to detect and control risks to cyber security		We are digital hospital whose clinical and operational systems are protected from cyber- attacks and data breaches; through proactive monitoring and back-up systems.	 staff Password access through data breaches Physical breaches (equipment stolen on site) Inadequate firewall protection and security updates Location of Trust near to GCHQ 		•	Whole loss of systems and downtime – with inability to recover quickly Demands for money to recover data (ransomware attacks) Access to patient records and personal data that could be published Access to VIP data and/or GCHQ staff as patients	Finance and Resources Committee	CDIO	SR9 SR13
CURR	ENT RISK SCORE		RATIONALE		TARGET RISK SCORE		RATIONALE		RISK HISTORY	
	cte wa ca 4x3=12 gr or br an		tional Cyber Security Centr at there are groups and inc target the NHS; and these out by isolated individuals, ed by large and sophisticate Several high-profile public ations and NHS trusts have es in the last two years and a losses – directly impactir s/residents.	dividuals who are no longer but are ed criminal -sector experienced suffered cost	Feb 2024 3x3=9				Newly de	eveloped BAF risk
	ROLS/MITIGATI				GAPS IN CO					
an • Mi • Ba • Cy • Inv • Re	 Cyber Security action plan in place, reviewed annually and gaps in security and investment identified Monitoring systems in place and dedicated cyber security team Backup systems and disaster recovery in place and regularly updated Cyber security delivery workstreams – monitoring safety and access 						se expertise in cyber security cruit specialist cyber staff beca ery planning around support s	use of cost (market		onsistently in

BOARD ASSURANCE FRAMEWORK RISK SUMMARY SR12: Cyber security

 Monthly reports to Digital Care Delivery ICS Digital Execs NHS national monitoring (alerts) and NCS Communications and engagement with up 	SC alerts			
ACTIONS PLANNED				
Action	Lead	Due date	Update	
Completion of cyber security action plan	CDIO		Ongoing	
POSITIVE ASSURANCES	1	NEGATIVE ASSURAN	ICES	PLANNED ASSURANCE
Cyber Action Plan in place and regularly monitored/updated Difficulty in recruiting			g enough experienced staff to support our cyber	Internal Audits
		security needs		External Audit (annual)
				Monthly NHS reporting

BOARD ASSURANCE FRAMEWORK RISK SUMMARY SR13: Digital systems functionality

February 2023

REF	STRATEGIC RISK	GOAL/ENABLER	CAUSES			CONSEQUENCES	LEAD COMMITTEE	LEAD	LINKED RISKS	
SR13	Inability to optimise digital systems functionality and progress as a digital hospital	We use our electronic patient record system and other technology to drive safe, reliable and responsive care, and link to our partners in the health and social care system to ensure joined-up care	 Inconsistency of approach and following digital strategy Implementing new systems w digital approval – that don't ir with clinical record (EPR) Lack of required investment in skills, resources and infrastruct ICS wide strategy not aligning place to allow data sharing ac system Poor clinical and operational engagement in what is new developments or optimisation 	ithout ntegrate n digital cture or in ross	 intelliger Unable t a HIMSS reputatio Inability system, j Inefficier planning Inefficier clinical e Unable t 	ability to innovate, use clinical ace and data effectively and plan. to reach Govt requirements to become level 6 organisation; impacting on as well as safety. to work effectively across the care providing poor joined-up care. at operational practice and /flow. at systems/poor data can contribute to prors and poor safety o meet expectations of patients, ioners and regulators.	Finance and Resources Committee	CDIO	SR9 SR12 HISTORY	
CURR	ENT RISK SCORE	F	ATIONALE		CORE	RATIONALE		RISK	HISTORY	
	3x4=12	required digital stand safety and consistence hospitals are safer ho work and provide bet Improved data leads to clinical planning, as w innovation. The five- move from a digitally	ires that all hospitals reach a ard of HIMSS level 6 to ensure y across the NHS. Digital spitals, are better places to ter patient care and outcomes. to better operational and ell as opportunities for year strategy has seen the trust immature organisation to and this must continue if we r target of 2024.	Feb 2024 2x3=6					developed AF risk	
CONT	ROLS/MITIGAT	IONS		GAPS IN CONTROL						
infor • Joinin partr • Data	mation, implemen ng Up Your Informa ers and available t Warehouse provic	ted to HIMSS level 6- an ation (JUYI) implemente to access through EPR	es single source of clinical d five-year plan by 2024. d in partnership with external ruth supporting clinical and ss the ICS.	• (• (Jse of differen	plementation and plan not embedded/c t systems across the ICS grate systems bought outside of digital y				

BOARD ASSURANCE FRAMEWORK RISK SUMMARY SR13: Digital systems functionality

 Delivery workstreams including clinical/business seniority and oversight/awareness of wider Glou requirements 				
 All projects must meet existing Digital Strategy a HIMSS level 6 	and contril	oute to the journey to		
 Implementations must provide significant patier reduce risk 	nt care and	d/or safety benefits – and		
 Optimisation of EPR for users as part of a contin clinical demand 	-	ovement, responding to		
 Support wider organisational journey to outstan 	nding			
ACTIONS PLANNED				
Action	Lead	Due date	Update	
Radiology system replacement		March 2023		
Blood Transfusion onto EPR (resulting)		April 2023		
E-referral Rollout/expansion		May 2023		
Paper-lite Outpatients - phased		Summer 2023		
NHS at Home		Summer 2023		
Clinical Documentation Expansion		Ongoing		
Pre-Assessment Clinic Process / Documentation		Autumn 2023		
Sunrise Mobile		2024		
Virtual Wards		Autumn 2023		-
POSITIVE ASSURANCES	NEGATIV	E ASSURANCES		PLANNED ASSURANCE
	•			Internal audit reviews 2022-25

BOARD ASSURANCE FRAMEWORK RISK SUMMARY SR14: Research

REF	REF STRATEGIC GOAL/ENABLER RISK			CAUSES	CONSEQUENCES			LEAD COMMITTEE	LEAD	LINKED RISKS	
SR14Failure to enable research active departments that deliver high quality careWe are research active, providing innovative and ground-breaking treatments; 			ents; s us to	 Lack of capacity wirdepartment Lack of willingness departmental many to support research activities within the department Financial approval delayed by misunderstanding presearch funding partment 	 Disengagement of staff in research activities Departure of research active staff to other more research active organisations Unable to support staff to design, set up or deliver their research studies (own account & portfolio) Lack of opportunity to secure additional funding for research and generate surplus for Trust Higher turnover of staff leading to increased locum and bank staff → increased financial burden Negative impact on reputation Inability to secure university hospital status 			People and Organisational Development	MD	SR5 SR8 SR9	
CURR	CURRENT RISK SCORE RAT			LE		GET RISK CORE		RATIONALE		RISK HISTORY	
	3x4=12					b 2024				Risk ente	ered Feb 2023
CONT	ROLS/MITIGAT				2		CONTROL				
		Office processes by new se	nior mar	ager		GAPSIN	CONTROL	•			
		ing with interested clinical		-	-						
ACTIC	ONS PLANNED	-		· · ·							
Action			Lead	Due date		Update					
Analyse nurses		research survey for	KG	April 2023							
	uous Improvement line processes, rele	projects in progress to projects in progress to	CS	Ongoing		Feb 2023: New					
Review	research sessions	for clinical staff	CS	April 2023							
	Invest to Save paper to TLT in April to address CS finance and resource issues (or is this an action?)			April 2023							
POSIT	IVE ASSURANCES	;		NEGATIVE ASSURA	NCES			PLANNED ASSURANCE			
Engage	pipeline of researc d staff ngagement within ⁻			Potential reduction ir Ongoing impact of pa		ial income nat	ionally	Internal audit reviews			

	Report	to B	oard of Directors									
Agenda item:	9		Enclosure Number	: 4	1							
Date	11 May 2023			•								
Title	Trust Risk Register											
Author	Lee Troake, Head of Risk, Health & Safety											
Director/Sponsor	Mark Pietroni M	Mark Pietroni Medical Director and Director of Safety										
Purpose of Report				Tick all that apply \checkmark								
To provide assurance		✓	To obtain approval									
Regulatory requirement			To highlight an emergi	ng risk or issue	✓							
To canvas opinion			For information									
To provide advice			To highlight patient or	staff experience								
Summary of Report												
Purpose												

The Trust Risk Register (TRR) enables the Board to have oversight of, the active management of the key risks within the organisation. Following Risk Management Group on 5 April and 3 May 2023 the following changes were made to the Trust Risk Register.

Key issues to note

- 3 risks were approved onto the Trust Risk Register (TRR)
- 2 risks were approved with a TRR score to be held at divisional level
- 4 risks were downgraded from the TRR to a lower risk register following a reduction in score

Full details of the risks are below.

Recommendation

The Board is asked to note the report.

Enclosures

Trust Risk Register



TRUST RISK REGISTER

BOARD REPORT

MAY 2023

1.0 NEW RISKS ADDED TO TRUST RISK REGISTER (TRR)

M2815Stroke

Operational Lead: Kate Hellier Executive Sponsor: Mark Pietroni

Inherent Risk

The risk to patient safety due to delays in the acute stroke pathway for patients attending GRH ED.

Cause

Lack of a 24/7 stroke focussed presence in Emergency Department GRH resulting in delayed assessment and scanning of patients. Despite the direct admit stroke pathways some strokes will present at either ED.

Impact & Effect

Effect:

- Delays to thrombolysis and thrombectomy.
- Delays to management of ICH.
- Delays to swallow assessment.
- Delays to timely to admission to acute stroke unit.

Impact

• Poor patient outcomes, including disability by failing to provide thrombolysis for infarcts or management of ICH.

Scoring

Safety C4xL3=12. Quality C3xL3=9 Reputational C3xL2=6

Evidence of scoring

- 36 Incidents
- 1 linked risk
- 1 linked complaint

Key Controls

- Monthly stroke breach meetings to review SSNAP data with feedback to ED.
- Regular feedback provided to ED and teaching of triage staff regarding pathway.
- Updating pathways and sharing via teaching to ED and medical staff.
- Specialist nurses when full complement provide 7/7 0700-2300 and can provide telephone support to GRH ED staff.

Gaps in Controls

- Improvement in communication between ED and stroke specialities needed to improve leadership and engagements.
- Increased public health awareness of correct site to attend with stroke systems.
- Work with GRH ED team to help support them to prioritise patients considering high pressures on department

Actions

- Reducing ED pressures to allow staff to work safely and prioritise patients appropriately
- Stroke awareness training of ED triage nurses
- Enhanced training for ED staff (doctors and nurses) on the stroke pathway and timelines
- To work with ICB to improve patent awareness of stroke service not going to GRH

WC3845Obs

Operational Lead: Sue Maxwell Executive Sponsor: Matt Holdaway

Inherent Risk Risk of first trimester screening offer being missed (if dating scan occurs after 14+1 weeks gestational window for screening), affecting patient pregnancy options and care pathway. Cause Insufficient Antenatal Screening Co-ordinator (ANSCO) and administrative hours within team • Increase in fetal medicine caseload Increase in referrals from genetics department Increase in complex pregnancies Unable to identify, in a timely manner, eligible cohorts for antenatal screening owing to requirement to manually collect data Lack of an electronic booking process and appropriate system of clinical prioritisation of scan requests Lack of capacity in ultrasound to mitigate against short term list cancellation due to sonographer sickness Delay in transfer of data from manual booking to computer system by community midwives No funded time for Fetal Medicine Consultant to act as Screening Lead No regular Fetal Medicine team meetings to discuss pathways Impact & Effect Effect: Impact Notification from NHSE of recommendation to declare a serious incident due to failure to meet contractual • requirements for screening ANSCO unable to complete duties effectively and maintain screening standards as per Screening Quality Assurance Service Impact Missed or delayed screening which could result in a missed diagnosis of a fetal abnormality such as T21. reducing options for women with affected pregnancies. Potential reputational damage from failure to meet screening requirements/contract when already subject to an • existing action plan regarding screening Scoring Quality C4xL4=16, Workforce C3xL4=12, Statutory C4 xL4=16, Reputational C3xL4=12 Evidence of scoring 3 new born and fetal screening incidents • Risk score increased following one declared SI • Meetings with NHSE following concerns over missed screening • **Key Controls** Support being offered by Quality Assurance and Imms team. USS manager has a staffing/workforce plan to address sonography workforce challenges • Number of women who miss FTCS are being monitored and tracked to ensure subsequent screening opportunities • (ie quad and anomaly) are offered and completed 0.2.WTE bank hours currently being worked by ANSCO deputies ANSCOs counselling women for Non-Invasive Prenatal Testing reducing requirement for extra Fetal Medicine appointment

Locum Consultant currently providing extra Fetal Medicine appointments (Fetal Medicine Consultants have also
offered 'overtime' to help fulfil screening scans)



•	Obstetric Consultants working flexibly to provide ad hoc Fetal Medicine appointments where possible Bookings have now been audited
Gaps ir	n Controls
• • • •	Electronic referral process to be developed to improve efficiency and reliability of scan booking No Fetal Medicine meetings to discuss cases and plan service No Fetal Medicine Lead Consultant providing oversight of infectious diseases in pregnancy, sickle cell and thalassemia and fetal anomaly screening programmes Lack of IT equipment leading to delays in community midwives inputting booking data onto Trak system No substantive increase in ANSCO hours Team do not have direct access to book fetal medicine slots
Actions	6
•	Create newsletter Undertake review of ANSCO hours Review booking system

- Review job plans
- Fetal medicine team meetings

C3941EFD

Lead: Bernie Turner Executive Sponsor: Simon Lanceley

Comment: Risk previously agreed as Trust Risk by RMG and placed on the TRR. However, Executive withdrew risk at the main Board meeting with a view to reviewing it. Risk has since been updated by Mark Pietroni and is represented to RMG with Trust score.

Inherent Risk

The risk of severe patient harm due to an ineffective water safety programme at Cheltenham General and Gloucestershire Royal hospitals

Cause

The governance of water safety management programme within GHFT requires improvement. Issues have been identified in relation to compliance with the relevant healthcare memorandum for water safety - HMT04-01. For example:

- pseudomonas sampling not completed to the required frequency
- missed flushing in augmented care and other areas
- poor record keeping for temperature checks, sampling
- poor cleaning techniques applied
- cleaning audits not carried out at the required frequency
- schematic drawings not updated
- training and competency issues for those with roles in water safety
- thermal mixing valve (TMV) serving not completed at the required frequency
- water risk assessments require improvement
- failure to take appropriate remedial measures following a positive result
- failure to descale and maintain tanks and cisterns as required
- out of date policy and procedure notes; poor document control

Impact & Effect

Effect:

- Failure to comply with HTM04-01 may lead to an increased number of positive samples and /or a higher bacteria count in positive samples for pseudomonas or other water contaminants
- Cross contamination between outlets during cleaning process

Impact

- Hospital acquired Pseudomonas / legionella infection from positive water outlets
- Patients in augmented care settings who are immunocompromised, and neutropenic or vulnerable may become seriously ill following infection
- Poor quality experience for patients, distress for patients and families
- Staff who are immunocompromised, and neutropenic or vulnerable may become seriously ill following infection
- Serious incident investigations
- HSE under RIDDOR and/ or CQC enforcing authority intervention, fine or prosecution
- Patient or family complaints relating to hospital acquired infection
- Access may be restricted to water outlets, including showers, due to risk when used by vulnerable patient groups

Scoring

Safety C5 x L2 = 10, Quality C3 x L3 = 9 Statutory C4 x L3 = 12

Evidence of scoring

1 linked serious incident

Key Controls

- Water Safety Group in place (monthly meetings)
- Water Safety Policy approved and current
- Annual water audit by external Authorised Engineer completed (November 2022) and actions added to action plan. Latest status is 11/18 completed actions with 2 awaiting approval, 3 in progress and 2 requiring further clarification.
- Audit plan created for staff practices related to cleaning and disinfection, checklists and spot-checks introduced
- SOP created for IPC actions post positive water results
- Procedure Notes and Method Statements created covering procedures and practice for estates and domestics teams. Procedure Notes have all been reviewed by Authorising Engineer with systematic review for approval at Water Safety Group (for example, PN04-22 and PN04-03 coming to next WSG in May for sign off)
- Capital team have undertaken training on Water Safety
- SOP created for water samples typing, the management of positive results for GMS Estates and Apleona Estates teams and communication to relevant stakeholder
- SOP created for installation and management of filters, including tap replacement if tap will not take a filter
- Water risk assessments review and update in progress with pseudomonas risk assessments completed for augmented care areas.
- Compliance group in place (monthly meetings
- Bi-weekly action plan review meeting relating to all aspects of water safety (iterative as issues arise due to increased visibility and scrutiny)
- Improved communication of positive results by GMS to IPCT and Trust/ Water Safety Group through creation and implementation of reporting SOP
- Cleaning method statement for showers and bathrooms updated in line with national standards and signed off by IPC
- Training designed and implemented for all domestic staff, focussing on augmented care areas as a priority
- Process agreed regarding descaling, including tap replacement
- Augmented care areas signed off by Water Safety Group to eliminate any scope for error Water sampling frequency increased for augmented care areas to 3 monthly Funding agreed for Horne shower installations for augmented care areas Funding agreed for Zetasafe electronic system linked to water management which will prevent missed PPMs
- To use paraceti acid for drain cleaning in augmented care

Gaps in Controls

- Pseudomonas Written Scheme now in draft form for Water Safety Group comment
- Water Safety Plan now in draft form for comment by Water Safety Group
- Flushing records remain incomplete, relating to human factors, training needs and staff vacancies. IPC and Domestic leads improved training plan: need to review additional methods to improve
- Sampling was not being carried out to required frequency: this has been resourced by GMS but require data as evidence



- Standard risk assessment template for non-augmented care areas this is currently in progress by IPC
- Schematic drawings to be updated. Drawings in place but not necessarily accurate. GMS team establishing costs to update.
- Dead legal / pipework survey required this is partly underway for CGH
- Lack of assurance in reporting by GMS to Water Safety Group required.
- Water reporting template created, under second revision to provide improved assurance.

Assurance

- Compliance reports to ICC and water compliance group
- Issues reported via action plan review meeting, Water Safety Group and Q&P
- Independent action plan assurance provided via Pseudomonas Incident Action Plan Review Group, a sub-committee
 of SERG and though audit by external Authorising Engineer
- Independent audit carried out on cleaning in practice by external agency
- New checklist created for domestic supervisors for cleaning regimes
- Audit completed of shower hose length to ensure compliance with standards
- Annual external AE audit
- Augmented care areas agreed and subject to annual review (Water Safety Group)
- · Monthly report for all water-borne pathogens created and reviewed monthly at Water Safety Group
- Isolates will now be stored with Pathology for 6 months to allow for any future water-borne testing
- Water testing increased to 3 monthly at CGH

Actions

There is a 70-point action plan held by the Water Safety Group and IPCT

Key actions:

- Create a formal water safety plan in draft
- Training and records for domestic services
- Ensure all sites have up to date schematic drawings of all water systems
- All Time Temp forms must be signed, dated with the temperature probe serial number noted
- Dead leg and pipework survey
- Review and update thermal flushing procedure note to ensure it is fit for purpose
- Flushing to be undertaken at required frequency and assurance provided
- Explore software that makes job assignment and record of actions taken electronic
- Explore engineering solutions to reduce risk in all augmented care areas
- Instigate a programme of proactive estates and IPC walk arounds to identify water safety issues
- Implement a programme to change u-bend and trap for outlets that have been positive as a start then all augmented care areas
- Internal audits to be undertaken monthly to check that all water related tasks have been completed on time
- SOP for ensuring decontamination of tools between estates remedial work
- Conclude water testing in Avening ward
- GMS to provide list of outlets
- Conclude risk assessment on Rendcomb
- Purchase water safety system,
- Formalise process to prioritise augmented care flushing
- Review water tanks
- Review birth pool testing
- Remove sensors (taps)
- Trustwide audit of outlets
- Create staff engagement methods for water safety

2.0 RISKS WITH AGREED TRR SCORE FOR HOLDING AT DIVISIONAL LEVEL

D&S3568

Lead: Sarah Williams Executive Sponsor: Matt Holdaway

Comment: Sponsor has agreed the risk and score but to be linked and held at divisional level

Inherent Risk Risk of patient harm and loss of service quality as a result of a reduced service due to staff capacity. The risk of poor health and wellbeing of the workforce within the Home Enteral Feed Team due to covering gaps in the workforce. Cause Difficult to recruit skilled Dietitians and nurses, causing a significant impact on the Home Enteral Feed team. • Small team so loss of a single post has a significant impact on service delivery. • The team should consist of 5 Nurses but currently we have two members of staff on long-term sick. Of 7.8 WTE dietitians, currently we have 2.8 WTE vacancies. • We have moved two posts to band 5-6 progression posts following several previous failed recruitment campaigns. National and regional issue, recent regional survey indicates all Trusts are carrying Dietetic vacancies and most for several months. National data indicates that the majority of last year's graduates did not come into the NHS. Service has not had an uplift of staffing establishment since 2018 despite increasing patient numbers. There is a national shortage of Dietetic staff in the region of 15% (report due imminently from the British Dietetic Association - now attached as of 27/07/2021), but we believe this is significantly higher for Paediatric Dietitians. Impact & Effect Effect • Loss of staff morale, as recruitment is not productive. Staff working overtime to cover gaps but sickness levels now rising with behaviour now indicating staff are unable to cope for a sustained period. Staff becoming tired/burnt out, a number struggling with mental health issues and work-related stress. • Result of taking non skilled dietitians means these staff need more support and training which means they • are less productive than skilled staff but also skilled staff need to take time out to provide the training. Lost time on failed recruitment for multiple staff. In the last 12 months we have been out to advert multiple • time on all posts. On the first post we converted it from a Band 6 to a Band 5-6 development post. We have also needed to shift junior unskilled staff from the adult team in to training/development roles in paediatrics. This not only puts enormous responsibility on them, but significant responsibility on the remaining senior clinicians trying to up-skill them and maintain a challenging caseload. An inordinate amount of time is needing to be redirected away from clinical time to build a structured training • programme. Impact: KPI Heatmap report, showing significant failures in several areas. • Delay in patient care, reduction in quality of the service offered. Staff sickness levels and their ability to cover the gaps for a sustained period means the service has to reduce to emergency and urgent cases, prioritising work. This may have an effect on admissions as patients may not be able to have issues such tube problems • resolved without being admitted due to lack of capacity in the team. Delay in patient care due to demands on senior and junior clinicians. Increased risk of poor-quality care due • to inexperience of staff and highly complex clinical cases, often with high level safeguarding concerns. There are also concerns about safe care being provided due to inexperienced staff managing complex • cases often with very little MDT involvement due to the community-based nature of the role.

 WE are failing to meet Nice Guidance around recommended time-frames for seeing new and follow up patients. This is a daily occurrence. Staff have rightly raised concerns regarding their registrations. Reputational damage is also of concern as we are getting increasing levels on informal complaints regarding response time to queries and concerns from patients, families and schools
Scoring
Quality and Workforce C3 x L5= 15, Safety C2 x L2 = 5, Statutory C2 x L4 = 8, Reputational C2 x L3 = 6
Evidence of scoring
 28 linked incidents 7 linked risks
Key Controls
 Patient safety is being mitigated by implementation of the training programme for staff. Regular 1:1 meeting with senior staff/team lead. Being creative with recruitment opportunities to try and increase applicant pool. Seeking support from highly skilled staff in N&D to help with training/development programme. Overtime is also being provided by current staff to plug gaps, but unsustainable long term. We will be requesting to recruit at risk to MAT leave positions
Gaps in Controls
 Recruitment to all vacancies, ideally with highly skilled staff. due to current pandemic international recruitment has all but stopped and there are also long delays when applying for Visa's HR recruiting system delays due to reduced HR staffing. Training the current staff Retaining staff Quickly get in to new accommodation so the team can all be together for adequate supervision and training
Actions
 Arrange meeting with Paed Nursing lead to advise on the staff resources situation in HEFT

• Undertake staff stress survey

S3709Th

Lead: Cathryn Braithwaite Executive Lead: Matt Holdaway

Comments: Sponsor has agreed the risk and score. To be linked to overarching risk once it has been developed.

Inherent Risk

The risk of harm to patients and poor-quality care when using Day Surgery Units as an inpatient ward

Cause

During periods of pressure on medical and surgical bed capacity, Mayhill Day Surgery unit is used as an inpatient escalation ward, although this has become the normal or Mayhill. Mayhill unit is not fit for purpose for inpatients. Further, day surgery does not have the correct staff ratio and scope of practice for inpatients as well as day surgery.

Insufficient infrastructure to run unit as a proper ward when being kept open. Due to current Trauma pathway, trauma patients cannot go to 2A Annexe at a weekend and therefore Mayhill is kept open to accommodate.

Impact & Effect

Effect

• Often patients not appropriate for the ward - breaching SOP and action card



- Mayhill is open and staffed and therefore an 'easy' option to move patients to rather than follow escalation plan
- Receiving patients directly from ED with incidents of no clear plan for treatment
- No establishment for staff at weekends so cost implication for temporary staffing
- Normal staffing is appropriate for day case but inpatient ward is 24 hours
- 15% of staff Rota covered by bank and agency
- Patients often waiting for nurse to provide basic care as insufficient staff for the acuity, missed intentional rounding daily.
- No regular pharmacist for the ward delays in obtaining medication
- No junior doctors based on unit
- No allocated medical consultants patients not reviewed daily, sometimes several days before reviewed
- Enhanced care patients or wandering patients are at risk to abscond or entering theatres.
- Insufficient bedside lockers drugs cannot be stored safely for patients without lockers
- Treatment room has insufficient storage space for inpatient ward supply and the locks are broken on the cabinets
- Fire risk assessment is only appropriate for a day surgery unit.
- Lack of facilities to support an inpatient evacuation
- Environment is not suitable for dementia patients with high level confusion and anxiety
- Patients with falls risks uneven floor, floor surface has deteriorated, unable to 1:1 patients with high falls risk
- Male and Female patients sharing sleeping areas and have to use same access routes whilst patients not in their day clothes
- Only 1 patient bathroom, one shower room for all patients shared by all patients and mixed sex
- When housing inpatients Mayhill day surgery is in regular breach of the mixed gender accommodation policy
- Insufficient stock levels for an inpatient ward daily chasing of materials management for supplies
- Delays in prescribing / Broad medication storage compromised
- Patients going to theatre at risk of not having a space to come back to post operatively delaying discharge from recovery, knock on effect to the whole of theatre flow.
- Lack of clarity regarding escalation of issues
- Sharing therapy resources delays getting patients assessed
- No allocated OCT which means there is a delay in getting patients discharged
- Electrical sockets, regularly tripping causing operational pressures
- Cleanliness substandard due to insufficient domestic cover as only funded for day surgery service.
- Cleaning of equipment not being done by bank and agency staff and due to high proportion of temporary staff unit falling below target levels
- No catering facilities
- Patients less than 2 meters apart
- No storage for mobility equipment
- No curtains on the ward which causes difficulties with patients sleeping and temperature in the summer months
- Severe pressure on staff

Impact:

- Business as usual attitude to using Mayhill over the weekend to move patients both medical and surgical discussed as every site call as to how many they can place there rather than look to close and redeploy the temporary staff
- Patients may deteriorate without medical review
- Delay of receiving support when clinical emergency due to geographical distance from main ward areas
- Quality of care is reduced due to staffing issues
- Patients left waiting for medication
- Patient's dignity not preserved
- Risk of CQC intervention breach of safer staffing
- Substandard nutrition levels for patients due to limited menu that is repeated daily
- Increase in falls, pressure ulcers and other general injuries
- Patients bed bathed as unable to access suitable bathroom facilities
- Potential unauthorised access to medicines. POPAM storage monitoring noticeably shows area non-compliant.
- Confirmed cases of infection
- Dirty equipment

 Impact on elective patients arriving for day surgery as this leads to increased numbers in the waiting area means
breaches of privacy and dignity.
Noticeable increase in written complaints, verbal concerns from both patients, relatives and members of staff.
Friends and Family positive feedback is noticeably lower when escalation causes day surgery to be used as a ward
Staff have left the team as a direct result of being expected to care for patients outside of their scope of practice
 Sickness levels amongst staff have been elevated as a direct result of being exposed to this environment
 Loss of capacity as a day surgery units effects utilisation of theatre lists, under filled, and theatre flow reduced.
Patients sitting in waiting area for prolonged periods of time, up to 5 hours.
Scoring
Safety, Quality and Workforce C3 x L4= 12, Statutory C2 x L3 = 6, Business C3 x L2 = 6, Finance C2 x L5 = 10
Evidence of scoring
545 incidents
5 complaints
No linked risks
Key Controls
 Bank and Agency staff are being used to cover rota gaps
 The staff are escalating issues to materials management for supplies
there is an SOP that has been drafted
 Agreement for 4 Trauma day case beds in Mayhill in a dedicated space aware from other surgery flow
Gaps in Controls
 25% of staff rota covered by bank and agency
 Lack of funding/establishment for appropriate staffing levels
50% of patients not appropriate for the ward
Lack of fire safety compliance as an inpatient area
Lack of agreed doctor/junior doctor/nurse and HCA requirements when agreed to open in escalation
Failure to meet basic ward provisions
Failure to meet drug safety requirements
 Failure to meet mixed gender accommodation policy
 Lack of agreed provisions around therapy assessment and treatment plans
 Failure to meet nutritional requirements of patients
 Unable to socially distance patients
Actions

Actions

• Review current practice of admitting trauma patients via Mayhill at the weekend

3.0 RISKS DOWNGRADED FROM THE TRR TO THE DIVISIONAL RISK REGISTER

WC3685Obs

Operational Lead: Rachael Harris Executive Sponsor: Mark Pietroni

Comment: The last 2 months audit of BSOTs time show a 92% compliance in achieving primary assessment within 15 minutes. CE/LS/AH attend a weekly tri meeting and have agreed to reduce the scoring. The reporting culture has improved and the trigger list is to be reviewed.

Inherent Risk

The risk of delayed review, identification and treatment for pregnant women attending triage, in addition inability to adequately meet required standards of care.

Cause

- Maternity Triage Inability to meet 15-minute wait times on a daily basis and daily Red Flag events due to women waiting longer than 30 minutes.
- Insufficient staffing to safely staff the triage service and to implement BSOTS.
- Current staffing status already insufficient; Despite funded establishment holding a vacancy rate of 1.9 WTE, the current and continuously changing picture of significant absences (maternity leave, covid leave, delays in new starters, sickness, retirement) means staffing thresholds are difficult to achieve on a day-by-day basis.
- Ambulance Hub calls diverted to triage out of hours without uplift in staffing.
- There are no medical staff rostered to Triage which creates inefficient working and exacerbates delays.
- Inability to coordinate management of the unit due to the band 7 being pulled clinically.
- Inappropriate referrals and confusion around referral pathways.
- unable to capture and analyse digital data as IT not fit for purpose.
- Impact & Effect

Effect

- Risk that identification of issues and treatment for the same are delayed.
- Risk that inappropriate referrals clog triage and compound the issues listed above.
- Risk of ability to implement quality improvement measure due to poor capture and analysis of data. Impact
- An interruption in clinical and/or non-clinical support functions that impact on patient services and colleagues

Impact:

- Frequent near miss events recorded as a result of delayed treatment and lack of designated medical staff.
- Potential harm to mothers and their babies.
- Frequent delays to identification of issues and treatment.
- Inaccurate or incomplete data for compliance.

Scoring

Safety reduced from C3 x L5 = 15 to C3 x L2 = 6, Quality reduced from C2 x L5 = 10 to C2 x L2 = 4, Workforce reduced from C3 x L5 = 15 to C3 x L2 = 6, Statutory reduced from C3 x L5 = 15 to C3 x L2 = 6

Evidence of scoring

- 124 linked incidents
- 1 linked risk

Key Controls

- Daily staffing review by matrons.
- A minimum of 2 midwives for all shift. However during a nightshift, if activity allows to reduce to 1 midwife at 02:00
- Redeployment of staff where possible.
- Additional hours such as twilight shifts put out to staff as bank.
- Rolling advert for band 5/6 staffing.
- Datix reporting all adverse events.
- Mitigation and control update: 18/02/22 Staffing establishment reviewed and discussed with Deputy Chief nurse. To
 await results from Birth rate plus. Currently staff on CDS rota are identified on a daily basis to support Triage
- Staffing discussed daily with HoM/Matron/Band 7 flow midwife.
- BSOTs is relaunched to reduce the risk of delayed reviews
- Staffing reviewed to meet required minimal to attain BSOTS standards.

Gaps in Controls

- Designated unscheduled care lead to be appointed and rostered.
- Funding to be reviewed to for establishment of a band 2 ward clerk to man telephones and data collect.

Actions

• All completed

D&S2938RT Disk Load: Bridget M

Risk Lead: Bridget Moore Executive Sponsor: Matt Holdaway

Comments:

Statutory risk reduced as recruitment handshake is still in place and has been successful in securing new staff. The uplift of 7% ceased on Oct 31st and was successful in retaining remaining staff and supporting them through the challenge of the induction and training of so many new inexperienced staff. Banding review will be completed by March. Number of agency staff have been reduced from 5 to 4. Remaining agency staff to run 6 machines in March only in order to clear the remaining patients from the waiting list by end of March. The department will be able to fulfil Cancer waiting time targets of 31 Days. Mutual Aid is no longer required from Bath, Bristol and Taunton. Two unfilled B5 posts have been made into Radiotherapy apprenticeships - apprentices starting in March 2023.

Inherent Risk

The Workforce risk that the Radiotherapy Service will not be able to recruit and retain enough staff to maintain the cancer waiting times and extended working due to a National shortage of Therapeutic Radiographers and difficulty recruiting & retaining due to our lower pay scales and increased opportunities from promotion elsewhere.

Cause

There is a national shortage of therapeutic radiographers. The staff banding grades of the Therapy radiographers are lower for Band 6 Team Leads and above, compared to all other surrounding Radiotherapy centres, and to 50/56 centres Nationally. The department will lose 17 radiography staff (14.5WTE) which is 31.5% of our Radiographic workforce between Jan 2022 - Aug 2022. The Swindon Satellite unit will be opening in June/July 2022 and has launched a recruitment drive at the beginning of May, So far, they have recruited two of our B6 Team Lead staff for B7 posts. In addition, a Private centre with 2 linacs will be opening in Birmingham in 2023 and will require staffing end of 2022.

Impact & Effect

Effect:

- It is becoming increasing difficult to recruit Band 5 staff due to national shortage and difficult to retain staff due to increasing numbers of vacancies locally and nationwide. Radiotherapy Census indicates a National Vacancy rate of 8.8% in Nov 2021 which has increased from 7.7% in 2020.
- A recent departmental staff engagement survey has indicated that up to 21 staff are considering leaving for promotion, leaving the profession, or changing location in the next year.
- Appraisals have fallen from 96% or higher routinely, to 82% in 2 months.
- Falling numbers of applicants for B5 posts. Last attempt to recruit B5 staff 30.5.22, there were no UK applicants and only 4 suitable overseas applicants

Impact:

- A failure in the Service due to unsustainable staffing levels with the department unable to extend its working hours to 8pm.
- There are breaches of the 31-day CWT targets and a waiting list has now commenced with a growth rate of 3-5 patients per week.
- Phycological impact on patients on the waiting list.
- One Linear accelerator has been closed since March 14th due to not enough staff to run all 5 machines safely.

Scoring

Statutory reduced from C4 x L4 = 16 to C4 x L3 = 12

All other domains remain the same - Safety C2 x L3 = 6, Quality C3 x L4 = 12, Workforce C4 x L3 = 12, Statutory C4 x L3=12, Reputational C2 x L3 = 6, Business C3 x L2 = 6, Finance C3 x L2 = 6,

Evidence of scoring

4 risks

Key Controls
 New Band 5 radiographers are recruited Recruitment handshake is still in place and has been successful in securing new staff. The uplift of 7% ceased on Oct 31st and was successful in retaining remaining staff and supporting them through the challenge of the induction and training of so many new inexperienced staff Bid put through Division for funding that may be required as a result of any up-banding of staff Number of agency staff have been reduced from 5 to 4. Division have agreed to keep 4 agency staff in order to run 6 machines for the month of March only in order to clear the remaining patients from the waiting list. Mutual Aid is no longer required from Bath, Bristol and Taunton. Waiting list will be cleared by end of March, so the department will be able to fulfil Cancer waiting time targets of 31Days. Two unfilled B5 posts have been made into Radiotherapy apprenticeships - apprentices starting in March 2023.
Gaps in Controls
 The supply of newly qualified staff is reducing nationally making apprenticeships a essential route for training of new radiographers. Unfortunately, apprentices must be additional to the establishment and therefore a business case has been submitted for apprentices to be included going forward. This was not approved for Capital investment this year
Actions
 Banding Review of Radiotherapy Staffing – deadline end of March

C1798COO

Risk Lead: Qadar Zada Executive Sponsor Qadar Zada

Comments: Quality score downgraded and Business Risk. Original specialties have changed. There are now additional controls in place. However, the risk of insufficient capacity remains.

Inherent Risk

The risk of delayed follow up care due outpatient capacity constraints all specialties.

Cause

A large backlog of patients following pandemic.

Impact & Effect

Effect:

The list of follow up grew with limited risk stratification for booking patients according to the outcome of the
previous appointment / clinical recommendation over an appropriate time frame. There is a significant capacity
issue to processing the review of the numbers and limited capacity to undertake risk stratification of the patients on
a follow up list

Impact:

Patients wait for extended periods of time without follow up review and / or we do not discharge patients in a timely
manner back to primary care. This can result in a poor patient experience, a detrimental affect on their recovery or
long-term management and delayed diagnosis or treatment leading to avoidable harm.

Scoring

Quality reduced from C5 x L3 to C4 x L3=12

Other domains safety C4 x L1 = 4, Reputational C2 x L3 = 6, Business C3 x L3 = 9, Finance C4 x L3 = 12

Evidence of scoring

• 6 incidents

• 12 linked risks

Key Controls
 Speciality specific review administratively of patients (i.e. clearance of duplicates) (administrative validation) Speciality specific clinical review of patients (clinical validation) Utilisation of existing capacity to support long waiting follow up patients Weekly review at Check and Challenge meeting with each service line, with specific focus on the three specialties Do Not Breach DNB (or DNC) functionality within the report for clinical colleagues to use with 'urgent' patients. Use of telephone follow up for patients - where clinically appropriate Additional capacity (non-recurrent) for Ophthalmology to be reviewed post C-19 Adoption of virtual approaches to mitigate risk in patient volumes in key specialties Review of % over breach report with validated administratively and clinically the values Each speciality to formulate plan and to self-determine trajectory. Services supporting review where possible if clinical teams are working whilst self-isolating.
Review at weekly Check and Challenge PTL meeting, with a focus that has demonstrated significant improvement. Focus continues of clearing the longest waiting patients.

- Some very specific speciality areas require additional capacity to see patients.
- Raised at Tri to Tri and Divisional Boards (Surgery; Medicine; W&C & D&S)

Actions

Establish a risk review meeting

C2628COO

Risk Lead: Qadar Zada Executive Sponsor Qadar Zada

Comment: Systems are well managed to reduce the risk to the patient and organisation. Statutory score reduced.

Inherent Risk

The risk of poor patient experience and poorer outcomes where there is a breach of the 18 week wait from referral to treatment due to a backlog of patients.

Cause

During C-19 the approach has been to treat in Clinical Urgency order and to review patients who were booked as new patients and those with a pathway under review. Whilst services have been reinstated as part of recovery, each service has a significant backlog which means patients are not managed within 18 weeks.

Impact & Effect

Effect:

• Failure to offer appointments in a timely manner, poor patient experience and potential risk of deterioration. **Impact:**

- Intervention by Regulator
- Impact on Patient Experience.
- Potential patient harm.
- Impact on Trust Reputation.
- Failure to meet the National Performance Standards for RTT.

Scoring

Statutory reduced from C4 x L4+ 16 to C3 x L3 = 9, Finance score C4 x L3 = 12 now not scored

vidence of scoring
7 linked risks
Cey Controls
 Monitoring by clinical urgency and prioritisation is in place Additional capacity is being sought for each specialty Weekly review of PTL by the COO Monthly oversight by Improvement Board, led by CEO
•
 Don't have sufficient capacity to reduce the backlog from the pandemic at a sufficient pace. Reduced available of the Independent Sector. High levels of medically optimised for discharge patients occupying bed base.
ctions
All complete

4.0 RISKS CLOSED ON THE TRR

None

Ref	Inherent Bisk	Controls in place	Action / Mitigation	Division	Highest Scoring Domain	Consequence	Likelihood	Current Score	Current	Executive Lead title	Title of Strategic Group	Title of Operational Group	If other, please specify name Title of Assurance Committee /	Date Risk to be reviewed Operational Lead for Risk	Annroval statur
Rei	ninerent Kisk	Support being offered by Quality	undertake review of ANSCO	Division	Highest scoring bomain	Consequence	Eikeimood	current score	current	Executive cead true	The of Scategic Group	The of operational Group	of Operational Group Board	by Operational cear for Kisk	Approval status
WC38450bs	Risk of first trimester screening offer being missed (if dating scan occurs after 14+1 weeks gestational window for screening. Jeffcuting patient pregnancy options and care pathway.	Assurance and Imms team. USS manager has a staffing/workforce plan to address sonography workforce challenges Number of women who miss FTCS are being monitored and tracked to ensure	hours audit bookings review job plans create newsletter review of admin hours fetal medicine team meetings review booking system	Diagnostics and Specialties, Women's and Children's	Quality	Major (4)	Likely - Weekly (4)	16	15 - 25 Extreme risk	Chief Nurse				31/05/2023 Maxwell, Sue	Trust Risk Register
C3963	Risk of increased harm, breach in regulations, distress and poor quality experience to patients, staff and visitors when boarding patients in wards.	Ward Boarding criteria in SOP to ensure unsuitable patients are not boarded Risk Acessments completed for all wards Consultation has taken place with wards Weekly Boarding Meeting and Matrons Boarding group led by Director for Quality and Stety	weekly boarding meetings being held- end date to be reviewed in April 2023 Simple discharge group to be commenced and discharge processes to be reviewed Develop action plan Quality Summit on corridor care	Corporate, Diagnostics and Specialities, Gloucestershire Managed Services, Medical, Surgical, Women's and Children's	Quality	Moderate (3)	Almost certain - Daily (5)	15	15 - 25 Extreme risk		Divisional Board - Corporate / DOG, Divisional Board - D & S, Divisional Board - Medical, Divisional Board - Surgery, Divisional Board - W & C, Emergency Care Delivery Group, Quality Delivery Group, Risk Management Group	Clinical Safety Effectiveness and Improvement Group, Emergency Care Operational Group, Fire Safety, GMS Health and Safety Committee, Health and Weilbeing Group, Patient Experience Group, Patient Flow Steering Group, Quality and Safety Systems Group, Staff Experience and Improvement	Emergency Care Board, Executive Management Tram, Quality and Performance Committee, Trast Board, Trust Leadership Team	30/06/2023 Seaton, Andrew	Trust Risk Register
D&52404CHaem	Risk of reduced safety as a result of inability to effectively monitor patients: receiving hearentalogy trastment and assessment in outpatients due to a lack of Medical capacity and increased workload.	Business case to address workload growth with permanent staffing agreed Update March 2020 - Complete redesign and restructure of outpatient service with disease specific clinics to address efficiency now in	recruitment incentive requirements to PODDG Develop a business case for non-medical prescriber to help with clinics Division to explore whether other Trusts can take some	Diagnostics and Specialties	Safety	Major (4)	Likely - Weekly (4)	16	15 - 25 Extreme risk	Executive Director for Safety	Divisional Board - D & S. People and OD Delivery Group, Quality Delivery Group	OHPCLI Board	People and DD Committee, Quality and Performance Committee	18/07/2023 Johny, Asha	Trust Risk Register
C1437P00	The risk of being unable to recruit and retain sufficient suitably qualified clinical staff including - Medical & Denia), Registered Wurste & Midwives and AHP professionals, thereby impacting on the delivery of the Trust's strategic objectives.	Trust Workforce Planning include as part of the Trust Business Planning Cycle template.	Implementing Recruitment and Retention action plans ACP Business Case Multiple Recruitment and Retention Actions Workforce Planning Review 2022 Person-centred career (plans on page) Establish Task and Finish Group for Radiographer Vacancies	Diagnostics and Specialties, Medical, Surgical, Women's and Children's	Workforce	Major (4)	Almost certain - Daily (5)	20	15 - 25 Extreme risk	Director for People & OD	People and OD Delivery Group	Recruitment Strategy Group	People and OD Committee	31/05/2023 Daniels, Shirley	Trust Risk Register
52976BIMA	The risk of breaching of national breast screening targets due to a shortage of specialist Doctors in breast imaging.	staff. Have reduced screening numbers identify what other hoopstals are doing given national horting of Breast Radiologist - is breast radiology reporting going to be centralized as unable to outsource this. Transferred Symphomatic to Surgery 2.WTE pp 11. VTE Laves then further clinics will be cancelled and wait time and breaches will increas for patients. Unable to prioritis patients as patients are similar.	neeting with HB to progress replacement of tatfin Breast screening Arrange meeting to discuss with Lead Executive Develop escalation process for when Breast Radiologist is not available to provide cervice Discuss the possible set up of national records ac enter widen recruitment net to agencies using Trust agreed subolier liabilit	s Diagnostics and Specialties, Surgical	Quality	Major (4)	Likely - Weekly (4)	16	15 - 25 Extreme risk	Medical Director	Quality Delivery Group, Screening Performance Committee, Trust Health and Safety Committee	Radiation Safety Committee	People and GD Committee, Guality and Performance Committee	06/03/2023 Hunt, Richard	Trust Risk Register
D&S3558PharmEquip	The risk of breakdown of air handling unit (due to age)leading to poorer patient outcomes for oncology and parenteral nutrition patients. The risk of loss of service and that that	Planned preventative maintenance by GMS Outsourcing for some products in place which would reduce impact somewhat however this is not reliable due to	Liaise with GMS AHU motors report of AHU status check on chiller at weekend:	Diagnostics and Specialties, Gloucestershire Managed Services	Safety	Moderate (3)	Likely - Weekly (4)	12	8 -12 High risk		Divisional Board - D & S	Medicines Optimisation Committee	Cancer Services Management Board	02/06/2023 White, Amanda	Trust Risk Register
M3682Emer	The risk of death, serious harm or poor patient outcome due to delayed assessment and treatment as a result op poor patient flow in the Emergency Department.	Since October, the D team has implemented averal changes to processes in order to mitigate the impact on the department when there is no admitting capacity. This includes: Revised roles and responsibilities of lay volce in the ED Reconfigured Patient Safety Huddles S times a day Reconfigured ED ayout, bringing cohort area closer to Titstop and Ambulance bay - Recruid agency parametics to staff fooht area and release SWAST crease	Submit workforce paper to Exec COO Ensure meeting to discuss ICS risks is re-established and risk M3682 is discussed	Medical	Safety	Catastrophic (5)	Likely - Weekly (4)	20	15 - 25 Extreme risk	Medical Director	Divisional Board - Medical	Unscheduled Care Leaders Group	Quality and Performance Committee, Triat Leadership Team	31,01/2023 Barnes, Chester	Trust Risk Register
D&53743CHaem	The risk of failing to deliver the necessary support to the Laboratory due to insufficient staffing levels and lack of appropriate skill sets, leading to a delay to diagnosis or treatment within the clinical service and harm to the patient.	Provision of consultant for 1 day a week Increase in turn around time for film	Consultant to start in July 2022	Diagnostics and Specialties	Quality	Moderate (3)	Almost certain - Daily (5)	15	15 - 25 Extreme risk	Medical Director		OHPCLI Board		19/06/2023 Johny, Asha	Trust Risk Register
C3930 S&T 6&F	The risk of first-caused by Hilbarn battery charges afficing the safety of a low, hog anticularly afficing ave environment. Risk of standary branch environment. Risk of standary branch from first Serveq/HSL/CSC	Some of the units are placed in fire- rated hazard rooms.	To rever hazard rooms with clinical assass and Pre- tam. The aimmable scattering of the aimmable scattering of the aimmable scattering of the scattering of the scattering of the scattering of the clinical scattering of the scattering of the clinical scattering of the scattering of accentance of the accentance half of accentance and the scattering of the scattering of the scattering of the scattering of scattering of the scattering of scattering	Managed Services, Medical,	Satutory	Catastrophic (5)	Possible - Mounthy (3)	15	al - 25 damana na		na Silay Constitution Grago, Rak Management Grago, Tout Isaath and Safety Convention	Fire Safety	Other	30/56/2023 Turner, Bernie	True Itali Registe

63767000	The risk of harm to patients and staff due to being unable to discharge patients from the Trust.	Clinical review and prioritization Orward care team in place supporting discharge Prioritization of end of life patients Currently GHT CHC process is reliant on ward staff to complete a number of the stages. OCT and SPC support where they are able, but there is not a constant provision of resource.	of concern	Ambulance Trust, Corporate, Diagnostics and Specialties, GP Services / NHS England, Gioucestershire Health and Care NHS Foundation Trust, Medical, Surgical, Women's and Children's	Quality	Major (4)	Likely - Weekly (4) : :	6 15 - 25 Extreme risk	ωο				Executive Management Team, Quality and Performance Committee	12/06/2023	Zada, Qadar	Trust Risk Register
CZ689N	The risk of harm to patients as a result of fails	6: Falls presention champions an work 7-20 in monitorie of an operation of the Comparison of the second operation of the Second operation operation of the second operation operation of the Second operation	ratio on PF at decommentation property W158484 discuss contents w158484 discuss contents discuss and the second discuss and the second discuss and the second discuss and the second discuss and the second following second and attend ways of second discuss and the second discus and the second discuss and the second discuss and t	Suggests and Secondities, Markani Surges) Women's and Children's	Safety	Major (4)	Possible - Monthly (3)	2 1 - 12 High má	Director of Quality and Chie Nurse	Ovecanal Board - Corporate / COC, Quality Delivery Group	Other	Fails and Pressure Ulcers Group	Guality and Performance Committee, Trust Leadership Team	16/05/2023	Bradey, Graig	Tuel Rik Register
C1850NSafe	visitors in the event of an adolescent 12 18yrs presenting with significant emotional dysregulation, potentially self harming and violent behaviour	 risk assessed and adjusted to make the area safer for self harming patients with agreed protocols. Relevant extra staff including RMN's 	Develop Intensive Intervention programme Escalation of risk to Mental Health County Partnership Escaled to CCG	Medical, Surgical, Women's and Children's	Safety	Moderate (3)	Likely - Weekly (4)	2 8 - 12 High risk	Interim Director of Quality and Chief Nurse	Divisional Board - Corporate / DOG, Divisional Board - W & C, Quality Delivery Group, Safeguarding Strategic Group	Safeguarding Adults Operational Group, Safeguarding Children Operational Group / Board		Quality and Performance Committee, Trust Board, Trust Leadership Team	30/06/2023	Freebrey, Clare	Trust Risk Register
C3084	The risk of inadequate quality and safety management as GHFT relies on the daily use of outdated dectronic systems for compliance, reporting, analysis and assurance. Outdated systems include those used for Policy, Safety, Incidents, Risks, Alerts, Audits, Inspections, Claims, Compliants,	Governance process Reporting structure Patient safety and H&S advisors monitoring the system daily Monthly performance reports on new, overdue risks, partially completed risks, uncontrolled risks and overdue actions etr.	Prepare a business case for upgrade / replacement of DATIX Arrange demonstration of DATIX and Ulysis test risk module Weekly meeting and action plan for DATIX Cloud	Corporate, Diagnostics and Specialities, Gloucestershire Managed Services, Medical, Surgical, Women's and Children's	Quality	Moderate (3)	Almost certain - Daily (5)	5 15 - 25 Extreme risk	Director of People and OD	Divisional Board - Corporate / DOG, Finance and Digital Committee, Trust Health and Safety Committee	Quality and Safety Systems Group		Finance and Digital Committee, Quality and Performance Committee, Trust Leadership Team	06/06/2023	Troake, Lee	Trust Risk Register
C1945ATTW		 Lodoco base weeks protoco, addenie, base terminarius hanzing pathway, documentation and training pathway, documentation and training (19), 50% handi add MATS score, Waterlow (19), 50% handi add (19), 50% handi add	1. To create a rolling action to include pressure provides to include pressure provides the includes the pressure provides and the includes the pressure provides and the includes the includes the pressure from includents with an automa meetings, presentate and quality meetings, threat with a second pressure includes the includes the includest pressure includest press	Diagnostics and Specialities, Medical, Surgical, Venemi's and	Safety	Major (4)	Possible - Monthy (1)	e -12 hegh má	Director of Quality and Dire	Dividend Boyd - Carpone /	Cincal Stely Effortuness and		Quality and Performance Committee, Trust Leadership	05/05/2023	Bradey, Crajg	

				-							1				
		available for all at risk of poor nutrition.	Review pressure ulcer care for patients attending dilysis	Children's							and a second sec	Team			
		place Trust wide throughout the	on ward 7a Proide training to 5b in the	4											
		patients journey - from ED to DWA once assessment suggests patient's skin	use of cavilon advance +	1											
		may be at risk.	Provide training to ward on completion of 1st hour												
1		5. Trustwide rapid learning from the most serious pressure ulcers, RCAs	priorities	1											
1		completed within 72 hours and	Provide training to AMU GRH on completion of first	1											
		reviewed at the weekly Preventing Harm Improvement Hub.	hour priorities and staff												
		mann mprovenient ride.	signage sheet to be completed												
			Bespoke training to DCC												
			staff for categorisation of pressure ulcers												
			Bespoke training to ward 4a												
			to include 1st hour priorities												
			produce training document												
			on wound measurements for Rendcomb												
			The provision of RCA support/training for TV												
			issues to be take to pressure												
			ulcer council Work with Knightshridge to	-											
			support staff TVN training												
			Bespoke training in management of pressure												
1			management of pressure ulcer (revention on ward 7a TVN to d/w TVN lead	4											
1			regarding use of share care	1											
			nathway in regards to FPR	4											
			Implement training programme in management												
1			of patient pressure ulcers in FD	1											
			Ward 7a W170891 training with HCA's to allow them to]											
			assist registered nurses with												
1			assessing patient skin and documenting on EPR	1											
			Review performance and		1										
1			advise on improvement Review service schedule	1											
1		Air conditioning installed in some	A full risk assessment should be completed in terms of	1											
	The risk of non-compliance with statutory requirements to the control	laboratory (although not adequate). Desktop and floor-standing fans used in	the future potential risk to												
	the ambient air temperature in the	some areas Quality control procedures for lab	the service if the temperature control within												
D&S2517PathEquip	Pathology Laboratories. Failure to comply could lead to equipment and	analysis	the laboratories is not	Diagnostics and Specialties, Gloucestershire Managed	Statutory	Major (4)	Possible - Monthly (3)	12	8 -12 High risk	Estates and Strategy	Divisional Board - D & S Pathology Management Boa	rd	31/05/2023	Brown, Sarah	Trust Risk Register
	sample failure, the suspension of	Temperature monitoring systems Temperature alarm for body store	addressed A business case should be	Services											
	pathology laboratory services at GHT and the loss of UKAS accreditation.	Contingency plan is to transfer work to	put forward with the risk												
		another laboratory in the event of total loss of service, such as to North Bristol	assessment and should be put forward as a key priority												
			for the service and division as part of the planning												
			rounds for 2019/20.												
		Daily review of staffing across the	Implement a rolling												
1	The risk of not having sufficient	service and reallocation of staff Twice daily MDT huddles to prioritise	program of recruitment. review band incentives to	1											
WC35360bs	midwives on duty to provide high quality care ensuring safety and	clinical workload Allocated 8a of the day allocated to	support staff to undertake	Women's and Children's	Workforce	Major (4)	Almost certain - Daily (5)	20	15 - 25 Extreme risk	Interim Chief Nurse	Divisional Board - W & C, People	People and OD Committee	30/06/2023	Stephens, Lisa	Trust Rick Register
	avoidable harm, including treatment	support flow and staffing/ activity	additional bank shifts as required.	comment a serve calling the S				20	and the second state	manning and Hurse	and OD Delivery Group	supported by Committee	30/00/2023		and the second se
	delays.	coordination. Patient flow and quality coordinator	staff consultation on call enhancement	1											
		(band 7) allocated on a daily basis Patient to staff ratio 1:4	discussion												
1			Complete CQC action plan Compliance with 90%	1											
1		Clinically ready to proceed patients only to be moved to the corridor and those awaiting discharge .	recovery plan Monies identified to	4											
1		awaiting discharge .	Increase staffing in	1											
1		Clear criteria in place (recorded on	increase numbers in	1											
		escalation ambulance policy)to ensure only low risk patients are placed in	Transfer Teams, increase												
1	The risk of patient deterioration, harm and poor patient experience when care	corridor.	throughput in AMIA. Upgrage risk to reflect ED	1	1.					Chief Nurse & Director of	Divisional Board - Medical, Emergency Care Operationa Emergency Care Delivery Group, Group, Patient Experience				
M2268Emer	is provided in the corridor during times	Patients that have been identified as at	corridor being used for frequently + liaise with Steve	Medical	Statutory	Major (4)	Likely - Weekly (4)	16	15 - 25 Extreme risk	Quality	Quality Delivery Group, Trust Group, Resuscitation and	and Performance Committee,	30/06/2023	Forrest, Matthew	Trust Risk Register
	of overcrowding in ED	risk of fall	Hams so get risk back on	1							Health and Safety Committee Deteriorating Patient Group				
1		Risk of absconding / wandering should	TRR audit form fo NIC re patients	-											
		not be placed in the corridor.	suitability	4											
		Patients with that cannot access the	Fire risk assessment Risk assessment of corridor	1											
		toilet facilities by chair or walking should not be placed in corridor.	care Review of SOP and	4											
		1. Temporary Staffing Service on site 7	escalation policy		l										
1		days per week.	To review and update relevant retention policies	1											
1		2. Twice daily staffing calls to identify shortfalls at 9am and 3pm between	Set up career guidance clinics for nursine staff	1											
1		Divisional Matron and Temporary Staffing team.	Review and update GHT job	1											
1	The risk of patient deterioration, poor patient experience, poor compliance	3. Out of hours senior nurse covers	opportunities website Support staff wellbing and	1											
1	with standard operating procedures	Director of Nursing on call for support to all wards and departments and	staff engagment Assist with implementing	4							Divisional Board - Corporate /	People and OD Committee,			
C3034N	(high reliability)and reduce patient flow as a result of registered nurse	approval of agency staffing shifts.	RePAIR priorities for GHFT	Medical, Surgical	Safety	Major (4)	Almost certain - Daily (5)	20	15 - 25 Extreme risk	Director of Quality and Chie Nurse	f DDG, People and OD Delivery Recruitment Strategy Group Group, Quality Delivery Group, Vacancy Control Panel	Committee, Trust Leadership	01/04/2023	Holdaway, Matt	Trust Risk Register
1	vacancies within adult inpatient areas	 Band 7 cover across both sites on Saturday and Sunday to manage 	and the wider ICS Devise an action plan for	1							Recruitment Strategy Group	Team			
	at Gloucestershire Royal Hospital and Cheltenham General Hospital.	staffing and escalate concerns	NHSi Retention programme -	-											
		5. Safe care live completed across wards 3 times daily shift by shift of	cohort 5 Trustwide support and	1											
		ward acuity and dependency, reviewed shift by shift by divisional senior nurses.	Implementation of BAME												
1		Master Vendor Agreement for	Devise a strategy for	1											
	-	Agency Nurses with agreed KPI's Booking systems/processes:	International recruitment COVID T&F Group to		1						+ + + + + + + + + + + + + + + + + + + +				
C3295C00C0VID	The risk of patients experiencing harm through extended wait times for both	Two systems were implemented in response to the covid 19 pandemic	develop Recovery Plan to minimise harm	Corporate	Safety	Major (4)	Possible - Monthly (3)	17	8 -12 High risk	coo	Divisional Board - Corporate /	Quality and Performance Committee, Trust Leadership	10/04/2023	Zada. Qadar	Trust Risk Register
	through extended wait times for both diagnosis and treatment	(1) The first being that a CAS system	To resolve outstanding areas	5			· · · · · · · · · · · · · · · · · · ·	12			DOG, Quality Delivery Group	Team	10/04/1023	, -(avies	in the second second
	-	was implemented for all New Referrals.	of concern Map current process		1						<u> </u>				
			Upload sample CHC forms	1											
1			onto intranet site Solution for the digital	1											
			storage and completion of national documents for												
1					1	1	1				1				
		Follow up by staff to pursue suitable	application for CHC funding	1	1	l .	1 1				1 1		1		

1	1			7	i.	1					1	1 1	i.	ı.	l.	
C3876EOL	The risk of reduced quality of care for dying patients due being unable to discharge to a place of their choice and dying within hospital.	arrangements for patient choosing to EoL in community. Specialist Palliative Care working with individual cases with evidence, for these patients, they get home more quickly.	Develop a systemwide MDT to expediate EoL Discharges Obtain robust data set Flow chart for roles and responabilities for rapid discharge erocess Resource checklist for rapid	Ambulance Trust, Diagnostics and Specialities, Gloucestershire Health and Care NHS Foundation Trust, Medical, Surgical, Women's and Children's	Quality	Major (4)	Likely - Weekly (4)	16	15 - 25 Extreme risk	Chief Nurse and Executive Director for Quality	Quality Delivery Group	End of Life Quality Group	Trust Board	29/05/2023	White, Samantha	Trust Risk Register
		Ongoing education on NEWS2 to	discharee Develop outcome spreadsheet for rapid discharee MDT Regualr meeting with CHC leads Job description review Monthiv Audits of NEWS2.	-												
C2819N	The risk of serious harm to the deteriorating patient as a consequence of inconsistent use of NEWS2 which may result in the risk of failure to recognise, plan and deliver appropriate urgent care needs	nursing, medical staff, AHPs etc o E-learning package o Mandatory training o Induction training o Targeted training to specific staff groups, Band 2, Preceptorship and 'Water Safety Group in place (monthi	Assessing completeness, accuracy and evidence of escalation. Feeding back to ward teams Development of an Improvement Programme. Y review of water safety	Diagnostics and Specialties, Medical, Surgical, Women's and Children's	Safety	Major (4)	Possible - Monthly (3)	12	8 -12 High risk	Director of Quality and Chie Nurse	f Bigital Care Board, Divisional Board - Corporate / DDG, Quality Delivery Group	Clinical Systems Safety Group, Resuscitation and Deteniorating Patient Group	Quality and Performance Committee, Trust Leadership Team	01/08/2023	Foo, Andrew	Trust Risk Register
C39418FD	The risk of severe patient harm due to an inefficience water safety programme Collection and energy of the safety of the Globacter shife Royal Incylinals	meetings) Varias distriction (10 - sporoed and Annual water suits by external Annual water suits by external Annual water suits by external Annual water suits by a suits approval, a progress and 2 requires approval, a progress and 2 requires And a place creates for staff particules - Suit and a suits and a suits approval, a progress and 2 requires - Suits and suits devices in today de- - SUP creates for staff particules - SUP creates for staff p	policy training records ensure flushing undertaken In apath area To provide list of outlets To provide list of outlets Formalised process to prioritise augmented care flushing To create staff engagement methods for water allety of one of the staff engagement methods for water allety data areas augmented care areas augmented care areas augmented resting Averting ward Semore sensors	Corporate, Dagnostics and Secularities, Glouceshruhre Managad Sankos, Medical, Janged	Statutory	Major (4)	Possible - Monthly (3)	22	8.42 Hgh ruk		Dation and Partilities Committee, Statuse and Facilities Contract Management Group, Infection Control Committee	Water Action Group	GMS Baard, Qualty and Performance Committee, Trust Board	30/04/2023	Turner, Bernie	Tout Risk Register
D&S3103Path	The risk of total shutdown of the Chem Path laboratory service on the GRH site due to ambient temperatures exceeding the operating temperature window of the instrumentation.	Air conditioning installed in some laboratory areas but not adequate. Cooler units installed to mitigate the increase in temperature during the summer period (now removed). *UPDATE* Cooler units now reinstaller	Develop draft business case for additional cooling Submit business case for additional cooling based on survey conducted by Capita Rent portable A/C units for inheastance		Statutory	Major (4)	Likely - Weekly (4)	16	15 - 25 Extreme risk	Estates and Strategy	Divisional Board - D & S, Estates and Facilities Committee, Quality Delivery Group	Pathology Management Board	Finance and Digital Committee, Quality and Performance Committee	12/04/2023	Rees, Linford	Trust Risk Register
C2803P00	The risk that staff morale, productivity and team contains are ended by significant extension elevents, which in significant extension elevens, which in play battisticitor, collegase wellbeing, and staff reference.	place, with 1.6 WTE Psychology Link Workers appointed for 23 months. 1 year fixed term 0.3 Resilience Trainer appointed. Compassionate Leadership training rolled out and all leaders/managers	Teeding into SPIG Review Saff Survey results. EDV/Cutural Improvement EDV/Cutural Improvement of DRVC and staff survey Dropposed to address health- wellbrains concerne. J a vO Specialist (fined to 2 vO Specialist (fined to 2 vO Specialist (fined to other address health- other address health- other address health- other address health- other address health- staff (nagegement and Internal Communications Internal Communications)	Carporate, Dagnostics and Speciality, Modical, Surgical, Women's and Children's	Workfarce	Major (4)	Likely - Weekly (4)	10	13 - 35 Datementak	Director for People & OD	People and GD Delivery Group	Staff Experience and Improvement Group	People and GD Committee	02/06/2023	Hopowell, Abigail	Trust Rat Register
F3806	The risk that the organisation is not able to manage resources within delegated budgets.	The controls that are in place to prevent the risk materialising are -sustainability programme Annual budget planning - Monthly System review and NHSEI Returns -Monthly Management Accounts including detailed forecasts	Development of Divisional Recovery Plan Performance Management of Delivery of Recovery Plans Financial Recovery Plan developed and reported to Finance & Digital Committee	Corporate	Finance	Major (4)	Likely - Weekly (4)	16	15 - 25 Extreme risk	Karen Johnson	Finance and Digital Committee		Executive Management Team, Finance and Digital Committee, Trust Board, Trust Leadership Team	26/05/2023	Johnson, Karen	Trust Risk Register
534241h	The risk to business interruption of theaters due to failure of vanishions of an intert statutory required number of air changes.	Annual Verification of theatre verification. Molecular and Politication to allow maintenance to that place External contraction (Schum to allow maintenance to take place External contraction of patients in the event prioritisation of patients in the event theatres infection control meeting	When in the assessment These is and the assessment these is and the assessment and verification of These is and verification of These is and verification of these is eventiation needs and assessment the assessment of assessment participation and eventianeous participation and eventianeous participation and eventianeous participation and assessment associated with focus of the answer of assessment the associated with focus of the assessment of the assessment associated with focus of the assessment the associated with focus of the assessment of the assessment the associated with focus of the assessment of the assessment the associated with focus of the assessment of the assessment associated with focus of the assessment of the assessment associated with assessment associated with assess associated with associated associated with as	Glocalitable Managed Services, Surgeal	Business	Major (4)	Likely - Weekly (4)	24	31 - 23 latrone nuk	Extates and Strategy	Civisional Based - Surgery, Finance and Digital Committee		Quality and Performance Committee, Trust Leadenship Team	30/04/2023	Dobb, Michael	Trust field Register

			arrange replacement valve and acurator for air handling unit TH1]												
			reinstate quarterly ventilation meetinas To provide comprehensive update on theatre ventilation Review of infections in	-												
C2667NIC	The risk to patient safety and quality of care and/or outcomes as a result of hospital acquired C .difficile infection.	Annual programme of infection control in place Annual programme of antimicrobial stewardship in place A. Action plan to improve cleaning together with GMS 4. C.Diff reduction action plan in place	Theatre 7 1. Delivery of the detailed action plan, developed and reviewed by the Infection Control Committee. The plan focusses on reducing potential contamination, improving management of patients with C.Diff, staff education and awareness, buildings and the envi	n Diagnostics and Specialties, Medical, Surgical, Women's and Children's	Safety	Major (4)	Possible - Monthly (3)	17	8 - 12 High risk	Director of Quality and Chief Nurse	Infection Control Committee		Quality and Performance Committee	30/06/2023	Bradley, Craig	Trust Risk Register
M2613Card	The risk to patient safety as a result of lab failure due to ageing imaging equipment within the Cardiac Laboratories, the service is at risk due to potential increased downtime and failure to secure replacement equipment.	Modular lab in place from Feb 2021 Maintenance was extended until April 2021 to cover repairs Service Line fully compliant with IRMS regulations are PCQC review Jan 20. Regular Dosimeter checking and radiation reporting.	This has been worked up at part of STP replace bid. Submission of cardiac cath lab case Procure Mobile cath lab Project manager to resolve	Gloucestershire Managed Services, Medical	Safety	Major (4)	Possible - Monthly (3)	12	8 - 12 High risk	Medical Director	Capital Control Group, Centre of Excellence Delivery Group, Divisional Board - Medical	Medical Devices Group, Medical Equipment Fund	Service Roview Meetings	26/05/2023	Matthews, Kelly	Trust Bisk Register
A2215Stroke	The risk to patient suffly due to delays in the accuse stroke patients attending date (D.)	Stock partners anorolog GHI ED Stock Damasager (JL) (Included tamas and officed Honological (Included tamas) passible in GHI and then transfer to the GHI and Lines (GHI and Ten transfer Honological (Included tamas) Monthly strate branch meetings to Regular freques SIMP data with Holdsch to Regular freques SIMP data with Holdsch to Regular freques to the State Honological Monthly strate branch meetings to Regular freques and brane you honological tamas when Hui complement states and the strategies of the Honological States and the strategies of the Honological Monthly strategies and brane you Honological tamas when Hui complement states and the strategies of the Honological states and the strategies of the Honological familiable the emergency tama from	Increase per alerts va AdMATE to ED Increase per alert from ED Streaming per per alert from ED Streaming per alert from ED Tergenet CF from ED Increase SSI service to 3/47 Recruitment to medical rules to increase SSI service to 3/47 Recruitment to medical rules to the trained particular services and ander rules and services Streke averness training of D trained to alert to SSI and and parts to SSI and	Medical	Selery	Moderate (3)	Likely - Weekly (4)	17	8 - 12 High ruš		Duksonal Bord - Medical, Binegany Can Delvey Group, Cashy Delvey Group			31/05/2023	Heller, Kate	Trait Bak Reptor
\$3481Obs	The risk of severe harm to patients requiring emergency obstetric surgery caused by an inability to meet a minimum staffing requirements when opening a second obstetric theatre. The risk of harm to the wellbeing of staff when working outside minimum staffing requirements.	theatres can attend (this prevents emergency surgery from taking place i theatres). Potentially second team from CGH to assist in main theatres to allow GRH theatre staff to attend obstetrics.	theatre staffing levels provide funding to allow recruitment of theatre staff Arrange meeting with Chief Midwife and BD 2nd Obstetric theatre paper	Surgical, Women's and Children's	Quality	Catastrophic (5)	Possible - Monthly (3)	15	15 - 25 Extreme risk		Divisional Board - Surgery	Theatres Collaborative		03/07/2023	Bali, Natalie	Trust Risk Register
N2353Diab	The risk to patient safety for inpatients with Dabetes whom will not receive the special incursigned to support averaged in the special structure and overall sub-optimal care provision.	Train support to emergency obtaints It enters stytem to base which is training daily shocing to firsty. 2010 Davies DSM whole in place to cover inpactient, culpatient, pump clinis and GDM. Silumind inpatient, dabetes service available Mondary. Friday providelty there forthy, address service available Mondary. Friday providelty in the forthy address service available Mondary. Friday providelty in the forthy address service available Mondary. Friday providelty in the forthy address service available Mondary. Friday providelty in the forthy address service available Mondary. Friday providelty in the forthy address service available Mondary. Friday providelty and GDM and Type and the cogets new provided the forthy address service available Mondary. Friday Service available for the forthy address available for the forthy addr	Gateway to TLT by 18 Aort1 Burniess case draft 2 to be submitted Burniess case draft 2 to be submitted Demand and Capacity mode for diabetes Laise with Steve Hams to raise this diabetes risk onto this diabetes risk onto this diabetes risk onto the laise with Steve Hams to raise this diabetes Recruitment events and Staff development oppurtunity to be 3054	Medical	Safety	Moderate (3)	Likely - Weekly (4)	12	8 - 12 High risk	Chief Nurse and Director of Quality	Divisional Beard - Medical, People and OD Delivery Group, Quality Delivery Group	Medical Workforce Productivity Board, Medicine: Optimization Committee, Patient Experience Group	Regile and OD Committee, Quality and Performance Committee, Trust Leadership Team	17/04/2023	Mani, Vinod	Trust Ruk Register
53337	patient experience on SAU for patients requiring admission to a ward	nvability aroom NUKVS 2 taken by nursing team 4hrly at least Escalation via site to obtain inpatient bid SOP with criteria for admission Referrat to Registrar/ ACR If patients deteriorate white waiting for assessment for patients with gold approval only saff visible within bay/ just outside of bay Tainee ACRs to review satisfiest	Works to change colorectal office on 5 at 0 bedded bay works in orchard centre to allow reflecation of colorectal office space on spin load assessment rooms for insattents 1-3 year strategy plan for SAU and sth floor Update SQP to reflect current situation	Surgical	Quality	Major (4)	Likely - Weekly (4)	16	15 - 25 Extreme risk	Director of Quality and Chief Nurse	Divisional Board - Surgery, Estates and Facilities Committee, Quality Delivery Group		Quality and Performance Committee	06/06/2023	iones, Lisa	Trust Rok Register
F2895	There is a risk the KS/ Trust is unable to secure sufficient (CDEL) capital and/or secure additional borrowing, to address critical digital, estate or equipment risks and/or deliver key strategic schemes, resulting in interruption in clinical services impacting on patient care and outcomes and overall Trust performance.	Board approved, risk assessed capit: plan including backlog maintenance items; Prioritisation and allocation of cyclical capital (and contingency capital) via MEF and Capital Control Group; 3. Capital funding issue and	I. Prioritisation of capital managed through the intolerable risks process for 2019/20 escalation to NHSI and system To ensure prioritisation of capital managed through the intolerable risks process for 2021/22	Corporate, Diagnostics and Specialities, Gloucestershire Managed Services, Medical, Surgical, Women's and Children's	Environmental	Major (4)	Likely - Weekly (4)	16	15 - 25 Extreme risk	Director of Finance	Capital Control Group, Digital Care Board, Divisional Board - Corporate / DOG, Estates and Facilities Contract Management Group, Infrastructure Project Board	Capital Replacement Group, Medical Equipment Fund	Executive Management Team, Trust Leadenship Team	30/06/2023	lohnson, Karen	Trust Risk Register

KEY ISSUES AND ASSURANCE REPORT Finance and Resources Committee, 27 April 2023 The Committee fulfilled its role as defined within its terms of reference. The reports received by the Committee and the levels of assurance are set out below. Minutes of the meeting are available. **Items rated Red** Actions/Outcome Item Rationale for rating None. **Items rated Amber** Item **Rationale for rating** Actions/Outcome Financial The M12 financial position was a surplus of £51k which was £51k The Committee received the report as a Performance favourable to plan. This was the position after adjusting for source of assurance that the financial position was understood. Report donated assets. Finance All ICS systems were required to resubmit 2023/24 operational The Committee supported the proposed Annual Plan plans on 4 May. Activity and trajectory plans for 30 March changes to virtual ward capacity and submission were approved previously by FRC. Four Metrics were patients with no criteria to reside (NCTR). being considered for revision from the submission completed in Further consideration would be given to potential changes in the planned Referral March. to Treatment (RTT) waiting list and echo activity. The Committee supported virtual approval of any changes from the previously agreed position, due to the submission deadline of 4 May. The report would be received at Board of Directors to approve amendments. Year end position The pre-audit M12 position for the ICS was a £102k revenue The Committee noted the year end position and proposal for surplus and a small surplus of £27k on Capital. This was in line and the progress around the approach to risk share with expectations and included potential costs of the band 2 - 3risk share for 23/24. pay review across the system The Committee supported the approach to approach risk share within the system during 23/24. Financial The Financial Sustainability Programme gap, before addition of A system away day with ICB colleagues was Sustainability recovery actions, was £2.8m. In month, the gap to the full year due to take place and the Committee target of £13.2m had reduced by £0.1m. Progress had been made agreed that it would receive the ICS Savings Report in identifying savings for 23-24. Work continued to drive forward Plan. and stretch the identified divisional and cross-cutting A separate productivity update was being workstreams. developed, which would be presented to the Committee. Capital Key points were noted as follows: The Committee noted the M12 capital Programme The Trust had submitted a gross capital expenditure plan for position. Report the 22-23 financial year totalling £67.1m. There had been £14.6m of additional capital approved and a reduction in expected in-year donations of £0.6m, bringing this up to £65.7m. At the end of March (M12), excluding IFRS 16 capital, the Trust had goods delivered, works done or services received to the value of £66.1m and the Trust delivered £17.5m of non-IFRS 16 capital in month. The Trust finished £3k under the agreed position and the Committee congratulated colleagues on this achievement. Digital The Committee received a review of the Digital Transformation The update was noted. Transformation Programme projects that had been delivered during 2022-23, Report broken down by projects within the four main work areas. An assessment of the Trusts position against HIMMS was being undertaken. **Items Rated Green**

Assurance Key			
Rating	Level of Assurance		
Green	Assured – there are no gaps.		
Amber	Partially assured - there are gaps in assurance but we are assured appropriate plans are in place to address these.		
Red	Not assured - there are significant gaps in assurance and we are not assured as to the adequacy of action plans.		

None Items not Rated Digital Risk Register ICS Forward Plan – Draf Investments Case Philips PACS system rem	Terms of Reference	Commercial	l and Innovation Review Group
Digital Risk Register ICS Forward Plan – Draf Investments Case		Commercial	and Innovation Review Group
ICS Forward Plan – Draf Investments Case		Commercial	and Innovation Review Group
Investments Case	it l		
Case			
Philips PACS system ren	Comments	Approval	Actions
	The Committee approved the renewal of the Philips PACS managed service agreement at a total cost of £2,968,431 for a four-year term commencing 1 st June 2023. This represents a saving compared to the current charge of £869,309 over the four years (numbers exclude VAT).	Approved	None
TIFF Orthopaedic Theat Procurement	The Committee supported the project but agreed that further clarity on defining the scope was required before moving forward.	Not approved	The report would be rescheduled for FRC and potentially the Capital Review Group.
Impact on Board Ass			

SR12: Cyber Security

The Committee discussed the high-risk areas of cyber security and considered whether the risk score should be raised. This would be reflected in the risk at May's meeting.

KEY ISSUES AND ASSURANCE REPORT Finance and Resources Committee, 30 March 2023

The Committee fulfilled its role as defined within its terms of reference. The reports received by the Committee and the levels of assurance are set out below. Minutes of the meeting are available.

Items rated Red						
Item	Rationale for rating	Actions/Outcome				
None						
Items rated Ambe	er					
Item	Rationale for rating	Actions/Outcome				
Planning and Budget Setting - sign off	The Trust had worked with ICS partners to develop system and organisational level plans for 2023/24. The system was in a good place and the South West was in the best place across the country with regard to planning. The draft submission for 2023/24 showed an overall system gap of c£36m with a Trust gap of c£14m. The underlying recurrent deficit position of c£37m for 2023/24 were noted. The Committee noted that 79% of budgets had been signed off.	The committee approved the 2023/24 financial plan position for both capital and revenue for the Trust, and noted the wider system position. A further update on budget sign off would be provided in the April report.				
Operational Planning	Information on activity and performance, urgent and emergency care capacity, investment, finance and workforce for 2023/24 was presented. The plan had been collaboratively developed by system partners and reflected the 2023/24 priorities for the ICS in line with the 2023/24 operational planning guidance.	The Committee approved the plan.				
Financial Performance Report	The M11 financial position was a surplus of £1.5m which was £2.7m adverse to plan (£1.5m after adjusting for donated assets). The in-month position was £9.9m surplus which was £9.7m favourable to plan. Productivity remained challenged.	The Committee received the report as a source of assurance that the financial position was understood.				
Financial Sustainability Report	The Financial Sustainability Programme gap, before addition of recovery actions, was £2.9m; this was projected to reduce to £1.6m, with additional forecasted recovery actions. The gap to the full year target of £13.2m had reduced by £0.3m. Progress had been made in identifying savings for 23-24.	Work continued to drive forward and stretch the identified divisional and cross- cutting workstreams. Meetings were taking place with GHC and ICB colleagues and plans to generate new ideas with indicative savings continued to be developed.				
Capital Programme Report	 Key points were noted as follows: The Trust had submitted a gross capital expenditure plan for the 22-23 financial year totalling £67.1m. There had been £14.1m of additional capital approved and a reduction in expected in-year donations of £0.9m, bringing this up to £64.9m. At the end of February (M11), excluding IFRS 16 capital, the Trust had goods delivered, works done or services received to the value of £68.5m, leaving £16.3m of non-IFRS 16 capital to deliver in March. 	The Committee noted the M11 capital position detailed within the report and asked to be provided with an update before the next meeting.				
Contract Management Group Exception Report	The Committee received assurance of the robust management of the Estates and Facilities contract between GMS and GHFT, including monitoring of KPIs, particularly discussing progress against water testing and capital schemes slippage.	Availability of national funding would be investigated to enable full compliance with water safety standards. The Committee would receive an update on backlog funding prioritisation.				
Corporate SLA Performance	GMS worked on a 15-year lease expiring on 31 March 2033. In addition to the provision of services by GMS to GHFT, the contract covered the provision of a number of Corporate Services to GMS. Following a review by PwC the Committee was asked to determine the preferred way forward.	The Committee agreed to pursue option two, with a two-step approach detailed within the report.				
GMS Budget	The GMS Financial Budget proposal for 2023/24 was received. This was based on GMS receiving a Unitary Charge of £68,483k for	The committee approved the GMS Financial Budget for 2023-24, recognising				
	Assurance Key					

Rating	Level of Assurance
Green	Assured – there are no gaps.
Amber	Partially assured - there are gaps in assurance but we are assured appropriate plans are in place to address these.
Red	Not assured - there are significant gaps in assurance and we are not assured as to the adequacy of action plans.

Approval £1.00_000, based on projected performance, allowing for risk, this needed to be added to the dividend payment, which totalied £1.409,000. SW reported that should the dividend fund vary adjustments would be required. payment of £1.409,000. National Cleaning A third-party report, along with internal analysis of productivity Band 2 and 3 respectively Staff would be required to meet the standards. GMS Domestic services had implemented the new standards across 18 ares/wards and intended to complete a minimum of a further 130 in the next 12 months. GMS had developed an implementation part and a scross the payment with reference to complete a minimum of a further 130 in the next 12 months. An update would be taken to the next Ris margement Group, with an update to the next Committee meeting. GMS KIAR Safety inspections had highlighted known issues across the norgenisation, including damaged fire doors. vould be convered. An update would be taken to the next Ris margement Group, with an update to the next Committee meeting. GMS Recruitment and Retention The Committee received a report which identified the challenges, Board was fully sighted on the work being undertaken. None. Retention Manual Review of Estates Return Information Collection (ERIC) Estates Risk Register Rodd Sproval : Fresh Food (Meat) Approval for the primary term six (6) Approval Actions GMS Food Approval: Fresh Food (Meat) Midland Foods Limited (Registered Company No. 20395742) as the besty rice, E34,6116.44		£1,926k in co	f for GMS to deliver the forecast outturn Dividend of onsideration of pay and non-pay costs of £68,784k and ery of financial sustainability of £1,331k in year.	enable GMS requiremen	and investment necessary to 5 to continue to deliver on the ts of the OHFA (Operated Facilities Agreement) for the	
Standards concluded an increase of 49 WTE Band A, and 8 WTE Band B1 (Afc Band 2 and 3 respectively) staff would be required to meet the standards. GMS Domestic services had implemented the new standards. GMS Domestic services had implemented the new standards across 18 areas/wards and intended to complete a minimum of a further 130 in the next 12 months. Ihan with the objective of achieving NSC, I the end of financial year 2023/24. GMS KIAR Safety inspections had highlighted known issues across the organisation, including damaged fire doors. An update would be taken to the next Ri- management Group, with an update to the next Committee meeting. GMS Keruitment and Retention The Committee received a report which identified the challenges, barriers, opportunities and tracked progress against these GMS barriers, opportunities and tracked progress against these GMS barriers, opportunities and tracked progress against these GMS barriers opportunities and tracked progress against these GMS barriers to approval. None. Items Rated Greer Etates Risk Register Colleagues and a Task and Finish grou would be convened. Items not Rated Annual Review of Estates Return Information Collection (ERIC) Estates Risk Register Investments Apeltio Ltd (contract value circa. £1,023,823.60 Approved Approved None GMS Food Approval: Frozen ready meals Apeltio Ltd (contract value circa. £1,023,823.60 Approved Approved None GMS Food Approval: Fresh Food (Meat) West Courtry Milk Ltd (Registered Company No. Approved Approved None GMS Food Approval: Fresh Food - (Fru	Approval £1,100,000, needed to £1,409,000.		based on projected performance, allowing for risk, this be added to the dividend payment, which totalled SW reported that should the dividend fund vary	The Committee approved the dividend		
organisation, including damaged fire doors.Management Group, with an update to th next Committee meeting. The CCD would discuss with GM colleagues and a Task and Finish grou would be convened.GMS Recruitment and RetentionThe Committee received a report which identified the challenges, barriers, opportunities and tracked progress against these GMS Board was fully sighted on the work being undertaken.None.Items Rated GreeActions/OutcomeItems Rated GreeActions/OutcomeItems Rated GreeAnnual Review of Estates Return Information Collection (ERIC)Estates Risk RegisterFinance Systems UpgradeAnnual Review of Estates Return Information Collection (ERIC)ActionsGMS Food Approval:Frozen (Read)Apetito Ltd (contract value circa. £1,023,823.60 (Meat)Approval (Meat)ActionsGMS Food Approval:Fresh Food (Meat)Midland Foods Limited (Registered Company No. (Meat)Approved (Meat)NoneGMS Food Approval:Fresh Food (Midland Foods Limited primary term two (2) years).Approved (Midland Foods Limited Registered Company No. (Seg04 sptroval: Fresh Food (Mith Ltd (Registered Company No. (Seg04 sptroval: Fresh Food)Approved (Meat)NoneGMS Food Approval:Fresh Food a sthe best price provider for the contract with with the indicative contract value circa. £39,511.64 for the primary term six (6)Approved NoneNoneGMS Food Approval:Fresh Food a sthe best price provider for the contract with the indicative contract value circa. £39,861.66 months.Approved NoneNoneGMS Food Approval:Tre	Standards concluded and Band 2 and standards. (standards a		n increase of 49 WTE Band A, and 8 WTE Band B1 (AfC 3 respectively) staff would be required to meet the GMS Domestic services had implemented the new cross 18 areas/wards and intended to complete a	GMS had developed an implementation plan with the objective of achieving NSC, by the end of financial year 2023/24.		
and Retention barriers, opportunities and tracked progress against these GMS Board was fully sighted on the work being undertaken. Second Secon	GMS KIAR Safety insp organisation Violence an		, including damaged fire doors. Ind aggression incidents were discussed and the	The CEO would discuss with GMS colleagues and a Task and Finish group		
Item Rationale for rating Actions/Outcome None Items not Rated Finance Systems Upgrade Annual Review of Estates Return Information Collection (ERIC) Estates Risk Register Investments Case Comments Approval Actions GMS Food Approval: Frozen ready meals Apetito Ltd (contract value circa. £1,023,823.60 Ex.VAT for the primary term two (2) years). Approved None GMS Food Approval: Fresh Food (Meat) Midland Foods Limited (Registered Company No. 02958742) as the best value provider for the contract with the indicative contract value circa. £84,173.96 Ex.VAT for the primary term six (6) months. Approved None GMS Food Approval: Fresh Food - (Milk, Dairy and Bread) West Country Milk Ltd (Registered Company No. 04032869) as the best price provider for the contract with the indicative contract value circa. £93,611.64 for the primary term six (6) months Approved None GMS Food Approval: Fresh Food - (Fruit & Vegetables) Total Produce (Registered Company No. 05953208) as the best price provider for the contract with the indicative contract value circa. £348,816.08 Ex.VAT for the primary term (two years). Approved None Business Mail Contract Approval mas sought to extend the current contract with Royal Mail for Business Mail Advance Services by 12months, in order to conduct a suitable market exercise (is a rolling contract). The GMS Board had approved the contract at its Board meeting earlier in the week. Appro	and Retention barriers, op		portunities and tracked progress against these GMS	None.		
None Items not Rated Finance Systems Upgrade Annual Review of Estates Return Information Collection (ERIC) Estates Risk Register Investments Case Comments Approval Actions GMS Food Approval: Frozen ready meals Apetito Ltd (contract value circa. £1,023,823.60 Ex.VAT for the primary term two (2) years). Approval Approved None GMS Food Approval: Fresh Food (Meat) Midland Foods Limited (Registered Company No. 02958742) as the best value provider for the contract with the indicative contract value circa. £84,173.96 Ex.VAT for the primary term six (6) months. Approved None GMS Food Approval: Fresh Food (Meat) West Country Milk Ltd (Registered Company No. 04032869) as the best price provider for the contract with the indicative contract value circa. £93,611.64 for the primary term six (6) months None None GMS Food Approval: Fresh Food - (Fruit & Vegetables) Total Produce (Registered Company No. 05953208) as the best price provider for the contract with the indicative contract value circa. £348,816.08 Ex.VAT for the primary term six (6) months Approved None Business Mail Contract Approval Was sought to extend the current contract with Royal Mail for Business Mail Advance Services by 12months, in order to conduct a suitable market exercise (is a rolling contract). The GMS Board had approved the contract at its Board meeting earilier in the week. Approval	Items Rated Gree	en				
Items not Rated Finance Systems Upgrade Annual Review of Estates Return Information Collection (ERIC) Estates Risk Register Investments Comments Approval Actions GMS Food Approval: Frozen ready meals Apetito Ltd (contract value circa. £1,023,823.60 Ex.VAT for the primary term two (2) years). Approved None GMS Food Approval: Fresh Food (Meat) Midland Foods Limited (Registered Company No. 02958742) as the best value provider for the contract with the indicative contract value circa. £84,173.96 Ex.VAT for the primary term six (6) months. Approved None GMS Food Approval: Fresh Food - (Milk, Dairy and Bread) West Country Milk Ltd (Registered Company No. 04032869) as the best price provider for the contract with the indicative contract value circa. £34,611.64 for the primary term six (6) months Approved None GMS Food Approval: Fresh Food - (Milk, Dairy and Bread) Total Produce (Registered Company No. 04032869) as the best price provider for the contract with the indicative contract value circa. £34,816.08 Ex.VAT for the primary term (two years). Approved None GMS Food Approval: Fresh Food - (Fruit & Vegetables) Total Produce (Registered Company No. 05953208) as the best price provider for the contract with the indicative contract value circa. £348,816.08 Ex.VAT for the primary term (two years). Approved None Business Mail Contract Approval Mail for Business Mail Advance Services by 12months, in order to conduct	Item Rationale f		or rating	Actions/Outcome		
Finance Systems UpgradeAnnual Review of Estates Return Information Collection (ERIC)Estates Risk RegisterInvestmentsApprovalActionsCaseCommentsApprovalActionsGMS Food Approval: Frozen ready mealsApetito Ltd (contract value circa. £1,023,823.60) Ex.VAT for the primary term two (2) years).ApprovedNoneGMS Food Approval: Fresh Food (Meat)Midland Foods Limited (Registered Company No. 02958742) as the best value provider for the contract with the indicative contract value circa. £84,173.96 Ex.VAT for the primary term six (6) months.ApprovedNoneGMS Food Approval: Fresh Food - (Milk, Dairy and Bread)West Country Milk Ltd (Registered Company No. 04032869) as the best price provider for the contract with the indicative contract value circa. £93,611.64 for the primary term six (6) monthsApprovedNoneGMS Food Approval: Fresh Food - (Fruit & Vegetables)Total Produce (Registered Company No. 05953208) as the best price provider for the contract with the indicative contract value circa. £348,816.08 Ex.VAT for the primary term (two years).ApprovedNoneBusiness Mail Contract with Royal Mail for Business Mail Advance Services by 12months, in order to conduct a suitable market exercise (is a rolling contract). The GMS Board had approved the contract at its Board meeting earlier in the week.ApprovedNone						
InvestmentsCaseCommentsApprovalActionsGMS Food Approval: Frozen ready mealsApetito Ltd (contract value circa. £1,023,823.60 EX.VAT for the primary term two (2) years).ApprovedNoneGMS Food Approval: Fresh Food (Meat)Midland Foods Limited (Registered Company No. 02958742) as the best value provider for the contract with the indicative contract value circa. £84,173.96 Ex.VAT for the primary term six (6) months.ApprovedNoneGMS Food Approval: Fresh Food - (Milk, Dairy and Bread)West Country Milk Ltd (Registered Company No. 04032869) as the best price provider for the contract with the indicative contract value circa. £93,611.64 for the primary term six (6) monthsApprovedNoneGMS Food Approval: Fresh Food - (Fruit & Vegetables)Total Produce (Registered Company No. 05953208) as the best price provider for the contract with the indicative contract value circa. £348,816.08 Ex.VAT for the primary term (two years).ApprovedNoneBusiness Mail Contract with Royal Mail for Business Mail Advance Services by 12months, in order to conduct a suitable market exercise (is a rolling contract). The GMS Board had approved the contract at its Board meeting earlier in the week.ApprovedNone			Annual Review of Estates Return Information	Estates Risk	Estates Risk Register	
CaseCommentsApprovalActionsGMS Food Approval: Frozen ready mealsApetito Ltd (contract value circa. £1,023,823.60 Ex.VAT for the primary term two (2) years).ApprovedNoneGMS Food Approval: Fresh Food (Meat)Midland Foods Limited (Registered Company No. 02958742) as the best value provider for the contract with the indicative contract value circa. £84,173.96 Ex.VAT for the primary term six (6) months.ApprovedNoneGMS Food Approval: Fresh Food - (Milk, Dairy and Bread)West Country Milk Ltd (Registered Company No. 04032869) as the best price provider for the contract with the indicative contract value circa. £93,611.64 for the primary term six (6) monthsApprovedNoneGMS Food Approval: Fresh Food - (Fruit & Vegetables)Total Produce (Registered Company No. 05953208) as the best price provider for the contract with the indicative contract value circa. £348,816.08 Ex.VAT for the primary term (two years).ApprovedNoneBusiness Mail Contract with Royal Mail for Business Mail Advance Services by 12months, in order to conduct a suitable market exercise (is a rolling contract). The GMS Board had approved the contract at its Board meeting earlier in the week.ApprovedNone			Collection (ERIC)			
GMS Food Approval: Frozen ready mealsApetitoLtd(contract value circa. £1,023,823.60 Ex.VAT for the primary term two (2) years).ApprovedNoneGMS Food Approval: Fresh Food (Meat)Midland FoodsLimited (Registered Company No. 02958742) as the best value provider for the contract with the indicative contract value circa. £84,173.96ApprovedNoneGMS Food Approval: Fresh Food - (Milk, Dairy and Bread)West Country Milk Ltd (Registered Company No. 04032869) as the best price provider for the contract with the indicative contract value circa. £93,611.64 for the primary term six (6) monthsApprovedNoneGMS Food Approval: Fresh Food - (Milk, Dairy and Bread)West Country Milk Ltd (Registered Company No. 04032869) as the best price provider for the contract with the indicative contract value circa. £93,611.64 for the primary term six (6) monthsApprovedNoneGMS Food Approval: Fresh Food - (Fruit & Vegetables)Total Produce (Registered Company No. 05953208) as the best price provider for the contract with the indicative contract value circa. £348,816.08 Ex.VAT for the primary term (two years).ApprovedNoneBusiness Mail Contract with Royal Mail for Business Mail Advance Services by 12months, in order to conduct a suitable market exercise (is a rolling contract). The GMS Board had approved the contract at its Board meeting earlier in the week.ApprovedNone	Investments			1		
ready mealsEx.VAT for the primary term two (2) years).ApprovedGMS Food Approval: Fresh Food (Meat)Midland Foods Limited (Registered Company No. 02958742) as the best value provider for the contract with the indicative contract value circa. E84,173.96 Ex.VAT for the primary term six (6) months.ApprovedNoneGMS Food Approval: Fresh Food - (Milk, Dairy and Bread)West Country Milk Ltd (Registered Company No. 04032869) as the best price provider for the contract with the indicative contract value circa. £93,611.64 for the primary term six (6) monthsApprovedNoneGMS Food Approval: Fresh Food - (Fruit & Vegetables)Total Produce (Registered Company No. 05953208) as the best price provider for the contract with Royal Mail for Business Mail Advance Services by 12months, in order to conduct a suitable market exercise (is a rolling contract). The GMS Board had approved the contract at its Board meeting earlier in the week.ApprovedNone			Comments	Approval	Actions	
GMS Food Approval: Fresh Food (Meat)Midland Foods Limited (Registered Company No. 02958742) as the best value provider for the contract with the indicative contract value circa. £84,173.96 Ex.VAT for the primary term six (6) months.ApprovedNoneGMS Food Approval: Fresh Food - (Milk, Dairy and Bread)West Country Milk Ltd (Registered Company No. 04032869) as the best price provider for the contract with the indicative contract value circa. £93,611.64 for the primary term six (6) monthsApprovedNoneGMS Food Approval: Fresh Food - (Milk, Dairy and Bread)Total Produce (Registered Company No. 05953208) as the best price provider for the contract with the indicative contract value circa. £348,816.08 Ex.VAT for the primary term (two years).ApprovedNoneBusiness Mail Contract with Royal Mail for Business Mail Advance Services by 12months, in order to conduct a suitable market exercise (is a rolling contract). The GMS Board had approved the contract at its Board meeting earlier in the week.ApprovedNone				Approved	None	
- (Milk, Dairy and Bread)04032869) as the best price provider for the contract with the indicative contract value circa. £93,611.64 for the primary term six (6) monthsApprovedGMS Food Approval: Fresh Food - (Fruit & Vegetables)Total Produce (Registered Company No. 05953208) as the best price provider for the contract with the indicative contract value circa. £348,816.08 Ex.VAT for the primary term (two years).ApprovedNoneBusiness Mail ContractApproval was sought to extend the current contract with Royal Mail for Business Mail Advance Services by 12months, in order to conduct a suitable market exercise (is a rolling contract). The GMS Board had approved the contract at its Board meeting earlier in the week.ApprovedNone	GMS Food Approval: Fresh Food		Midland Foods Limited (Registered Company No. 02958742) as the best value provider for the contract with the indicative contract value circa. £84,173.96 Ex.VAT for the primary term six (6)	Approved	None	
- (Fruit & Vegetables)as the best price provider for the contract with the indicative contract value circa. £348,816.08 Ex.VAT for the primary term (two years).Approval with Royal Was sought to extend the current contract with Royal Mail for Business Mail Advance Services by 12months, in order to conduct a suitable market exercise (is a rolling contract). The GMS Board had approved the contract at its Board meeting earlier in the week.Approval with Royal Mail for Business Mail Advance Services by 12months, in order to conduct a suitable market exercise (is a rolling contract). The GMS Board had approved the contract at its Board meeting earlier in the week.Approval Mail Services			04032869) as the best price provider for the contract with the indicative contract value circa. £93,611.64	Approved	None	
with Royal Mail for Business Mail Advance Services by 12months, in order to conduct a suitable market exercise (is a rolling contract). The GMS Board had approved the contract at its Board meeting earlier in the week.			Total Produce (Registered Company No. 05953208) as the best price provider for the contract with the	Approved	None	
Community Diagnostic Centres System partners had agreed to work together on the Supported The Committee noted the						

Mobile CT Procurement	Community Diagnostic Centre (CDC) programme. Since the report was shared the position with the Community Diagnostic Centres – Mobile CT	in principle.	the risk to the Trust amounted to £634k pa. reduced to £317k if cancelled			
	Procurement had changed. The NHSE regional team had advised that they did not have assurance that the plan was providing value for money for Gloucestershire. The contract was due to be signed off the following day and there was no funding guaranteed. Temporary funding would be put in		after 6m. The Committee supported 'in principle' the mobile CT contract with GHNHSFT as the lead contractor and Cobalt as the provider via a			
	place, but there was a 12-week period where funding was not agreed.		sub-contracting arrangement with InHealth.			
Health and Wellbeing Days	As part of supporting and recognising the hard work of colleagues in the Trust, the Executive team recommended that the Committee support the health and wellbeing of colleagues through the award of two additional health and wellbeing annual leave days. The cost was c£3.3m.	Approved	The Committee ratified the virtual agreement (23/3/23) to providing staff with two additional health and wellbeing days in 2022/23 which will be allowed to be carried forward into 2023/24 if not utilised.			
Impact on Board Assurance Fr	Impact on Board Assurance Framework (BAF)					
BAF risks had been agreed and w	ould now be aligned to agendas to drive forward key stra	ategic work.				

Report to Board of Directors					
Agenda item:	11		Enclosure Number	r:	6с
Date	11 May 2023				
Title	M12 Financial Pe	M12 Financial Performance Report			
Author /Sponsoring	Hollie Day, Caroline Parker, Craig Marshall				
Director/Presenter	Karen Johnson				
Purpose of Report	•			Tick	all that apply 🗸
To provide assurance		\checkmark	To obtain approval		
Regulatory requirement			To highlight an eme	rging	risk or issue
To canvas opinion			For information		
To provide advice To highlight patient or st			aff experience		
Summary of Report					
Purpose					

This purpose of this report is to present the financial position of the Trust at Month 12.

Revenue

The Trust is reporting a surplus of £0.05m which is £0.05m favourable to plan. This is the position after adjusting for donated assets impact, Salix grant and impairments. This position is subject to audit. The ICS financial position is £0.1m surplus against a breakeven plan. This is the result of a £0.05m surplus from GHFT, a £0.04m surplus at GHC and a £0.01m surplus at GICB.

Capital

The provisionally reported capital outturn position excluding IFRS 16 capital, is £66.1m, representing an overspend position of £0.4m. This overspending was pre-agreed with the region and the associated spending was only incurred on that basis. The Trust, therefore, finished £3k under our agreed position.

Recommendation

The Board is asked to receive the contents of the report as a source of assurance that the financial position is understood.

Enclosures

Finance Report Month 12



Report to Trust Board

Financial Performance Report Month Ended 31st March 2023



<u>Revenue &</u> Balance Sheet

BEST CARE FOR EVERYONE

www.gloshospitals.nhs.uk



Director of Finance Summary

System Overview

The ICS is required to breakeven for the year. At month 12, the overall system financial position is £0.1m surplus against a breakeven plan. This is the result of a £0.05m surplus from GHFT, a £0.04m surplus at GHC and a £0.01m surplus at GICB.

Month 12

M12 YTD Financial position is reporting a surplus of £0.05m which is £0.05m favourable to plan. This is the position after adjusting for donated assets impact, Salix grant and impairments. This position is subject to audit.

The position includes :

- Underperformance on out of county contracts of £2.2m and income shortfall in plan £1.7m
- Underperformance on pass-through drugs & devices overhead income £2.5m (net)
- Financial Sustainability pressure of £2.8m
- GMS costs including inflation pressure of £2.1m and food & drink subsidy £0.3m
- Divisional pay pressures of £10m pay overspend due to use of temporary staff to cover vacancies, provide RMN support and meet unscheduled care demands. This also includes £0.3m strike costs and £0.3m annualised hours accrual.
- Non pay pressures within divisions of £7.1m net due to clinical supplies, outsourcing and laboratory reagent costs.
- The divisional pay and non pay pressures are partially offset by additional £5m income.
- Corporate net underspends of £6m.
- Non recurrent benefits of £32m including additional income for IFRS 16 and Demand & Capacity / Winter) £4.7m, release of Gen Med VAT provision release of £13.1m plus a further £4.4m for service and capital. Also includes 100% release of the health & well being day accrual £2.8m and release of Spec Comm ESRF costs £3.2m.
- Year end accruals & provisions totalling £10m are in the M12 position and include £4.2m made for repayment of NHSE loan relating to Gen Med VAT provision, £1.4m annual leave accrual, £3.2m Wellbeing days (2) for GHFT and GMS staff and unfunded pay award pressure for GMS staff £0.6m.

The Financial Sustainability Plan (FSP) target for the Trust is £19m, of which £2.8m remained unidentified as at Month 12. Of the £16.2m delivery, £9.2m is recurrent, with £7.0m non-recurrent.

The M12 final position represents an improvement over the M11 full year forecast of £0.1m, driven primarily by procurement and medicines optimisation workstreams.

Gloucestershire Hospitals

Director of Finance Summary

Total activity in M12 was 97% of the same period in 19/20. Activity across all Points of Delivery has increased from February.

The 2022/23 surplus position of £0.05m is slightly better than the plan of breakeven and is a significant improvement from the deficit position that had been forecast in month 9. This has been achieved through the delivery of robust actions identified as part of the financial recovery plan and non recurrent benefits that have supported the position.

Month 12 headlines

Gloucestershire Hospitals

Headline	Compared to plan	Narrative
I&E Position YTD is £0.05m surplus (after Dontated Asset impact, Impairment & Salix Grants adj)		M12 Financial position is reporting a surplus of £0.05m which is £0.05m favourable to plan.
Income is £734m YTD which is £50m favourable to plan		M12 overall income position is reporting £734m income which is £50m favourable to plan. The Trust income position includes £7.5m HCSW funding, £13.4m 22/23 pay award funding and £17.9m pension funding, all of which matched by pay provisions and accruals. The GMS position contains income for Trust capital work which is matched by non pay costs.
Pay costs are £475m YTD which is £48m adverse to plan	+	Pay costs are £475m YTD which is £48m adverse to plan. The position includes accruals & provisions of £7.5m HCSW funding, £13.4m 22/23 pay award funding and £17.9m pension funding, all of which are matched by income. The position also includes annual leave accrual of £1.4m and the cost of 2 Wellbeing days for GMS and Trust staff £3.2m.
Non Pay costs are £264m YTD which is £7m adverse to plan.	♣	Non Pay costs (including non-operating costs) are £264m YTD which is £7m adverse to plan. The Trust position is includes the release of Gen Med VAT Provision of £13.1m, accrual for repaying NHSE loan relating to Gen Med VAT £4.2m and release of accruals £1.8m. It also includes impairments of £8.2m and impact of donated assets £0.7m, both of which are adjusted below the line. The GMS position includes costs of capital work which is matched by income.
Delivery against Financial Sustainability Schemes	+	The Financial Sustainability Plan (FSP) target for the Trust is £19m, of which £2.8m remained unidentified as at Month 12. Of the £16.2m delivery, £9.2m is recurrent, with £7.0m non-recurrent.
The cash balance is £49.2m	+	Cash has reduced by £28m due to spend on capital projects.

3



The Framework is built around five national themes that reflect the ambitions of the NHS Long Term Plan and apply across trusts and ICBs:

- quality of care, access and outcomes
- preventing ill-health and reducing inequalities
- people
- finance and use of resources
- leadership and capability

The Financial Matrix used by the Trust to monitor the Finance and Use of Resources for Month 12 YTD position is below. The System is also required to monitor against these metrics plus achievement of Mental Health Standard.

Group Position	YTD Plan £000s	YTD Actual £000s	YTD Variance £000s
Financial efficiency – variance from efficiency plan	19,000	16,200	(2,800)
Financial stability – variance from breakeven*	(0)	51	51
Agency spending	(5,321)	<mark>(24,603)</mark>	(19,282)
*adjusted position			

The Trust is favourable to plan for Financial Stability, although remains adverse to plan for Financial Efficiency and Agency Spending.



The financial position as at the end of March 2023 reflects the Group position including Gloucestershire Hospitals NHS Foundation Trust and Gloucestershire Managed Services Limited, the Trust's wholly-owned subsidiary company. The Group position in this report excludes the Hospital Charity, and excludes the Hosted GP Trainees (which have equivalent income and cost) each month.

In March the Group's consolidated position shows a surplus of £0.05m which is £0.05m favourable to plan.

Statement of Comprehensive Income (Trust and GMS)

	TRU	TRUST POSITION *			GMS POSITION			GROUP POSITION **		
Month 12 Financial Position	Plan £000s	Actuals £000s	Variance £000s	Plan £000s	Actuals £000s	Variance £000s	Plan £000s	Actuals £000s	Variance £000s	
SLA & Commissioning Income	632,053	654,542	22,488			0	632,053	654,542	22,488	
PP, Overseas and RTA Income	6,403	4,985	(1,417)			0	6,403	4,985	(1,417)	
Other Income from Patient Activities	17,018	19,807	2,788			0	17,018	19,807	2,788	
Operating Income	39,770	48,853	9,083	62,333	79,087	16,754	28,635	54,473	25,837	
Total Income	695,244	728,187	32,942	62,333	79,087	16,754	684,110	733,806	49,696	
Pay	(405,964)	(451,643)	(45,679)	(21,824)	(23,815)	(1,992)	(427,512)	(475,182)	(47,671)	
Non-Pay	(279,647)	(277,844)	1,803	(37,909)	(53,774)	(15,864)	(244,364)	(258,426)	(14,061)	
Total Expenditure	(685,611)	(729,487)	(43,876)	(59,733)	(77,589)	(17,856)	(671,876)	(733,608)	(61,732)	
EBITDA	9,633	(1,300)	(10,933)	2,601	1,498	(1,102)	12,234	198	(12,036)	
EBITDA %age	1.4%	(0.2%)	(1.6%)	4.2%	1.9 %	(2.3%)	1.8%	0.0%	(1.8%)	
Non-Operating Costs	(9,634)	(3,692)	5,942	(2,601)	(1,498)	1,102	(12,234)	(5,190)	7,044	
Surplus / (Deficit)	(0)	(4,992)	(4,991)	0	0	0	(0)	(4,992)	(4,991)	
Dontated Asset, Impairment & Salix Grant Adjustment	0	5 , 043	5 <mark>,</mark> 043				0	5,043	5,043	
Adjusted Surplus / (Deficit)	(0)	51	51	0	0	0	(0)	51	51	
* Trust position excludes £40m of Ho	Trust position excludes £40m of Hosted Services income and costs. This relates to GP Trainees									
** Group position excludes £73m of in	* Group position excludes £73m of inter-company transactions, including dividends									

Balance Sheet

	Group Closing Balance 31st March 2022	GROUP Balance as at M12	B/S movements from 31st March 2022	
	£000	£000	£000	
Non-Current Assests				
Intangible Assets	13,760	16,692	2,932	
Property, Plant and Equipment	304,585	365,164	60,579	
Trade and Other Receivables	4,414	3,901	(513)	
Investment in GMS	0	0	0	
Total Non-Current Assets	322,759	385,757	62,998	
Current Assets				
Inventories	9,370	12,312	2,942	
Trade and Other Receivables	26,360	51,883	25,523	
Cash and Cash Equivalents	71,530	49,193	(22,337)	
Total Current Assets	107,260	113,388	6,128	
Current Liabilities				
Trade and Other Payables	(80,104)	(104,493)	(24,389)	
Other Liabilities	(14,401)	(18,604)	(4,203)	
Borrowings	(3,626)	(3,626)	0	
Provisions	(24,089)	0	24,089	
Total Current Liabilities	(122,220)	(126,723)	(4,503)	
Net Current Assets	(14,960)	(13,335)	1,625	
Non-Current Liabilities				
Other Liabilities	(5,971)	(5,426)	545	
Borrowings	(34,064)	(52,837)	(18,773)	
Provisions	(3,600)	(10,753)	(7,153)	
Total Non-Current Liabilities	(43,635)	(69,016)	(25,381)	
Total Assets Employed	264,164	303,406	39,242	
Financed by Taxpayers Equity				
Public Dividend Capital	361,345	397,288	35,943	
Equity	0	0	0	
Reserves	19,823	28,113	8,290	
Retained Earnings	(117,004)	(121,995)	(4,991)	
Total Taxpayers' Equity	264,164	303,406	39,242	



The table shows the M12 balance sheet and movements from the 2021-22 closing balance sheet.



Capital

7

Capital

Director of Finance Summary



Funding

Trust submitted a gross capital expenditure plan for the 22-23 financial year totalling £67.1m, of which £15.4m was in relation to IFRS Right of Use CDEL, leaving a remaining programme of £51.7m.

To date, there has been £14.6m of additional capital approved and a reduction in expected in-year donations of £0.6m, bringing the programme up to £65.7m.

Outturn

The provisionally reported capital outturn position excluding IFRS 16 capital, is £66.1m, representing an overspend position of £0.4m. This overspending was pre-agreed with the region and the associated spending was only incurred on that basis. The Trust, therefore, finished £3k under our agreed position.

Gloucestershire Hospitals

The Trust submitted a gross capital expenditure plan for the 22-23 financial year totalling £67.1m, of which £15.4m was in relation to IFRS Right of Use CDEL, leaving a remaining programme of £51.7m. To date, there has been £14.6m of additional capital approved and a reduction in expected in-year donations of £0.6m, bringing the programme up to £65.7m.

The programme can be divided into the following components; Operational System Capital (£25.0m), STP Capital – GSSD (£21.3m), National Programme (£14.6m), IFRIC 12 (£0.8m), Government Grant (£3.2m), Donations (£0.6m) and NBV from the sale of assets (£0.1m)

The breakdown of additional funding that has been secured since the plan is shown to the right.

		Plan	Secured	Variance
DIGITAL	Digital	5,634	5,634	0
MEDICALEQUPMENT	Medical Equipment	2,223	2,223	0
ESTATES	Estates	15,548	16,548	0
DG CONTINGENCY	IDG Contingency	609	609	0
RIGHT OF USE ASSET	Right Of Use Asset	15,355	2,583	12,772
Total Charge against Capital Allocation (includi	ng impact of IFRS 16)	40,369	27,597	12,772
NATIONAL PROGRAMM E - DIGITAL	Front Line Digitisation	3,300	3,300.00	0
NA TIO NA L PROGRAMM E - DIGITAL	MRI Acceleration Sativare Upgrade		165.00	(165)
NA TIO NA L PROGRAMM E - DIGITAL	Image Sharing		30.00	(30)
NA TIO NA L PROGRAMM E - DIGITAL	leier		487.00	(487)
NATIONAL PROGRAMM E - DIGITAL	Hom e Reporting - Radiology Workstations		300.00	(300)
NATIONAL PROGRAMM E - DIGITAL	Digital Pathology		262.00	(262)
NATIONAL PROGRAMME - DIGITAL	Limis & Interoperability - Sample Tracking Zebra Printers		125.00	(126)
NATIONAL PROGRAMME - DIGITAL	Cyber 22/23 – Firewalls	50	99.00	(49)
NATIONAL PROGRAMM E - DIGITAL	Front Line Digitisation - 2nd Tranche 2223		2,200.00	(2,200)
NA TIO NA L PROGRAMM E - DIGITAL	Endoscopy digital capital		165.00	(166)
NATIONAL PROGRAMME - NON DIGITAL	Paediatric MH UEC		362.00	(362)
NATIONAL PROGRAMM E - NON DIGITAL	Discharge waiting area GRH		1,500.00	(1,500)
NATIONAL PROGRAMME - NON DIGITAL	Avening & Prescott words refurb CGH		1,572.00	(1,572)
NATIONAL PROGRAMME - NON DIGITAL	TIF 5th O thopaedic Theatre		1,465.00	(1,465)
NATIONAL PROGRAMM E - NON DIGITAL	1 x Siem ens Stereo to im prove im age reading outcom es and activity		84.00	(84)
NATIONAL PROGRAMM E - NON DIGITAL	Endoscopy Early Drawdown		173.00	(173)
NATIONAL PROGRAMM E - NON DIGITAL	Buyout of		431	(431)
NATIONAL PROGRAMM E - CDC	Community Diagnostic Equipment 22/23		462.81	(463)
NATIONAL PROGRAMM E - CDC	Community Diagnostic Centre Enabling works		1,261.00	(1,261)
NATIONAL PROGRAMM E - CDC	Community Diagnostic Centre Digital		217.00	(217)
STP P RO GRAMM E - G SSD	STP Program me - GSSD	21,280	21,280	0
FRIC 12	IFRIC 12	817	816	1
DO NA TIO NS VIA CHARITABLE FUNDS	Donations Via Charitable Funds	1,281	635	646
GRANT	Grant		3,241	(3,241)
Total Additional Capital		26,728	40,635	(13,907)
Gross Capital Funding Total		67,097	68,232	(1,135)
Excluding IFRS16		(15,355)	(2,583)	(12,772)
Gross Capital Funding Total excluding IFRS 16		51,742	65.649	(13,907)

The provisionally reported capital outturn position excluding IFRS 16 capital, is £66.1m, representing an overspend position of £0.4m. This overspending was pre-agreed with the region and the associated spending was only incurred on that basis. The Trust, therefore, finished £3k under our agreed position.

Excluding IFRS 16, the Trust delivered £17.5m in the month. The key variances were;

Medical Equipment

This finished £0.7m over which is driven by;

- £0.4m agreed overspend with the region to fund cystoscopes and ENT equipment.
- £0.1m endoscopy stack which was delivered in 22/23, although the funding was in 23/24.
- £0.3m due to an additional backdated uplift in the Genmed charge from 3% to 6%.
- Offset by, £0.1m of Defibrillators that were needing to be moved to I&E as the cost ended up being under the capitalisation threshold.

Estates and National Programme (Non-Digital)

• The respective £0.5m variances are driven by a presentational offset between the winter demand and capacity funding and the Trust spend on generators. As part of this project to deliver the stepped change in our capacity investment in our electrical resilience was required.

There were controlled offsetting variances within the programme following the reduction in the in-year IGIS forecast spend delivery earlier in the year of £1.2m. These were;

- £0.4m of high priority, deliverable, backlog maintenance schemes
- £0.4m of Trust-funded energy efficiency works linked to the Salix energy efficiency project.
- £0.3m of accelerated works on the SSD programme.
- £0.1m of accelerated works on the Theatres refurbishment scheme



		Forecast	
in £000's	Funding	Forecast	Variance
DIGITAL	5,634	5,557	7
MEDICAL EQUIPMENT	2,523	3,182	(659
ESTATES	16,857	17,416	(559
IDG CONTINGENCY	0	0	
RIGHT OF USE ASSET	2,806	2,583	22
Total Charge against Capital Allocation	27,820	28,738	(918
NATIONAL PROGRAMME - DIGITAL	7,135	7,115	2
NATIONAL PROGRAMME - NON DIGITAL	5,587	5,033	55
NATIONAL PROGRAMME - CD C	1,941	1,860	8
STP PROGRAMME - GSSD	21,280	21,280	(0
IFRIC 12	816	816	
DONATIONS VIA CHARITABLE FUNDS	635	635	
GRANT	3,241	3,241	()
Gross Capital Spend Total	68,455	68,718	(264
Excluding IFRS16	(2,806)	(2,583)	(223
Gross Capital Spend Total excluding IFRS 16	65,649	66,136	(48)
NBV of Write Offs/Disposals	54	0	5
Balance	65,702	66,136	(43)
Permissable Overspend as agreed by Region	0	(436)	43
Balance	65,702	65,700	

Copyrig

Recommendations



The Board is asked to:

- Note the Trust is reporting a year to date surplus of £0.05m which is £0.05m favourable to plan. This position is subject to audit.
- Note the Trust balance sheet position as of the end of March 2023.
- Note the Trust capital position as of the end of March 2023.

Authors:Hollie Day – Associate Director of Financial ManagementCaroline Parker - Head of Financial ServicesCraig Marshall – Project Accountant

Presenting Director:

Karen Johnson – Director of Finance

Date:

May 2023

	Report to Public Board of Directors					
Agenda item:	11		Enclosure Numbe	r:	6d	
Date	11 May 2023	1 May 2023				
Title	Digital Transform	igital Transformation Report				
Author /Sponsoring	Helen Ainsbury,	Helen Ainsbury, Chief Digital & Information Officer (Interim)				
Director/Presenter	Sarah Hammond, Associate CIO - Business Intelligence					
Purpose of Report				Tick	all that apply 🗸	
To provide assurance		~	To obtain approval			
Regulatory requirement			To highlight an eme	rging	risk or issue	
To canvas opinion			For information			
To provide advice			To highlight patient	or st	aff experience	
Summary of Report						

This paper provides a review of the Digital Transformation Programme projects that have been delivered during 2022-23, broken down by projects within the four main work areas:

- Electronic Patient Record (EPR)
- Clinical Systems Optimisation
- Business Intelligence and TrakCare
- Cyber Security, Infrastructure and Information Governance (IG)

This paper also sets out the Digital Transformation Programme for 2023-24, as agreed at the Trust Leadership Team meeting on 21 March 2023.

The Digital Transformation Programme continues to develop the Trust's digital maturity in line with our five-year Digital Strategy. The Trust's ability to provide safe, consistent and high-quality care has been greatly enabled by our delivery so far, but needs to continue at pace.

Risks or Concerns

None

Recommendation

The Board is asked to note the report

Enclosures

Digital Transformation Report

PUBLIC BOARD OF DIRECTORS – MAY 2023

DIGITAL TRANSFORMATION REPORT

1. Executive Summary

This report provides an update on the delivery of the Digital Transformation Programme during 2022-23 and reports on planned programmes for 2023-24.

An ambitious yet realistic programme - acknowledging this year's constrained budget has been developed to balance all aspects of digital enablement for the organisation, which includes a focus on optimising solutions already implemented. The plan has had divisional and clinical input and will continue to be monitored through existing governance structures. A new Clinical Design Authority (CDA) is now meeting weekly to consider new requests and optimisations to Sunrise EPR, as part of a programme of improvement and ongoing engagement.

2. Digital Transformation 2022-23 Highlights

This section provides a review of the 2022-23 Digital Transformation Programme and pulls out key highlights.

2.1 Sunrise EPR

Development of Sunrise EPR continued apace during 2022/23 to take us ever nearer our goal of achieving HIMSS level 6 by 2024 (international standard for EPR maturity).

The 2022-23 focus was on the delivery of Electronic Prescribing and Medicines Administration (ePMA), alongside Inpatient Discharge Summaries. This implemented successfully in November in a phased approach, working closely with Pharmacy and clinical colleagues, first in Cheltenham followed by Gloucester. Earlier in the year, (February 2022) had seen the addition of clinical documentation (take-lists, clerking, post-take and ward rounds), which saw a large surge in clinicians using the system in earnest for the first time since its launch in 2019. Optimisations and improvements to those documents continued throughout the year, which benefited levels of clinical engagement in the development and implementation of ePMA in November.

2022 also saw the EPR team transition into a function which can sustain delivery of an ambitious programme of work, whilst maintaining existing elements of functionality already deployed in the Trust. This included the update of our Emergency Care Data Set in the Emergency Department, a much-improved solution for enrolling agency staff into EPR and clinical systems, as well as the roll-out of our second and third virtual wards. This followed an initial pilot in Respiratory during the first COVID outbreak.

The EPR team will look to sustain this momentum going into 2023-24 and build on the successes realised in adult inpatient areas, by expanding development into paediatrics, surgical and theatre areas, as well as outpatient settings. The Trust is ramping up its realisation of what EPR can offer to support staff in the care of their patients and the team will continue to listen and act on suggestions and requests. The new EPR Clinical Design Authority will ensure that clinicians and patients are always placed at the heart of EPR developments.

2.2 Clinical Systems Optimisation

The Clinical Systems Optimisation Programme has delivered a number of projects across the organisation in order to advance digital maturity and support the journey to HIMMS level 6.

Implementations this year include improving access to JUYI through Sunrise EPR. By adding JUYI as a viewable tab, clinicians are able to look at records without requiring a smartcard. This is even more important following the implementation of ePMA.

The migration and upgrade to a new highly resilient Integration Engine (known as the TIE), which now manages over 40 million messages between Trust IT systems every month. The last year has seen a significant number of new integration developments:

- implementing ePMA between EPR and EMIS (Pharmacy system);
- migrating to Gov.Notify to send letters, e:mails and texts automatically;
- making e:Refer forms more reliable;
- enabling more appointment reminders and notifications to our patients.

Clinical systems upgrades include DAWN in Rheumatology, CVIS in Cardiology and upgrading Auditbase in Audiology. The team built bespoke Pre-Assessment and Industrial Action systems and widened collaboration by implementing ICE OpenNet to Hereford, Bath, UHB, NBT and Swindon for sharing of results across Pathology and Radiology.

Work is ongoing to migrate off legacy platforms, migrating old SharePoint sites into NHSmail Office 365 and consolidating over 50 SQL server databases into our main database cluster. This will save significant amounts of administration and costs by consolidating our licence requirements.

External documents in EPR (OnBase)

As part of our promise to make Sunrise EPR the one place to go for all clinical documentation, the delivery of the OnBase documentation management system is a key enabler for our clinicians. Working seamlessly in the background, it provides clinicians with access to documents from other systems, surfaced in EPR through the external documents tab. This reduces the number of times clinicians will spend logging on to different systems to access patient information.

The viewer now has over 6 million documents available and is being extended during 2023-24. Documents currently available through the External Docs tab include:

- Infoflex Documents (incl letters from clinics/general correspondence previously in External Docs tab)
- Sunrise EPR Discharge Summaries as PDFs (Post-November 22)
- TrakCare Discharge Summaries as PDFs (Pre-November 2019) Note: Discharge summaries between 2019 and 2022 are currently in the documents tab as text
- Rapid Access Chest Pain Clinic System Docs
- Chemotherapy OPMAS Notes (PreChemoCare)
- eTrauma (Trauma & Ortho)
- DAWN (Rheumatology)
- Medisoft (Ophthalmology)
- MacMillan eHNA (Cancer)

Documents from the following systems are planned for 2023:

- Medilogik (endoscopy, including pictures)
- CVIS (pacing documentation)
- Cinapsis
- MediCUs (ITU)
- VitalData (renal documentation)
- Badger Net maternity and neonates
- TCLE send away lab tests
- Audiology Auditbase
- Lung function results
- Opthalsuite letters

2023-24

The PACS Upgrade and BadgerNet Maternity system projects are ongoing with planned go-live dates of May 2023 and June 2023 respectively.

Other projects planned for 2023-24 include an upgrade of the ICE order comms system and collaboration with ICS colleagues on version 2 of the JUYI shared care record.

2.3 Business Intelligence and TrakCare

2022-23 has seen the successful delivery of the TrakCare upgrade - impacting both our PAS (patient administration system) and TCLE (lab system). This planned upgrade has provided increased stability for Pathology teams, who were operationally feeling the pressure of inconsistent performance impacting service delivery. The upgrade has brought with it several improvements where both product development and greater efficiencies have delivered an improved service to the labs.

The new Business Intelligence Hub launched and has enabled 350 reports to be replatformed, many of which moved to Tableau dashboards to make surfacing intelligence more accessible for users. User feedback is overwhelmingly positive and the challenge now is to manage (and prioritise) the number of dashboard requests we receive. Access to clinical and operational data has increased engagement with our data teams and is driving service and operational improvements across the Trust. This also enabled the creation of a System Flow Dashboard, used across the ICS to monitor patient flow, reducing time spent on e:mails, telephone calls and improving partnership working across the system.

The new Data Warehouse is now operational. The warehouse brings together data flows from across the Trust, which currently includes EPR, TrakCare (PAS and TCLE), Pharmacy, Radiology, Maternity and other smaller data sets. It currently processes and surfaces 4TB (terabytes) of data. To support this, we have an advanced analytical unit, which includes two data scientists. The team looks at how taking a different approach to analyse data can directly improve patient care.

The delivery of the Data Warehouse provides a 'data lake' for all business intelligence reporting, as well as a high-performance server platform with exceptional stability and improved data ingestion. This allows the Trust data strategy to move forward towards our aim of having 'one version of the truth' - which in future will include finance, activity, clinical and workforce data.

Working closely with the quality team and clinical quality leads, work has continued to improve the Quality Performance Report (QPR). The tool provides an interactive report to be used at 'Board through to ward/specialty level' and helps to provide accountability for key deliverables within the Trust.

Further Data Warehouse developments are planned for 2023-24 and additional functionality is due to be implemented on TrakCare, including Transfusion Medicine.

2.4 Cyber Security, IT Infrastructure and Information Governance

Cyber Security

Since 2021, the global cyber security risk has increased and governments worldwide report an increase in sophisticated, high-impact ransomware incidents against critical infrastructure organisations. The NHS itself issued advice to Non-Executives and Boards during 2022 on addressing security vulnerabilities.

In November 2021, an internal audit of our cyber security position was carried out. The aim was to provide assurance and help identify gaps in our existing protection, as well as risks to our service. What the report highlighted is that the cyber threat is ever changing and cyber security measures that seemed effective just two years ago, are no longer so. This is an ever-changing beast, and the Trust as a whole needs to begin to understand the threat across the organisation.

Following the development of a Cyber Security Action plan in response to the audit, during 2022-23 we have delivered a significant programme of work to increase the resilience of our IT infrastructure, mitigate the risk of cyber-attacks and provide a safer IT environment in line with the HIMMS level 6 digital maturity standard. These include:

- removal of legacy physical servers and HyperV virtual server environments;
- upgrade of unsupported Windows 7 desktop and Windows Server 2003 and 2008 operating systems;
- deployment of a state-of-the-art immutable storage solution, enhancing our ability to restore any data compromised by attack by preventing amendment or deletion of our back-ups;
- introduction of a Security Information Event Management (SIEM) system that enables monitoring for security threats across acute, ICB and primary care IT systems;
- improvements to harden our network infrastructure against cyber attacks and introduce network access controls (to 802.1x industry best practice standard).

New systems and those under the Digital team, receive regular security updates and patches. However, there are still legacy systems within departmental areas (not managed by Digital) that are more vulnerable to malware attacks due to out-of-date software no longer receiving security patches.

Cyber security assurance is currently monitored through reports to Digital Care Delivery Group and Finance & Resources Committee, providing the latest information on cyber alerts within the Trust. This update also includes high severity cyber alerts sent from NHS Digital's Data Security Centre (DSC).

IT Infrastructure

IT Infrastructure projects in 2022-23 included the deployment of Mindray patient monitoring to improve patient care, upgrading the Cheltenham Data Centre air

conditioning to help safeguard the Trust's digital assets; wi-fi improvements across the estate and IT infrastructure for strategic site developments, including ED, Gallery Wing and the new discharge lounge. Following the implementation of further clinical documentation in EPR during 2022, demand for follow me desktop (tap and go) increased and was rolled-out across adult inpatient areas with great success. Clinicians regularly highlight this as one of the most time-saving initiatives implemented in the last year.

The Infrastructure team has also supported the ICB and Primary Care. This includes IT provision for new GP surgeries (Wilson Health Centre and Five Valleys Health Centre) and the refresh of GP IT cabinets across Gloucestershire, to address space, power and safety concerns, as well as creating additional capacity.

Further investment in cyber security, IG and IT infrastructure is planned for 2023-24, including two factor authentication to protect NHSmail accounts, additional cyber security controls for the Trust and the ICS, desktop refresh and the provision of a shared IT infrastructure across the ICS.

The Countywide IT Service (CITS) continues to provide service desk and 24-hour IT support to GHT, as well as support to the ICB and GHC - providing value for money services across the county. The service supports business as usual IT issues, but is also key to supporting major system go-lives and estate improvements across the organisation, as well as the county.

CITS key performance indicators are reported through Digital Care Delivery Group and Finance & Resources Committee.

Information Governance

Information Governance incidents are reviewed and investigated throughout the year and reported internally. Any incidents which meet the criteria set out in NHS Digital Guidance on notification, based on the legal requirements of the UK General Data Protection Regulation (UK GDPR) and guidance from the Information Commissioner's Office (ICO), are reported to the ICO through the DSP Toolkit where they may also be monitored by NHS England. 15 incidents have been reported to the ICO during the 2022/2023 financial year reporting period to date. A summary of the incidents, together with a description of controls in place, are included in the Trust's annual report.

Data Security and Protection Toolkit (DSPT) version 4 submission remains as *Approaching Standards* as a result of the Trust not yet achieving 95% of staff having completed their IG refresher training. Preparations to ensure evidence of compliance for version 5 are in progress, as in previous versions the format sets out requirements against the National Data Guardians 10 standards.

3. Digital Transformation Programme 2023-24

The Digital Transformation Programme for 2023-24 has been constrained by the available budget. During this financial year there will also be a focus on optimising the solutions we already have and ensuring the benefits are fully realised.

An ambitious, but realistic programme, has been developed in order to deliver against our five-year Digital Strategy and reach the HIMMS level 6 digital maturity standard. The 2023-24 Digital Transformation Programme (below) has been agreed by the Trust Leadership Team meeting on 21 March 2023. Work is now underway with digital senior responsible owners (SROs), project sponsors (the business leads) and project managers to develop and deliver these projects.

Our digital journey >>>	Digital Transformation Programme 2023/24 To achieve HIMSS Level 6		tershire Hospitals NHS Foundation Trust	
Electronic Patient Record (EPR)	Clinical Systems Optimisation		Intelligence TrakCare	Cyber Security / Infrastructure / IG
 ePMA Closed Loop Prescribing Clinical docs: paediatric theatres, AHPs EPR and Order Comms in outpatients Internal referrals Sunrise Mobile Care ECDS ver 4.0 Emergency Care Data See (statutory report) NHS@Home 	Digital Diagnostics Expansion of OnBase ICE Order Comms Upgrade (ver 8.3) Point of Care Testing	 Cost ana Statutory r Commiss 	data reporting lysis eporting ioning dataset ity Services on	Cyber Security • Security tools • 2 Factor Authentication • Legacy system upgrades • Records destruction IT Infrastructure • Desktop refresh and smart card expansion • Network / Data Centre hardware refresh • Telephony upgrade • Strategic site developments • Community Diagnostics Centre • ICS Infrastructure
www.gloshospitals.nhs.uk			BES	T CARE FOR EVERYONE

- Ends -

KEY ISSUES AND ASSURANCE REPORT

People and Organisational Development Committee, 25 April 2023

The Committee fulfilled its role as defined within its terms of reference. The reports received by the Committee and the levels of assurance are set out below. Minutes of the meeting are available.

Items rated Red		
Item	Rationale for rating	Actions/Outcome
None.		
Items rated Amber	•	
Item	Rationale for rating	Actions/Outcome
Item Performance Dashboard	 Rationale for rating Key points were highlighted as follows: Agency and bank staff usage remained high and was subsequently redrated; this was related to ongoing vacancies and industrial action and therefore reflected a worsened position. Targeted work into long covid and work-related stress was required to support high numbers of sickness absence in these areas. Turnover was reducing, however targeted interventions into specific staff groups would take place to support and identify any issues. Leavers' data would feed into retention plans. Information Governance mandatory training was a particular concern, with non-compliance seen across a number of areas; some improvements had been reported however the target was not achieved, mainly due to operational pressures. Further targeted work would take place to support divisions in completion of appraisals. A tender exercise was underway for the Staff Engagement and Experience Programme. The Trust had successfully bid for funding to welcome a further 80 international nurses to the organisation. Funding to implement a marketing strategy to increase advertising the Trust as a local employer of choice had not been supported; other avenues would be explored. Good progress had been made in relation to time to hire; as part of a wider recruitment transformation programme, a survey had been undertaken with recent candidates that highlighted positive improvements. 	Actions/Outcome The dashboard continued to evolve, with increased focus on programmes of work. Key metrics and key performance indicators, particularly related to Freedom to Speak Up and Equality, Diversity and Inclusion would be further developed. Additional analysis would be carried out in relation to the ethnic minority application to appointment data, which was flagged as a particular concern.
Workforce Sustainability Review	The review outlined the programme structure required to demonstrate grip and control on workforce sustainability. The team had made positive improvements on reducing the length of time to hire, with the next phase to focus on efficiencies and targeted detail on candidates (for example, who they are, where they are from, where had they seen adverts). This would inform the overall recruitment and retention strategies with a view to embed a sustainable recruitment system.	The Committee supported the programme structure. Targeted detail into the reasons the Trust loses people during the time to hire process, and demographics of candidates, would be developed in order to increase efficiency.
Equality Delivery System 22	An overview of the requirements of the Equality Delivery System was received, with two out of three domains already completed. The EDS22 workshops (attended by 92 staff) had collated a number of suggestions for equality objectives, which would be reviewed and incorporated into planning. A new reporting template and four-year equality objectives would be developed and reported through the governance structure as evidence of the Trust's continued commitment and consideration of EDI.	Divisional attendance to support the implementation of the strategies would be requested. The Committee would consider receiving regular divisional
Items Rated Green		
Item	Rationale for rating	Actions/Outcome

	Assurance Key					
Rating	Level of Assurance					
Green	Assured – there are no gaps.					
Amber	Partially assured - there are gaps in assurance but we are assured appropriate plans are in place to address these.					
Red	Not assured - there are significant gaps in assurance and we are not assured as to the adequacy of action plans.					

Items not Rated						
Risk Register	ICS Update					
Impact on Board Assurance Framework (BAF)						
SP2: continue to refle	st actions and progress, including	ntions for the marketing strategy				

SR3: continue to reflect actions and progress, including options for the marketing strategy.

SR4: milestones to be included to reflect progress against a number of significant pieces of work, including the Staff Experience Taskforce. Consider inclusion of organisational risks associated with the transformational approach to co-design.

KEY ISSUES AND ASSURANCE REPORT
Quality and Performance Committee, 26 April 2023

The Committee fulfilled its role as defined within its terms of reference. The reports received by the Committee and the levels of assurance are set out below. Minutes of the meeting are available.

Items rated Red		
ltem	Rationale for rating	Actions/Outcome
Quality and	The Trust was committed to end boarding by the end of the summer;	The Committee was concerned
Performance Report	the Quality Summit that had been arranged to take place earlier in	about the postponement of the
renormance Report	April had been postponed due to operational pressures and staff	Quality Summit, however noted
	capacity related to industrial action. The purpose of the Summit was	that it would now take place on
	to discuss the process to end boarding with a number of colleagues	28 April. Updates would be
	from across the Trust. It was noted that boarding was part of a plan to	provided to the Committee on
	stop caring for patients in all non-designated areas and would need	progress made.
	internal and external support and actions; there were risks associated	progress made.
	with this.	
Items rated Amber		
Item	Rationale for rating	Actions/Outcome
Quality and	Key points were highlighted as follows:	Improved digital patient
Performance Report		appointment systems were being
Performance Report	• There continued to be stable performance in Cancer, with some	implemented, with additional
	exceptional areas noted.	support from primary care.
	• Stabilised performance was also reported in Urgent and Emergency Care. A patient improvement plan had been established to review	support nom primary care.
	further opportunities and achieve the 80% performance target as	
	set out in the Operational Plan.	
	• Good progress was being made against the maternity and surgery	
	action plans; the CQC was revisiting the services to review progress	
	made against the Section 29a warning notices.	
	• Successful recruitment had been made into leadership positions	
	within maternity.	
Serious Incidents	There had been no further Never Events reported, and no further	None.
Report	Healthcare Safety Investigation Branch (HSIB) reports. Three new	
-1	serious incidents had been reported. Resources in the investigation	
	team were challenged, with delays and extensions requested to	
	manage current activity.	
Trust Risk Register	Two new risks had been added to the register, with one risk	A revised pathway for Patient
-	downgraded from Trust to divisional level. An improvement	Safety Alerts has been issued
	programme had been established to coordinate all discharge	requiring involvement of the
	improvement activity, with an aim to support congestion in	Patient Safety Specialist and
	Emergency Departments. Additional governance arrangements had	Executive approval.
	been put in place to monitor completion of the water safety action	
	plan. A gap analysis for the Patient Safety Incident Response	
	Framework had identified cost pressures.	
Nursing Safer Staffing	The report provided the Committee with an overview of nurse staffing	Additional issues related to un-
Report	in relation to safety as required by national guidance. A series of	resourced care hours and
	recommendations were made to ensure safer nurse staffing across	banding benchmarking were
	Inpatient departments. National Registered Nurse ratio noted to be	under discussion.
	65/35; currently 67/33 in the Trust.	Feedback from Committee to
	Required care hours per day calculated at 10.1 hours, actual provided	strengthen levels of assurance for
	7.9 hours; pressure was due to staffing non-designated areas.	next reporting period.
Internal Audit	The review had been rated as giving moderate assurance for both	Oversight and monitoring of
Review: Outpatient	Design Opinion and Design Effectiveness. Some areas of good practice	recommendations would take
Clinic Management	had been identified, along with opportunities for improvement.	place at Audit and Assurance
		Committee.
Learning from Deaths	Assurance on the governance systems in place for reviewing deaths	A detailed report into special

Report	and demonstrating compliance with nation	cause variation SHMI data would be reviewed at the Hospital Mortality Group.			
Quality Account 2023-24	An iteration of the Account was provided; in obtaining necessary data, which meant be finalised in time for May's Board of Dire	-			
Items Rated Green					
Item	Rationale for rating		Actions/Outcome		
None.					
Items not Rated					
System feedback					
Impact on Board A	ssurance Framework (BAF)				
Work continued to e	nsure appropriate gaps in control were reflect	ed and actioned.			

	Assurance Key						
Rating	Level of Assurance						
Green	Assured – there are no gaps.						
Amber	Partially assured - there are gaps in assurance but we are assured appropriate plans are in place to address these.						
Red	Not assured - there are significant gaps in assurance and we are not assured as to the adequacy of action plans.						

KEY ISSUES AND ASSURANCE REPORT Quality and Performance Committee, 29 March 2023							
	d its role as defined within its terms of reference. The reports r	eceived by the Committee and the					
	e set out below. Minutes of the meeting are available.						
Items rated Red							
ltem	Rationale for rating	Actions/Outcome					
Quality and	Pre-Empting and Boarding	The Quality Summit would include					
Performance Report	Handover delays were reducing, although continued trend analysis identified the same themes related to delays as previously reported. A project was underway to manage this, and was showing early positive results. There had been an overall reduction in length of stay from January to February.	focus on Emergency Department congestion and plans to reduce. Safety huddles continued and were having a positive impact.					
Items rated Amber							
Item	Rationale for rating	Actions/Outcome					
Quality and	Key points were highlighted as follows:	An update on domestic abuse alert					
Performance Report	 Performance was stable in urgent care. There were just over 2500 patients reported on the elective care over 52-week list, however no breaches were reported. Diagnostic performance was good, although echocardiography continued to be challenged. There had been significant improvement made in cancer care performance; the Trust was delivering faster diagnosis of 28 days. Maternity governance was under review, with the team working closely with maternity improvement advisors. The National Patient Survey data for maternity services placed the Trust in the top seven trusts in the country. 	backlogs would be brought to the next meeting.					
	Patient Property Policy The policy had been implemented and overall, there had been good progress in relation to recommendations. Some challenges remained, particularly for boarded patients.	Adherence to the policy would need to be audited to provide assurance on effectiveness.					
Serious Incidents Report	There had been no further Never Events, and no further HSIB reports. Six serious incidents had been reported. Vacancy rates and sickness absence remained a key challenge, with a recovery plan in place to address.	An emerging theme related to results acknowledgement was noted.					
Trust Risk Register	One new risk had been identified since the last report. An improvement programme was in place to address simple discharges, with a new programme board established to coordinate all discharge improvement activity. The new Patient Safety Incident Response Framework was in place, with a full gap analysis completed.	The water safety serious incident report and plan would be shared with the Chair of the Committee.					
Items Rated Green							
Item	Rationale for rating	Actions/Outcome					
Operational Plan 2023- 24	The plan now showed an improvement in activity, which had reached the compliant target of 105%.	Finance and Resources Committee had delegated authority to approve the plan this month.					
Quality Account	The Account outlined the proposed quality priorities for 2023-24; comments were awaited from HOSC, Healthwatch and the ICB, with submission required by 30 June.	The Quality Account would be presented at Board in May. The Council of Governors would also receive a presentation on the priorities.					
Items not Rated							
System feedback	Regulatory Update						

Impact on Board Assurance Framework (BAF)

SR1: consider a more detailed report to the Committee on the Newton work. The Board would require more assurance on systemwide work, including key actions and an internal trajectory, alongside system deliverables. A key reflection throughout the risk would be a trajectory to stop boarding.

SR2: consider the gaps in control, and whether the risk score was sufficiently ambitious.

SR5: review the gaps in control in more detail.

SR6: additional wording on partnership working required.

	Assurance Key						
Rating	Level of Assurance						
Green	Assured – there are no gaps.						
Amber	Partially assured - there are gaps in assurance but we are assured appropriate plans are in place to address these.						
Red	Not assured - there are significant gaps in assurance and we are not assured as to the adequacy of action plans.						



Quality and Performance Report Statistical Process Control Reporting

Reporting Period March 2023

BEST CARE FOR EVERYONE

Executive Summary



The key areas of focus remain the assurance of patient care and safety as we continue with restoration and recovery of services. We are ensuring that we are focussed to support the safety and care of our patients to enable them to access care as needed.

UEC: March was another very challenging month for the ED. Four-hour performance deteriorated – very slightly – from 59.7% to 58.9%, but, twelve-hour performance improved very marginally from 84.6% to 85.3%. Four-hour performance is likely to reflect an increase – across the two sites – of ~20 patient attendances per day across our EDs in the month of March. The opening of CADU, at the beginning of February, continues to have a positive impact on flow. Whilst the impact of IAs has been absorbed to date; the escalating impact of these actions continue to represent a risk to both quality and performance within the department.

Elective Care: RTT performance did not meet the national standard, with performance in March remaining similar to recent months. Currently performance is reported as 68.9% but with ongoing validation would anticipate this being around 69.2% or above. Performance still remains above the national average of approx 60%. The Total Incompletes also increased in month with the March position anticipated to be around 73,400 (compared to 71,435 last month). The number of patients waiting over 52 weeks has increased in month, moving from 1,679 in February to an anticipated 1,940 in March. This has been influenced by continued operational pressures and industrial action. Given recent RCN and BMA industrial action there is a strong correlation between increased cancellations / lost capacity and the increase in long waiting patients. Oral Surgery and ENT for the third consecutive month have seen the largest increase in 52 week breaches and now account for a 55% share of the total 52 week breaches. Scrutiny and focus continues to be placed on reducing the number of patients over 78 week which has resulted in the achievement of zero patients waiting 78+ weeks at financial year end. Every effort will be made to sustain no patients exceeding 78 weeks, noting three significant risks, namely (1) an increasing 52 week position caused over recent months for the reasons referenced previously; (2) ongoing Industrial Action in April and potentially beyond; and (3) two months of reduced working days due to bank holidays, (2 in April and a further 3 in May). As at 13 April the forecast position is 20 risks at month-end. Only 4 of these are considered high risk, with 2 scheduled in the final week of the month, and 2 requiring further intervention to create capacity. Oral Surgery and ENT continue to carry the greatest risk.

Diagnostics: The DM01 diagnostics performance still requires final validation and upon completion it is anticipated performance will be around 7% breach rate (compared to last months low of 6.23%). Overall the number of breaches has increased by approximately 120, with the main increases being +56 for Gastroscopy +23 for Colonoscopy and +20 for Echo.

Cancer: February 2023 validated and submitted cancer performance data shows that the Trust met 3 out of the 10 operational standards (2WW, 2WW breast symptomatic, 31d subsequent Chemotherapy), the insight data for February shows the Trust meeting 5 of the 10 standards so there is scope to improve final position at the quarter end.

The Trust met the 2WW Standard with performance of 95.0% In January there were 8 services not meeting the 2WW operational standard in February this had reduced to 1. Whilst not meeting the standard, LGI has shown improvements over the last 2 reported month and these improvements are forecasted to continue into the March submission. In February the Trust also met the 2WW standard for breast symptomatic with performance of 99.2%. The Trust did not meet the 28d FDS standard with performance of 69.5% however the metric was delivered according to the insight data which showed 75.3% there will be further validation and the expected submitted position is expected to improve at the quarter end resubmission. The Trust did not meet the 31d FDT standard in February with data showing performance of 95.9%, the insight data showed a position of compliance at 96.6% the expectation is that following further validation that the Trust will be compliant against this metric for February. The Trust did not meet the 62d Standard at 48.8% against the insight data showing 52.5%, the Trusts 62d performance will be impacted up until May as the Trust works to reduce and clear its back-log. The Trust back-log is reducing and the 104d position is at a 52 week low. For February and March over 50% (112/221) of the GHFT 62d FDT breaches (planned/delivered) were legacy (104+) patients this fits with the narrative of back-log reduction. Quality: The Quality Delivery Group monitors the quality exception reports and the commentary provides the narrative.

2/36

Demand and Activity



The table below shows monthly activity for key areas. The columns to the right show the percentage change in activity from:

1) The same month in the previous year

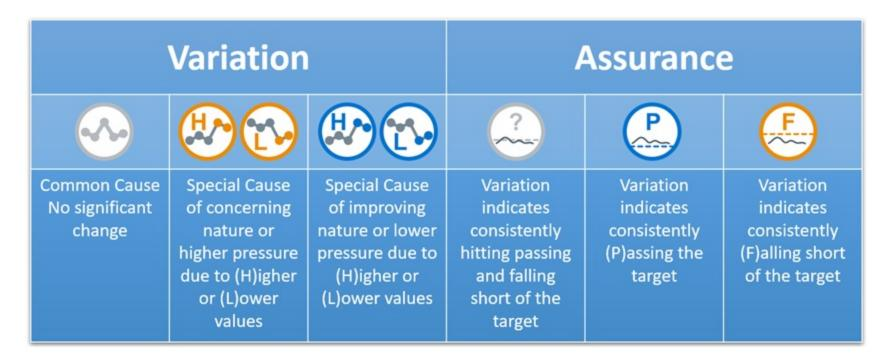
2) The same year to date (YTD) period in the previous year

	Mar-22	Apr-22	May-22	Jun-22	Jul-22	Aug-22	Sept-22	Oct-22	Nov-22	Dec-22	Jan-23	Feb-23	Mar-23
All electives (including day cases)	6,021	5,020	5,822	5,625	5,671	6,198	6,257	6,196	6,235	5,096	5,925	5,776	6,537
Day cases	4,984	4,127	4,736	4,626	4,710	5,235	5,214	5,178	5,316	4,284	5,127	4,928	5,629
ED attendances	12,305	11,616	12,551	12,092	12,596	11,915	11,888	12,630	12,290	12,726	10,946	10,706	12,510
FUP outpatient attendances	38,535	32,481	37,851	34,593	33,708	35,363	35,526	35,690	38,398	30,863	37,416	33,571	38,429
GP referrals	10,555	9,385	10,629	10,315	10,186	10,983	10,492	10,801	10,729	8,572	10,482	9,749	11,899
New outpatient attendances	18,598	14,806	17,531	16,401	16,451	17,041	17,376	16,890	19,157	15,002	18,285	16,865	18,736
Non elective (Incl. Assessment)	5,257	4,801	5,419	5,241	5,266	5,158	5,221	5,656	5,663	5,282	5,233	5,000	5,459
Outpatient attendances	57,133	47,287	55,382	50,994	50,159	52,404	52,902	52,580	57,555	45,865	55,701	50,436	57,165

3/36

Guidance





4/36

How to interpret variation results:

- Variation results show the trends in performance over time
- Trends either show special cause variation or common cause variation
- Special cause variation: Orange icons indicate concerning special cause variation requiring action
- Special cause variation: Blue icons indicate where there appears to be improvements
- Common cause variation: Grey icons indicate no significant change

How to interpret assurance results:

- Assurance results show whether a target is likely to be achieved, and is based on trends in achieving the target over time
- Blue icons indicate that you would expect to consistently achieve a target
- Orange icons indicate that you would expect to consistently miss a target
- Grey icons indicate that sometimes the target will be achieved and sometimes it will be missed

Source: NHSI Making Data Count

BEST CARE FOR EVERYONE

Access Dashboard

Gloucestershire Hospitals

BEST CARE FOR EVERYONE

This dashboard shows the most recent performance of metrics in the Access category. Exception reports are shown on the following pages.

Metric Topic	Metric	Targe Assura		Lates	st Perforn Variatio	
Cancer	Cancer - 2 week wait breast symptomatic referrals	≥ 93.0%	2	Mar-23	99.3%	H
	Cancer - 28 day FDS (all routes)	≥ 75.0%	2	Mar-23	78.0%	\bigcirc
	Cancer - 31 day diagnosis to treatment (first treatments)	≥ 96.0%	2	Mar-23	94.2%	\sim
	Cancer - 31 day diagnosis to treatment (subsequent – drug)	≥ 98.0%	P	Mar-23	100.0%	\bigcirc
	Cancer - 31 day diagnosis to treatment (subsequent – radiotherapy)	≥ 94.0%	?	Mar-23	94.4%	\sim
	Cancer - 31 day diagnosis to treatment (subsequent – surgery)	≥ 94.0%	2	Mar-23	76.9%	↔
	Cancer - 62 day referral to treatment (screenings)	≥ 90.0%	2	Mar-23	93.4%	\sim
	Cancer - 62 day referral to treatment (upgrades)	≥ 90.0%	2	Mar-23	56.0%	$\bigcirc \bigcirc$
	Cancer - 62 day referral to treatment (urgent GP referral)	≥ 85.0%	E	Mar-23	58.9%	T
	Cancer - urgent referrals seen in under 2 weeks from GP	¹ ≥ 93.0%	2	Mar-23	96.1%	$\bigcirc \bigcirc$
	Number of patients waiting over 104 days with a TCI date	= 0	2	Mar-23	22	\sim
	Number of patients waiting over 104 days without a TCI date	≤ 24	2	Mar-23	83	
Diagnostics	% waiting for diagnostics 6 week wait and over (15 key tests)	≤ 1.00%	F	Feb-23	6.23%	A
	The number of planned/surveillance endoscopy patients waiting at month end	≤ 600	E	Mar-23	1,157	A
Discharge	Patient discharge summaries sent to GP within 24 hours	≥ 88.0%	F	Feb-23	15.0%	T
Emergency Department	% of ambulance handovers 30-60 minutes	≤ 2.96%	(E)	Mar-23	23.21%	$\bigcirc \bigcirc$
Dopartmont	% of ambulance handovers < 15 minutes	No Targe		Mar-23	21.84%	\bigcirc
	% of ambulance handovers < 30 minutes	No Targe		Mar-23	46.52%	H.>>
	% of ambulance handovers over 60 minutes	≤ 1.00%	F	Mar-23	34.06%	
	ED: % of time to initial assessment - under 15 minutes	≥ 95.0%		Mar-23	40.3%	

Metric Topic	Metric	Targe Assura		Latest Performance Variation				
Emergency Department	ED: % of time to start of treatment - under 60 minutes	≥ 90.0%	E	Mar-23	39.0%			
Doparation	ED: % total time in department - under 4 hours (type 1)	≥ 95.00%	£	Mar-23	58.67%	\bigcirc		
	ED: number of patients experiencing a 12 hour trolley wait (>12hours from decision to admit to adm.	. = 0	F	Mar-23	1,055	$\bigcirc \bigcirc \bigcirc$		
	Number of ambulance handovers 30-60 minutes	↓ Lower		Mar-23	728	\bigcirc		
	Number of ambulance handovers over 60 minutes	= 0	F	Mar-23	1,068	\bigcirc		
Maternity	% of women booked by 12 weeks gestation	> 90.0%	2	Mar-23	90.7%	\bigcirc		
Operational Efficiency	% day cases of all electives	> 80.00%	2	Mar-23	86.11%			
	Average length of stay (spell)	≤ 5.06	£	Mar-23	7.15	🔊		
	Cancelled operations re-admitted within 28 days	No Target		Mar-23	64.29%	€		
_	Intra-session theatre utilisation rate	> 85.00%	2	Mar-23	90.46%	\bigcirc		
	Length of stay for general and acute elective spells (occupied bed days)	≤ 3.40	P	Mar-23	3.22	æ>		
	Length of stay for general and acute non-elective (occupied bed days) spells	≤ 5.65	Ŀ	Mar-23	8.13	B		
	Number of patients stable for discharge	≤ 70	E	Mar-23	208			
_	Number of stranded patients with a length of stay of greater than 7 days	≤ 380	Ŀ	Mar-23	506	B		
	Urgent cancelled operations	↓ Lower		Mar-23	0	T		
Outpatient	Did not attend (DNA) rates	≤ 7.60%		Mar-23	5.87%	T		
	Outpatient new to follow up ratio's	≤ 1.90	2	Mar-23	1.91	T		
Readmissio	Emergency re-admissions within 30 days following an elective or emergency spell	< 8.25%		Feb-23	7.19%			
Research	Research accruals	No Targe		Feb-23	141	\bigcirc		
RTT	Referral to treatment ongoing pathway over 70 Weeks (number)	↓ Lower	E	Mar-23	108			

www.gloshospitals.nhs.uk

Access Dashboard



This dashboard shows the most recent performance of metrics in the Access category. Exception reports are shown on the following pages.

Metric Topic	Metric	Targe Assura		Latest Performance & Variation		
RTT	Referral to treatment ongoing pathways 35+ Weeks (number)	No Targe		Mar-23	8,666	\sim
	Referral to treatment ongoing pathways 45+ Weeks (number)	No Target		Mar-23	3,885	$\bigcirc \bigcirc$
	Referral to treatment ongoing pathways over 52 weeks (number)	= 0	E	Mar-23	1,937	\sim
	Referral to treatment ongoing pathways under 18 weeks (%)	≥ 92.00%	Ŀ	Mar-23	66.14%	T
Stroke Care	% of patients admitted directly to the stroke unit in 4 hours	No Targe		Jan-23	88.20%	H.)
	% patients receiving a swallow screen within 4 hours of arrival	⁸ No Targe		Jan-23	90.20%	H.)
	Stroke care: percentage of patients receiving brain imaging within 1 hour	No Targe		Jan-23	88.2%	HA
	Stroke care: percentage of patients spending 90%+ time on stroke unit	≥ 85.0%	2	Dec-22	92.7%	H.)
Trauma & Orthopaedics	% fractured neck of femur patients meeting best practice criteria	≥ 65.00%	2	Jan-23	0.00%	\sim
Chinopaculos.	% of fracture neck of femur patients treated within 36 hours	⁵ ≥ 90.0%	2	Jan-23	100.0%	\bigcirc

6/36

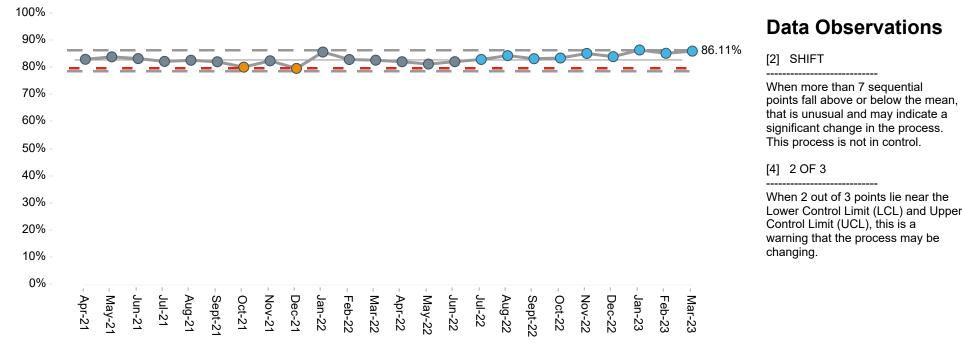
Access

SPC - Special Cause Variation



[487] % day cases of all electives

--- Target: > 80.00%



Commentary

Daycase rate of 79.4% has been achieved for February 2023. **Divisional Director - Surgery**

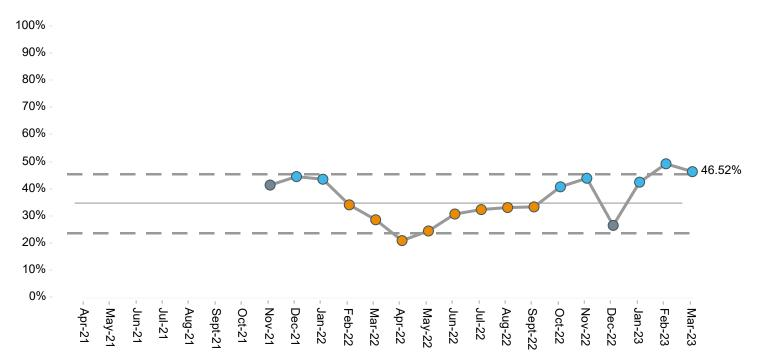
BEST CARE FOR EVERYONE

Access SPC - Special Cause Variation



[595] % of ambulance handovers < 30 minutes

- - Target: No Target



Commentary

Significant growth in total hours lost to ambulance handovers continues to reflect pressure on this metric. Actions proposed to improve flow at the back door, including more responsive flow co-ordinators and getting patients to the discharge lounge earlier.

Data Observations

[1] SINGLE POINT

Points which fall outside the grey dotted lines (process limits) are unusual and should be investigated. They represent a system which may be out of control.

[2] SHIFT

When more than 7 sequential points fall above or below the mean, that is unusual and may indicate a significant change in the process. This process is not in control.

[3] RUN

When there is a run of 7 increasing or decreasing sequential points, this may indicate a significant change in the process. This process

[4] 2 OF 3

is not in control.

When 2 out of 3 points lie near the Lower Control Limit (LCL) and Upper Control Limit (UCL), this is a warning that the process may be changing.

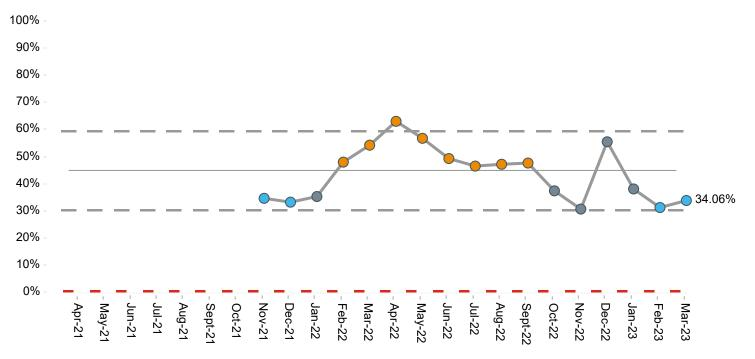
www.gloshospitals.nhs.uk

Access SPC - Special Cause Variation



[482] % of ambulance handovers over 60 minutes

- - - Target: ≤ 1.00%



Commentary

The number of handover delays over an hour, and the total number of hours lost to ambulance delays have increased significantly in March. This may reflect the higher footfall in the department and, anecdotally, the level of acuity of our patients.

Data Observations

[1] SINGLE POINT

Points which fall outside the grey dotted lines (process limits) are unusual and should be investigated. They represent a system which may be out of control.

[2] SHIFT

When more than 7 sequential points fall above or below the mean, that is unusual and may indicate a significant change in the process. This process is not in control.

[4] 2 OF 3

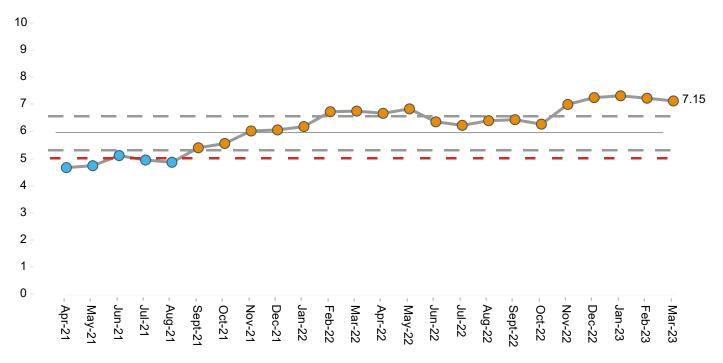
When 2 out of 3 points lie near the Lower Control Limit (LCL) and Upper Control Limit (UCL), this is a warning that the process may be changing.

Access **SPC - Special Cause Variation**



[188] Average length of stay (spell)

- - Target: ≤ 5.06



Commentary

Average length of stay now stabilised at 7.3. Work underway through 21 day reviews and system SBAR work to drive down the number of super stranded patients, which will drive down the overall average LOS. Consideration to the target may be needed as with the ongoing work unwell patients. This has been recognised within the national 23/24 planning process. **Deputy Chief Operating Officer**

Data Observations

[1] SINGLE POINT

Points which fall outside the grey dotted lines (process limits) are unusual and should be investigated. They represent a system which may be out of control.

[2] SHIFT

When more than 7 sequential points fall above or below the mean. that is unusual and may indicate a significant change in the process. This process is not in control.

[3] RUN

When there is a run of 7 increasing or decreasing sequential points, this may indicate a significant change in the process. This process is not in control.

2 OF 3 [4]

Lower Control Limit (LCL) and Upper Control Limit (UCL), this is a warning that the process may be changing.

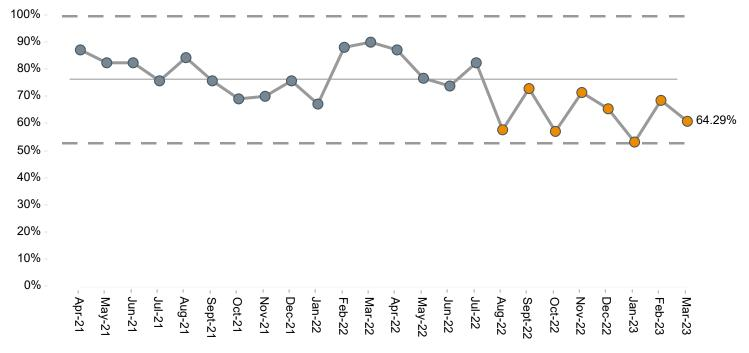
www.gloshospitals.nhs.uk

Access

SPC - Special Cause Variation

[180] Cancelled operations re-admitted within 28 days

- - Target: No Target



Commentary

In February there was a total of 10 patients cancelled on the day that could not be rescheduled within 28 days, which demonstrates a continued downward trend in actual numbers (with 26 and 35 in previous months). The reasons for these typically being sickness, equipment failure or theatre over-run.

Associate Director of Elective Care

www.gloshospitals.nhs.uk



Data Observations

[2] SHIFT

When more than 7 sequential points fall above or below the mean, that is unusual and may indicate a significant change in the process. This process is not in control.

[4] 2 OF 3

When 2 out of 3 points lie near the Lower Control Limit (LCL) and Upper Control Limit (UCL), this is a warning that the process may be changing.

100%

Access

SPC - Special Cause Variation

[170] Cancer - 2 week wait breast symptomatic referrals - - Target: ≥ 93.0%



NHS Foundation Trust

[4] 2 OF 3

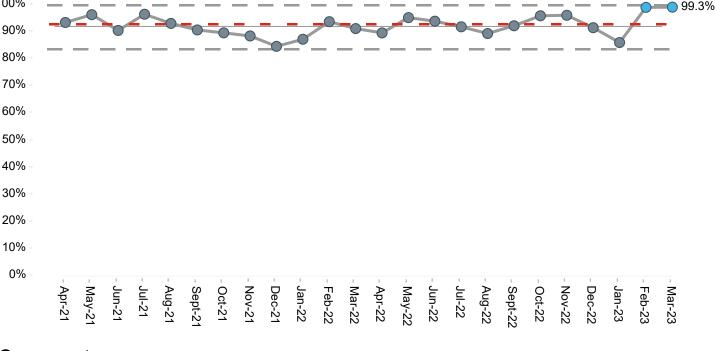
Gloucestershire Hospitals

When 2 out of 3 points lie near the Lower Control Limit (LCL) and Upper Control Limit (UCL), this is a warning that the process may be changing.

Commentary

Divisional Director of Operations





Commentary

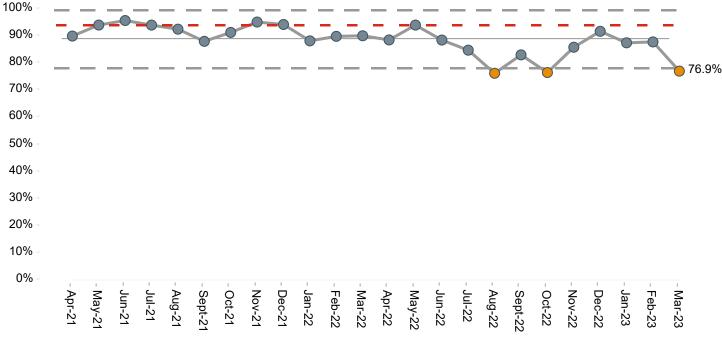
Divisional Director of Operations

www.gloshospitals.nhs.uk

40% 30% 20% 10% 0%

Access **SPC - Special Cause Variation**

[173] Cancer - 31 day diagnosis to treatment (subsequent – surgery) - - Target: ≥ 94.0%



Data Observations

[1] SINGLE POINT

Points which fall outside the grey dotted lines (process limits) are unusual and should be investigated. They represent a system which may be out of control.



www.gloshospitals.nhs.uk

100%

Access

SPC - Special Cause Variation

[175] Cancer - 62 day referral to treatment (urgent GP referral)

Data Observations

[1] SINGLE POINT


Points which fall outside the grey dotted lines (process limits) are unusual and should be investigated. They represent a system which may be out of control.

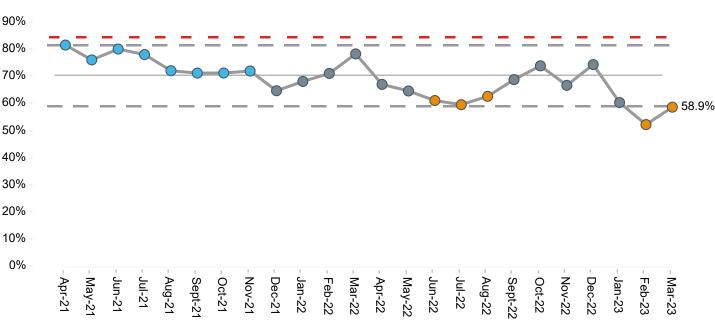
[2] SHIFT

When more than 7 sequential points fall above or below the mean, that is unusual and may indicate a significant change in the process. This process is not in control.

[4] 2 OF 3

When 2 out of 3 points lie near the Lower Control Limit (LCL) and Upper Control Limit (UCL), this is a warning that the process may be changing.





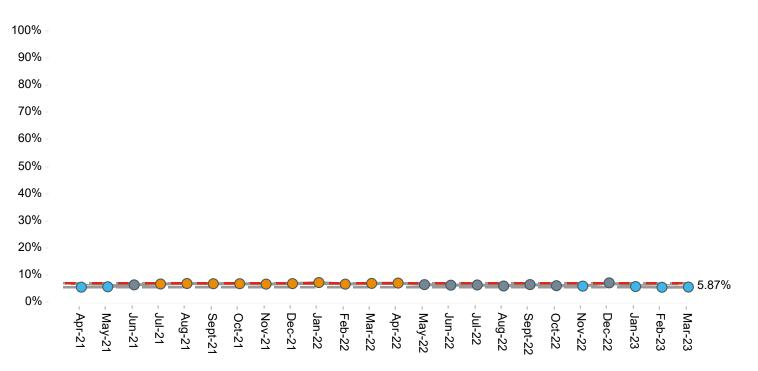
Gloucestershire Hospitals

Access SPC - Special Cause Variation



[491] Did not attend (DNA) rates

- - - Target: ≤ 7.60%



Commentary

The DNA rate has increased marginally to 5.88% but remains within the target of 7.6%. Associate Director of Elective Care

Data Observations

[1] SINGLE POINT

Points which fall outside the grey dotted lines (process limits) are unusual and should be investigated. They represent a system which may be out of control.

[2] SHIFT

When more than 7 sequential points fall above or below the mean, that is unusual and may indicate a significant change in the process. This process is not in control.

[4] 2 OF 3

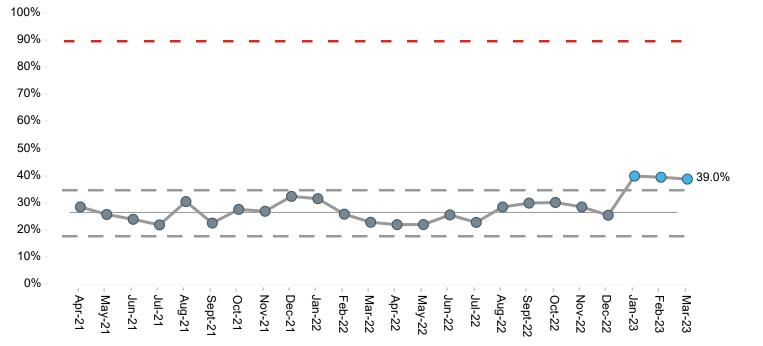
When 2 out of 3 points lie near the Lower Control Limit (LCL) and Upper Control Limit (UCL), this is a warning that the process may be changing.

16/36

Access

SPC - Special Cause Variation

[196] ED: % of time to start of treatment - under 60 minutes



Commentary

www.gloshospitals.nhs.uk

Although this metric has deteriorated very slightly in March, the level has hit a plateau below 100 minutes (on average). This represents a significant improvement compared with what was being achieved in 2022.



Data Observations

[1] SINGLE POINT

Points which fall outside the grey dotted lines (process limits) are unusual and should be investigated. They represent a system which may be out of control.

Commentary

Deputy Chief Operating Officer

17/36

www.gloshospitals.nhs.uk

Data Observations

Gloucestershire Hospitals

[1] SINGLE POINT

Points which fall outside the grey dotted lines (process limits) are unusual and should be investigated. They represent a system which may be out of control.

NHS Foundation Trust

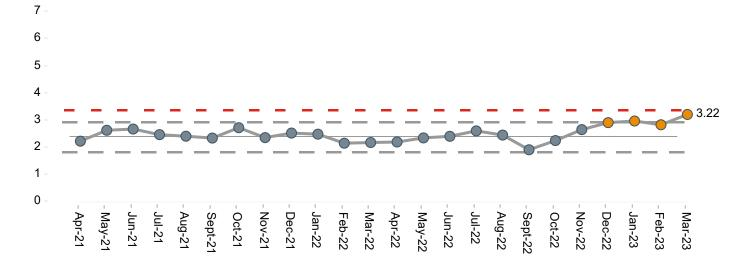
[4] 2 OF 3

BEST CARE FOR EVERYONE

When 2 out of 3 points lie near the Lower Control Limit (LCL) and Upper Control Limit (UCL), this is a warning that the process may be changing.

[190] Length of stay for general and acute elective spells (occupied bed days)

SPC - Special Cause Variation



Continued over performance within this metric, with patients staying on average 2.9 days against the target of less than 3.4

Access

10

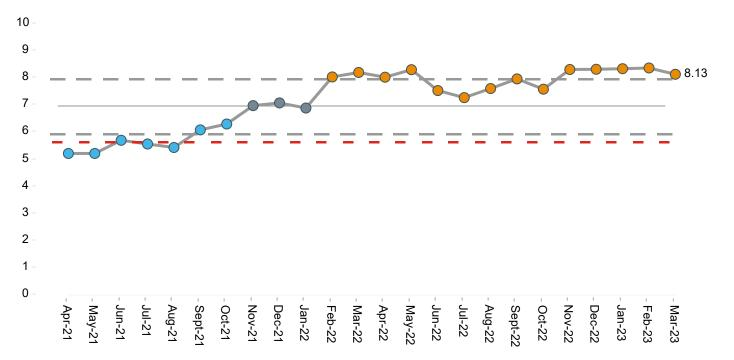
9

8

18/36

Access SPC - Special Cause Variation

[189] Length of stay for general and acute non-elective (occupied bed days) spells



Commentary

Clarification of our bed base and what constitutes as G&A bed as part of this years planning process. The LOS within G&A beds will subsequently reduce given the removal of GW1 as a therapy led ward. Ongoing work to drive down 21+ day patients as a % of our beds will also bring this figure towards the target.

Deputy Chief Operating Officer

BEST CARE FOR EVERYONE



Data Observations

[1] SINGLE POINT

Points which fall outside the grey dotted lines (process limits) are unusual and should be investigated. They represent a system which may be out of control.

[2] SHIFT

When more than 7 sequential points fall above or below the mean, that is unusual and may indicate a significant change in the process. This process is not in control.

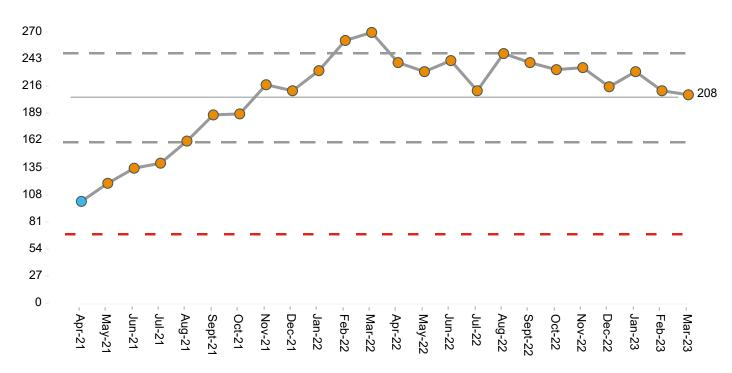
Access

SPC - Special Cause Variation

Gloucestershire Hospitals

[186] Number of patients stable for discharge

- - Target: ≤ 70



Commentary

Overall continued downward trajectory of our nCTR numbers. Latest figure 192, but has been as low as 184. Ongoing work with partners and internally to drive actions to ensure timely discharges [4]

Head of Therapy & OCT

Data Observations

[1] SINGLE POINT

Points which fall outside the grey dotted lines (process limits) are unusual and should be investigated. They represent a system which may be out of control.

[2] SHIFT

When more than 7 sequential points fall above or below the mean, that is unusual and may indicate a significant change in the process. This process is not in control.

[3] RUN

When there is a run of 7 increasing or decreasing sequential points, this may indicate a significant change in the process. This process is not in control.

[4] 2 OF 3

When 2 out of 3 points lie near the Lower Control Limit (LCL) and Upper Control Limit (UCL), this is a warning that the process may be changing.

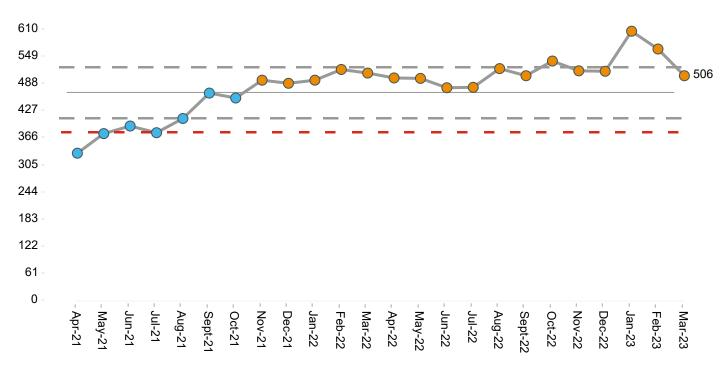
www.gloshospitals.nhs.uk

© Copyright Gloucestershire Hospitals NHS Foundation Trust

Access

SPC - Special Cause Variation

[288] Number of stranded patients with a length of stay of greater than 7 days



Commentary

www.gloshospitals.nhs.uk

Slight reduction in 7+ day patients within our bed base, however remains significantly over the target set. CADU now operational and driving 0-1 day length of stay. Additional improvement expected as we bring on line the LLOS predictor tool and MDT wrap around patients who did not meet the CTA at the point of admission **Deputy Chief Operating Officer**

Data Observations

[1] SINGLE POINT

Points which fall outside the grey dotted lines (process limits) are unusual and should be investigated. They represent a system which may be out of control.

[2] SHIFT

When more than 7 sequential points fall above or below the mean, that is unusual and may indicate a significant change in the process. This process is not in control.

[4] 2 OF 3

When 2 out of 3 points lie near the Lower Control Limit (LCL) and Upper Control Limit (UCL), this is a warning that the process may be changing.

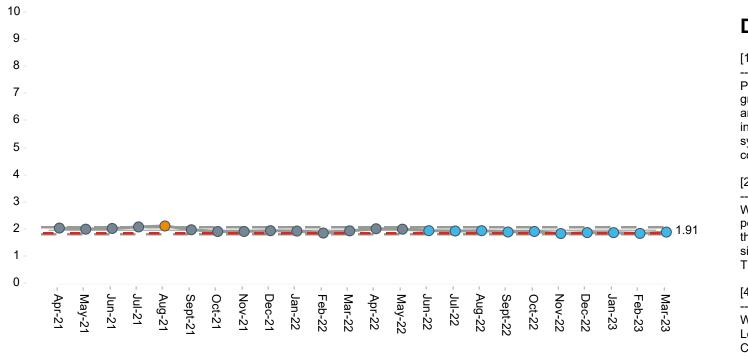


Access SPC - Special Cause Variation



[490] Outpatient new to follow up ratio's

- - - Target: ≤ 1.90



Commentary

Associate Director of Elective Care

Data Observations

[1] SINGLE POINT

Points which fall outside the grey dotted lines (process limits) are unusual and should be investigated. They represent a system which may be out of control.

[2] SHIFT

When more than 7 sequential points fall above or below the mean, that is unusual and may indicate a significant change in the process. This process is not in control.

[4] 2 OF 3

changing.

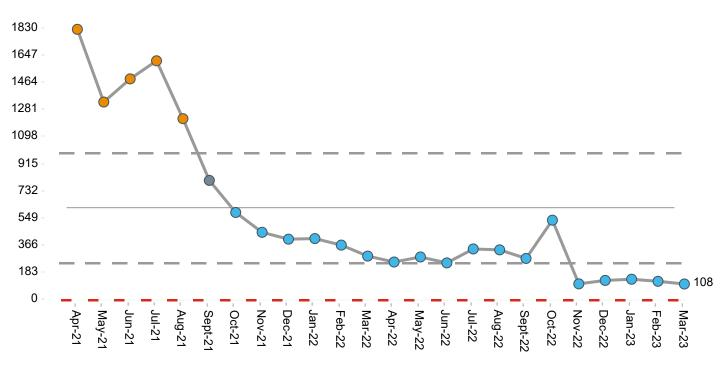
When 2 out of 3 points lie near the Lower Control Limit (LCL) and Upper Control Limit (UCL), this is a warning that the process may be

www.gloshospitals.nhs.uk

Access

SPC - Special Cause Variation

[567] Referral to treatment ongoing pathway over 70 Weeks (number)



Commentary

www.gloshospitals.nhs.uk

The only categories where a reduction in the number of patients waiting has been in both the 70 week and 78 week categories. For 70 weeks this has reduced to one of its lowest points of 108 patients. This has been largely influenced by the focus on those patients exceeding 78 weeks, which concluded the year with zero patients waiting over 78 weeks. **Associate Director of Elective Care**

Data Observations

[1] SINGLE POINT

Points which fall outside the grey dotted lines (process limits) are unusual and should be investigated. They represent a system which may be out of control.

[2] SHIFT

When more than 7 sequential points fall above or below the mean, that is unusual and may indicate a significant change in the process. This process is not in control.

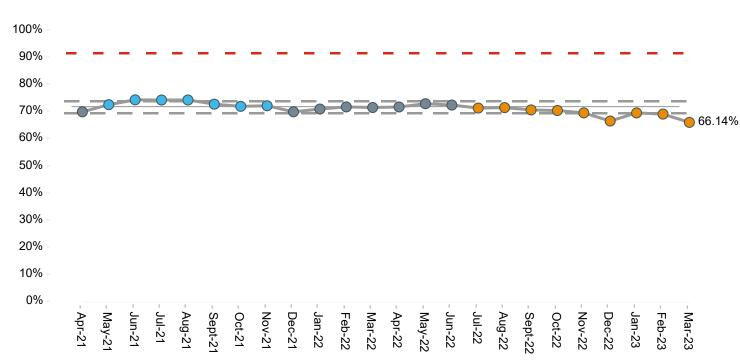
[4] 2 OF 3

When 2 out of 3 points lie near the Lower Control Limit (LCL) and Upper Control Limit (UCL), this is a warning that the process may be changing.



C C

- - Target: ≥ 92.00%



Commentary

See Planned Care Exception report for full details. RTT performance has remained stable with an anticipated position of around 69% which remains comparable to performance over the previous 2 months. **Associate Director of Elective Care**

Access

SPC - Special Cause Variation [164] Referral to treatment ongoing pathways under 18 weeks (%)

Gloucestershire Hospitals

Data Observations

[1] SINGLE POINT

Points which fall outside the grey dotted lines (process limits) are unusual and should be investigated. They represent a system which may be out of control.

[2] SHIFT

When more than 7 sequential points fall above or below the mean, that is unusual and may indicate a significant change in the process. This process is not in control.

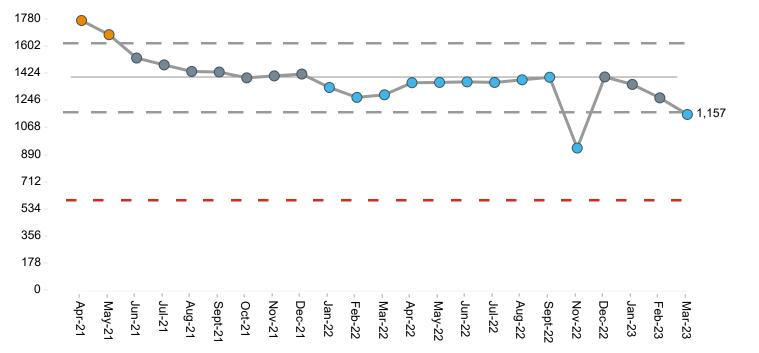
www.gloshospitals.nhs.uk

Access

SPC - Special Cause Variation

Gloucestershire Hospitals

[184] The number of planned/surveillance endoscopy patients waiting at month end NHS Foundation Trust



Commentary

As reported before the number of patients on the waiting list are of concern. The main issue is lack of workforce. A Demand and capacity modelling exercise will be undertaken to clearly define the required workforce but delivery of this is not expected until the summer. In the meantime, 2 locum Gastroenterologists are being employed to support activity delivery. A clinical Endoscopist has also been recruited which too, will support delivery.

General Manager of Endoscopy

www.gloshospitals.nhs.uk

Data Observations

[1] SINGLE POINT

Points which fall outside the grey dotted lines (process limits) are unusual and should be investigated. They represent a system which may be out of control.

[2] SHIFT

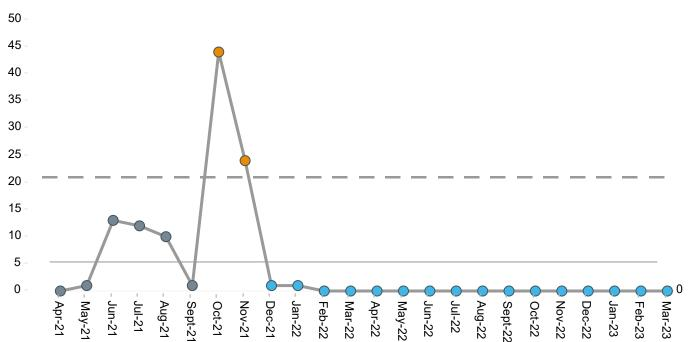
When more than 7 sequential points fall above or below the mean, that is unusual and may indicate a significant change in the process. This process is not in control.

Access SPC - Special Cause Variation

Gloucestershire Hospitals

[552] Urgent cancelled operations

- - Target: ↓ Lower



Commentary

Not given

www.gloshospitals.nhs.uk

Data Observations

[1] SINGLE POINT

Points which fall outside the grey dotted lines (process limits) are unusual and should be investigated. They represent a system which may be out of control.

[2] SHIFT

When more than 7 sequential points fall above or below the mean, that is unusual and may indicate a significant change in the process. This process is not in control.

Quality Dashboard

Gloucestershire Hospitals

This dashboard shows the most recent performance of metrics in the Quality category. Exception reports are shown on the following pages.

Metric Topic	Metric	Target & Assuranc		st Perforr Variatio	
Friends & Family Test	ED % positive	No Targe	Mar-23	79.3%	H
Tunny Tool	Inpatients % positive	No Targe	Mar-23	91.7%	(\mathbb{H})
	Maternity % positive	No Targe	Mar-23	86.1%	\bigcirc
	Outpatients % positive	No Targe	Mar-23	94.7%	
	Total % positive	No Targe	Mar-23	92.3%	
Infection Control	COVID-19 community-onset - First positive specimen <=2 days after admission	No Targe	Mar-23	387	\bigcirc
Control	COVID-19 hospital-onset definite healthcare-associated - First positive specimen >=1.	No Targe	Mar-23	748	\bigcirc
	COVID-19 hospital-onset indeterminate healthcare-associated - First positive specimen 3-7	No Targe	Mar-23	572	\bigcirc
	COVID-19 hospital-onset probably healthcare-associated - First positive specimen 8-1.	No Targe	Mar-23	557	\bigcirc
	Clostridium difficile - infection rate per 100,000 bed days	↓ Lower	Mar-23	14.7	\bigcirc
	MRSA bacteraemia - infection rate per 100,000 bed days	↓ Lower	Mar-23	0.0	\bigcirc
	MSSA - infection rate per 100,000 bed days	≤ 12.7	Mar-23	14.7	\bigcirc
	Number of MSSA bacteraemia cases	≤8	Diar-23	4	\bigcirc
	Number of bed days lost due to infection control outbreaks	↓ Lower	Mar-23	125	< €
	Number of community-onset healthcare-associated Clostridioides difficile cases per month	≤5	Mar-23	2	\bigcirc
	Number of ecoli cases	No Targe	Mar-23	2	\bigcirc
	Number of hospital-onset healthcare-associated Clostridioides difficile cases per month	≤5	Mar-23	2	\bigcirc
	Number of klebsiella cases	No Targe	Mar-23	0	
	Number of pseudomona cases	No Targe	Mar-23	1	\bigcirc
	Number of trust apportioned Clostridium difficile cases per month	< 10	Mar-23	4	\bigcirc

Metric Topic	Metric		Target & Latest Performance & Assurance Variation			
Infection Control	Number of trust apportioned MRSA bacteraemia	= 0	2	Mar-23	0	$\bigcirc \bigcirc \bigcirc$
Maternity	% PPH >1.5 litres	↓ Lower		Mar-23	2.9%	\bigcirc
	% breastfeeding (discharge to CMW)	= 0.0%	F	Mar-23	61.7%	\bigcirc
	% breastfeeding (initiation)	No Targe		Mar-23	79.4%	\bigcirc
	% of women smoking at delivery	≤ 14.50%	P	Mar-23	9.41%	\bigcirc
	% of women that have an induced labour	≤ 30.00%	2	Mar-23	30.86%	\bigcirc
	% stillbirths as percentage of all pregnancies	< 0.52%	2	Mar-23	0.00%	\bigcirc
	Number of births less than 27 weeks	No Targe		Feb-23	4	\bigcirc
	Number of births less than 34 weeks	No Targe		Mar-23	7	\bigcirc
	Number of births less than 37 weeks	No Targe		Mar-23	46	\bigcirc
	Number of maternal deaths	No Targe		Mar-23	0	\bigcirc
	Percentage of babies <3rd centile born > 37+6 weeks	No Targe		Mar-23	1.9%	\bigcirc
	Total births	No Target		Mar-23	424	\bigcirc
Mortality	Number of deaths of patients with a learning disability	No Targe		Mar-23	2	\bigcirc
	Number of inpatient deaths	No Targe		Mar-23	172	\bigcirc
	Summary hospital mortality indicator (SHMI) - national data	No Targe		Sept-22	1.124	(\mathbb{H})
MSA	Number of breaches of mixed sex accommodation	≤ 10	2	Mar-23	40	
Patient Advice and	% of PALS concerns closed in 5 days	No Target		Mar-23	82%	
Liaison Service (PA	Number of PALS concerns logged	↓ Lower		Mar-23	337	$\bigcirc \bigcirc$
Patient Safety Incid	Medication error resulting in low harm	↓ Lower		Mar-23	12	

© Copyright Gloucestershire Hospitals NHS Foundation Trust

26/36

www.gloshospitals.nhs.uk

Quality Dashboard

Gloucestershire Hospitals

This dashboard shows the most recent performance of metrics in the Quality category. Exception reports are shown on the following pages.

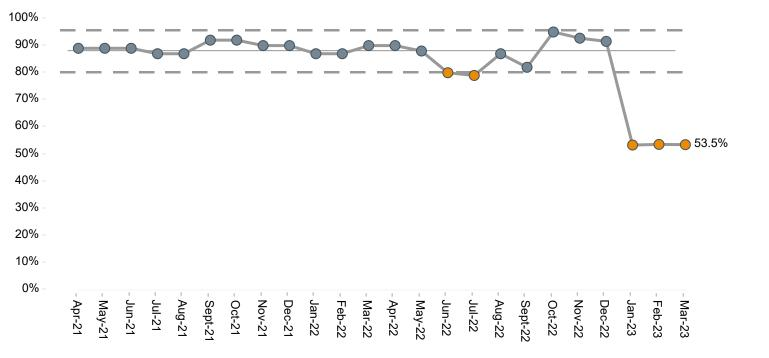
Patient Safety IncidentsMedication error resulting in moderate harm↓ LowerMar-230Medication error resulting in severe harm↓ LowerMar-230Number of category 2 pressure ulcers acquired as in-patient↓ LowerMar-2338Number of category 3 pressure ulcers acquired as in-patient↓ LowerMar-233Number of category 4 pressure ulcers acquired as in-patient↓ LowerMar-230Number of category 4 pressure ulcers acquired as in-patient↓ LowerMar-230Number of deep tissue injury pressure ulcers acquired as in-patient↓ LowerMar-2320Number of falls per 1,000 bed days↓ LowerMar-236.50Number of patient safety incidents - severe harm (major/death)No TargelMar-236Number of unstagable pressure ulcers acquired as µ Lower↓ LowerMar-2319Safeguarding packageLevel 2 safeguarding adult training - e-learning packageNo TargelNov-2270.74%Number of DoLs applied forNo TargelMar-238585Total ED attendances aged 0-18 with DSH↓ LowerMar-2339Total admissions aged 0-17 with an eating disorder head injuries/long bone fracturesLowerMar-230Total attendances for infants aged < 6 months, other serious injuryLowerMar-230		t Perform Variatio	Lates	Target & Assurance	Metric	Metric Topic
Incidents Medication error resulting in severe harm I Lower Mar-23 0 Number of category 2 pressure ulcers acquired as in-patient I Lower Mar-23 38 Number of category 3 pressure ulcers acquired as in-patient I Lower Mar-23 3 Number of category 4 pressure ulcers acquired as in-patient I Lower Mar-23 0 Number of category 4 pressure ulcers acquired as in-patient I Lower Mar-23 0 Number of category 4 pressure ulcers acquired as in-patient I Lower Mar-23 0 Number of falls per 1,000 bed days I Lower Mar-23 6.50 Number of falls per 1,000 bed days I Lower Mar-23 3 Number of patient safety incidents - severe harm (major/death) No Targel Mar-23 19 Safeguarding Level 2 safeguarding adult training - e-learning package No Targel Nor-22 70.74% Number of DoLs applied for No Targel Mar-23 85 39 Total admissions aged 0-17 with DSH I Lower Mar-23 39 39 Total admissions aged 0-17 with DSH I Lower	\bigcirc	0	Mar-23	↓ Lower	Medication error resulting in moderate harm	
in-patient in-patient in-patient in-patient Mar-23 36 Number of category 3 pressure ulcers acquired as in-patient in-patient Mar-23 0 Number of category 4 pressure ulcers acquired as in-patient in-patient Mar-23 0 Number of deep tissue injury pressure ulcers acquired as in-patient in-patient Mar-23 20 Number of falls per 1,000 bed days in-patient Mar-23 6.50 Number of falls resulting in harm (moderate/severe) in-patient Mar-23 6 Number of patient safety incidents - severe harm (major/death) No Targel Mar-23 19 Safeguarding Level 2 safeguarding adult training - e-learning package No Targel Nov-22 70.74% Number of DoLs applied for No Targel Mar-23 85 Total ED attendances aged 0-18 with DSH incover Mar-23 39 Total admissions aged 0-17 with an eating disorder incover Mar-23 2 Total attendances for infants aged < 6 months, all head injuries/long bone fractures incover Mar-23 0	\bigcirc	0	Mar-23	↓ Lower	Medication error resulting in severe harm	
in-patient<	\bigcirc	38	Mar-23	↓ Lower		-
in-patient in-patient <td>\bigcirc</td> <td>3</td> <td>Mar-23</td> <td>↓ Lower</td> <td></td> <td></td>	\bigcirc	3	Mar-23	↓ Lower		
acquired as in-patient I Lower Mar-23 20 Number of falls per 1,000 bed days I Lower Mar-23 6.50 Number of falls resulting in harm (moderate/severe) I Lower Mar-23 3 Number of patient safety incidents - severe harm (major/death) No Targel Mar-23 6 Number of unstagable pressure ulcers acquired as in-patient I Lower Mar-23 19 Safeguarding Level 2 safeguarding adult training - e-learning package No Targel Nov-22 70.74% Number of DoLs applied for No Targel Mar-23 87 Total ED attendances aged 0-18 with DSH Lower Mar-23 39 Total admissions aged 0-17 with an eating disorder Lower Mar-23 2 Total attendances for infants aged < 6 months, all head injuries/long bone fractures Lower Mar-23 0	\bigcirc	0	Mar-23	↓ Lower		-
Number of falls resulting in harm (moderate/severe)I LowerMar-233Number of patient safety incidents - severe harm (major/death)No TargelMar-236Number of unstagable pressure ulcers acquired as in-patientI LowerMar-2319SafeguardingLevel 2 safeguarding adult training - e-learning packageNo TargelNov-2270.74%Number of DoLs applied forNo TargelMar-2387Total ED attendances aged 0-18 with DSHI LowerMar-2385Total admissions aged 0-17 with an eating disorderI LowerMar-232Total admissions aged 0-17 with an eating disorderI LowerMar-232Total attendances for infants aged < 6 months, all head injuries/long bone fracturesLowerMar-230Total attendances for infants aged < 6 months, other LowerMar-230	🕭	20	Mar-23	↓ Lower		
Number of patient safety incidents - severe harm (major/death) No Targel Mar-23 6 Number of unstagable pressure ulcers acquired as in-patient ↓ Lower Mar-23 19 Safeguarding Level 2 safeguarding adult training - e-learning package No Targel Nov-22 70.74% Number of DoLs applied for No Targel Mar-23 87 Total ED attendances aged 0-18 with DSH ↓ Lower Mar-23 85 Total admissions aged 0-17 with DSH ↓ Lower Mar-23 39 Total admissions aged 0-17 with an eating disorder ↓ Lower Mar-23 2 Total attendances for infants aged < 6 months, all head injuries/long bone fractures ↓ Lower Mar-23 0 Total attendances for infants aged < 6 months, other	\bigcirc	6.50	Mar-23	↓ Lower	Number of falls per 1,000 bed days	
(major/death) Not rarget Mar-23 0 Number of unstagable pressure ulcers acquired as in-patient ↓ Lower Mar-23 19 Safeguarding Level 2 safeguarding adult training - e-learning package No Target Nov-22 70.74% Number of DoLs applied for No Target Mar-23 87 Total ED attendances aged 0-18 with DSH ↓ Lower Mar-23 85 Total admissions aged 0-17 with DSH ↓ Lower Mar-23 39 Total admissions aged 0-17 with an eating disorder ↓ Lower Mar-23 2 Total attendances for infants aged < 6 months, all head injuries/long bone fractures ↓ Lower Mar-23 0 Total attendances for infants aged < 6 months, other	\bigcirc	3	Mar-23	↓ Lower	Number of falls resulting in harm (moderate/severe)	-
in-patient Lower Mar-23 19 Safeguarding Level 2 safeguarding adult training - e-learning package No Targel Nov-22 70.74% Number of DoLs applied for No Targel Mar-23 87 Total ED attendances aged 0-18 with DSH ↓ Lower Mar-23 85 Total admissions aged 0-17 with DSH ↓ Lower Mar-23 39 Total admissions aged 0-17 with an eating disorder ↓ Lower Mar-23 2 Total attendances for infants aged < 6 months, all head injuries/long bone fractures	\bigcirc	6	Mar-23	No Targe		-
Saleguarding package No Targel No 722 70.74% Number of DoLs applied for No Targel Mar-23 87 Total ED attendances aged 0-18 with DSH ↓ Lower Mar-23 85 Total admissions aged 0-17 with DSH ↓ Lower Mar-23 39 Total admissions aged 0-17 with an eating disorder ↓ Lower Mar-23 2 Total attendances for infants aged < 6 months, all head injuries/long bone fractures		19	Mar-23	↓ Lower		-
Total ED attendances aged 0-18 with DSH ↓ Lower Mar-23 85 Total admissions aged 0-17 with DSH ↓ Lower Mar-23 39 Total admissions aged 0-17 with an eating disorder ↓ Lower Mar-23 2 Total admissions aged 0-17 with an eating disorder ↓ Lower Mar-23 2 Total attendances for infants aged < 6 months, all head injuries/long bone fractures	\bigcirc	70.74%	Nov-22	No Targe		Safeguarding
Total admissions aged 0-17 with DSH ↓ Lower Mar-23 39 Total admissions aged 0-17 with an eating disorder ↓ Lower Mar-23 2 Total attendances for infants aged < 6 months, all head injuries/long bone fractures	\bigcirc	87	Mar-23	No Targe	Number of DoLs applied for	
Total admissions aged 0-17 with an eating disorder ↓ Lower Mar-23 2 Total attendances for infants aged < 6 months, all head injuries/long bone fractures	\bigcirc	85	Mar-23	↓ Lower	Total ED attendances aged 0-18 with DSH	-
Total attendances for infants aged < 6 months, all head injuries/long bone fractures	\bigcirc	39	Mar-23	↓ Lower	Total admissions aged 0-17 with DSH	
head injuries/long bone fractures Lower Mar-23 0 Total attendances for infants aged < 6 months, other	\bigcirc	2	Mar-23	↓ Lower	Total admissions aged 0-17 with an eating disorder	
		0	Mar-23	↓ Lower		-
	A.	0	Mar-23	↓ Lower	•	-
Total number of maternity social concerns forms No Targel Mar-23 86	\bigcirc	86	Mar-23	No Targe		
Serious Number of never events reported = 0 Ar-23 0	\bigcirc	0	Mar-23	= 0 (?)	Number of never events reported	
Number of serious incidents reported ↓ Lower Mar-23 4	\bigcirc	4	Mar-23	↓ Lower	Number of serious incidents reported	

Metric Topic	Metric	Target & Assurance	Latest Performance & Variation
Serious Incidents	Percentage of serious incident investigations completed within contract timescale	> 80%	Mar-23 10,000% 😥
moldonto	Serious incidents - 72 hour report completed within contract timescale	> 90.0%	Mar-23 10,000.0% 😥
VTE Protection	% of adult inpatients who have received a VTE risk assessment	No Targe	Mar-23 53.5% ญ

27/36



[125] % of adult inpatients who have received a VTE risk assessment



Data Observations

[1] SINGLE POINT

Points which fall outside the grey dotted lines (process limits) are unusual and should be investigated. They represent a system which may be out of control.

Commentary

A review of the pathway for the electronic recording of VTE risk assessment is underway, parts of the pathway may need redesign to ensure the risk assessment is recorded accurately.

Quality Improvement & Safety Director

www.gloshospitals.nhs.uk



Data Observations

Points which fall outside the

grey dotted lines (process limits) are unusual and should be

investigated. They represent a system which may be out of

When 2 out of 3 points lie near the Lower Control Limit (LCL) and Upper

Control Limit (UCL), this is a warning that the process may be

[1] SINGLE POINT

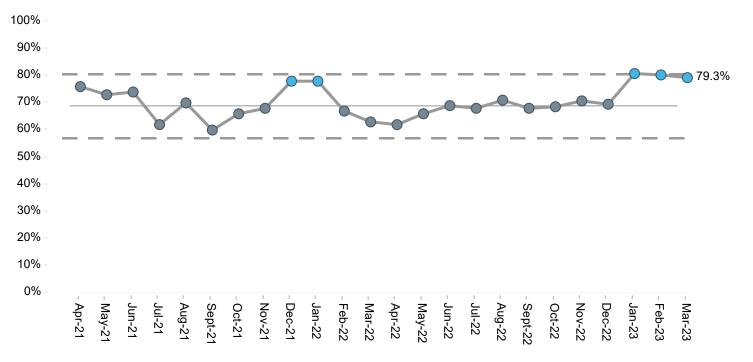
control.

[4] 2 OF 3

changing.

[154] ED % positive

- - Target: No Target



Commentary

The current positive FFT score for ED is at 79.3% across both sites, a slight decrease from 80.3% in February 2023.

This score,

although a slight decrease is still above the average. This is the second month of a slight decrease so we will monitor this position.

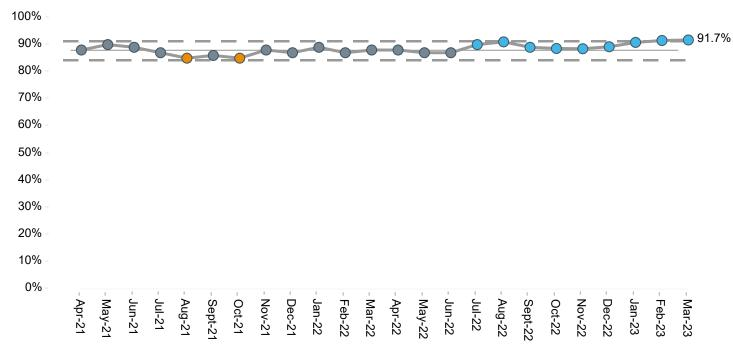
The main theme remains focussed on wait times, which remains reflective of the operational pressures in the department. The team are receive and review reports on the feedback weekly, both FFT and PALS, and are supporting real time improvement in response to any emerging themes. This approach has seen the departments achieve above average scores for the past 5 months.

Updates are provided itals.nhs.uk through to QDG.



[153] Inpatients % positive

- - Target: No Target



Commentary

Inpatient % positive 91.5%

The current positive FFT score for Inpatient and Daycase is at 91.7%, a slight increase from 91.5% in January and is the fourth month of increase in score and marks the ninth month of the score above the average of 87% and the second month above the upper control limit.

There is not one initiative that will have driven this increase and we are working with divisional

teams to understand further the influencing factors on this improving score. There are a large number of comments that reference staff working really hard and providing good care but that there are just not enough of them. The main themes in the comments from patients however, remain focussed on lack of staff to be able to provide basic care, communication, corridor care and the ward

environmegloshospitals.nhs.uk

BEST CARE FOR EVERYONE

Updates will be reported through Quality Delivery Group via divisional reports and the Patient Experience Report. 30/36^{Head} of Quality

Data Observations

[1] SINGLE POINT

Points which fall outside the grey dotted lines (process limits) are unusual and should be investigated. They represent a system which may be out of control.

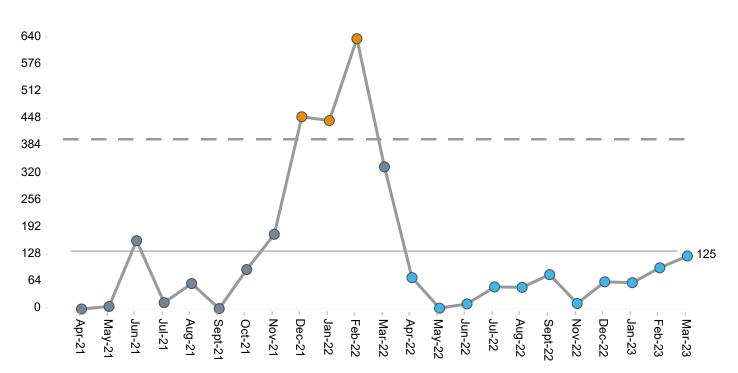
[2] SHIFT

When more than 7 sequential points fall above or below the mean, that is unusual and may indicate a significant change in the process. This process is not in control.

[4] 2 OF 3

When 2 out of 3 points lie near the Lower Control Limit (LCL) and Upper Control Limit (UCL), this is a warning that the process may be changing.

[455] Number of bed days lost due to infection control outbreaks - - - Target: | Lower



Commentary

During March 2023 125 bed days we lost due to outbreaks mostly associated with transmission of COVID-19 which increased significantly throughout March compared to February and one ongoing outbreak of Norovirus. The IPCT reviewed all outbreak affected areas and supported use of empty beds where possible for patients who were deemed safe to use them this significantly reduced the number of empty beds in closed areas. The IPCT continued to also support with ensuring implementation of effective IPC practices to minimise risk of transmission including use of single room isolation, testing and cleaning.

Associate Chief Nurse, Director of Infection Prevention & Control



Data Observations

[1] SINGLE POINT

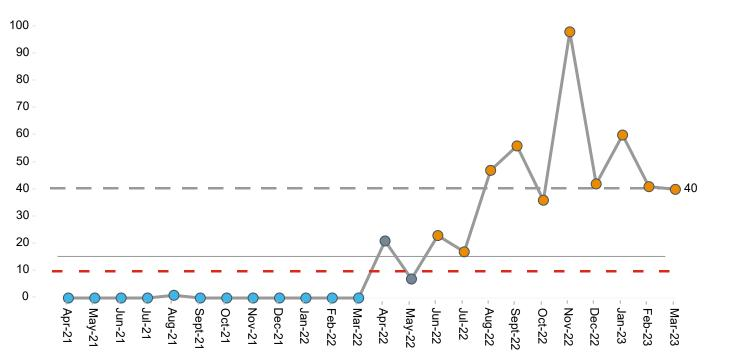
Points which fall outside the grey dotted lines (process limits) are unusual and should be investigated. They represent a system which may be out of control.

[2] SHIFT

When more than 7 sequential points fall above or below the mean. that is unusual and may indicate a significant change in the process. This process is not in control.



[148] Number of breaches of mixed sex accommodation



Commentary

Mixed sex accommodation breaches are currently recorded manually and in accordance with national guidelines. Breaches are not planned and are almost always a result of operational pressures. Divisions are being tasked with improvement plans, surgery have this as part of the CQC plan and medicine are working up a plan in relation to breaches in unscheduled care. Associate Chief Nurse, Director of Infection Prevention & Control

Data Observations

[1] SINGLE POINT

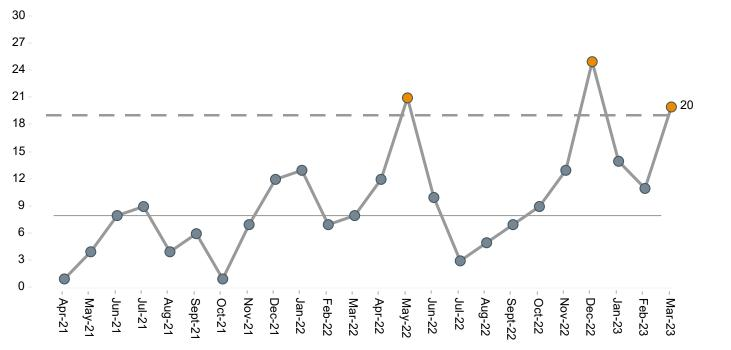
Points which fall outside the grey dotted lines (process limits) are unusual and should be investigated. They represent a system which may be out of control.

[2] SHIFT

When more than 7 sequential points fall above or below the mean, that is unusual and may indicate a significant change in the process. This process is not in control.

Gloucestershire Hospitals

[462] Number of deep tissue injury pressure ulcers acquired as in-patient



Data Observations

[1] SINGLE POINT

Points which fall outside the grey dotted lines (process limits) are unusual and should be investigated. They represent a system which may be out of control.

Pressure ulcers have increased over the winter period. Contributing factors include prolonged immobility in the pre-hospital and emergency care stage of admission and lack of regular repositioning.

Hospital acquired pressure ulcers are very sensitive to nurse staffing

levels. Where there is a reduced amount of nursing hours available there is a clear correlation to the development of pressure ulcers, this can be due to reduced numbers of nursing staff but is more commonly due to more patients on each ward than the staffing model permits.

Current improvement focus is on specialist review of all hospital-acquired pressure ulcers to validate categorisation and give

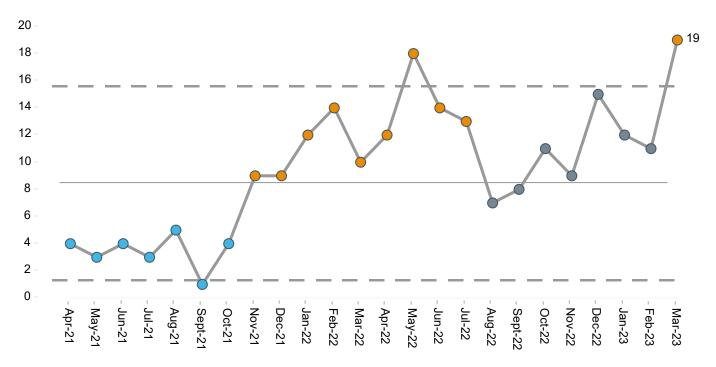
specialist advice to prevent deterioration. New equipment procured and available in the equipment library. React to red study days are now taking place monthly to increase throughput. Associate Chief Nurse, Director of Infection Prevention & Control

-33/36

© Copyright Gloucestershire Hospitals NHS Foundation Trust



[461] Number of unstagable pressure ulcers acquired as in-patient



Commentary

We have seen a significant increase in pressure ulcers since boarding was introduced to ward corridors. This does not affect patients in the corridor but is an effect of reducing the available nursing time to other patients overall. Associate Chief Nurse, Director of Infection Prevention & Control

Data Observations

[1] SINGLE POINT

Points which fall outside the grey dotted lines (process limits) are unusual and should be investigated. They represent a system which may be out of control.

[2] SHIFT

When more than 7 sequential points fall above or below the mean, that is unusual and may indicate a significant change in the process. This process is not in control.

[4] 2 OF 3

When 2 out of 3 points lie near the

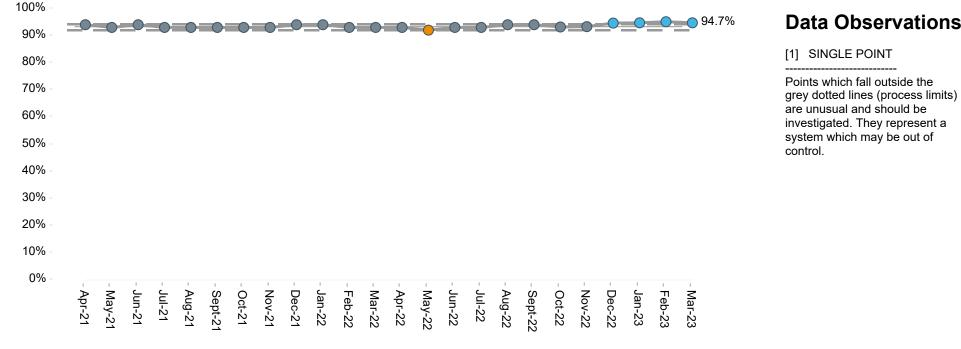
Lower Control Limit (LCL) and Upper Control Limit (UCL), this is a warning that the process may be changing.

www.gloshospitals.nhs.uk



[291] Outpatients % positive

- - Target: No Target



Commentary

Outpatient % positive 94.7%

The current positive FFT score for Outpatients is 94.7%, a slight decrease from 95.1% in February. However, this is the fourth month of the positive score being above the upper limit.

Comments remain overall positive with many saying 'thank

you'. The main themes on areas for improvement continue to be on waits for appointments, waits in the outpatient departments and appointments feeling rushed.

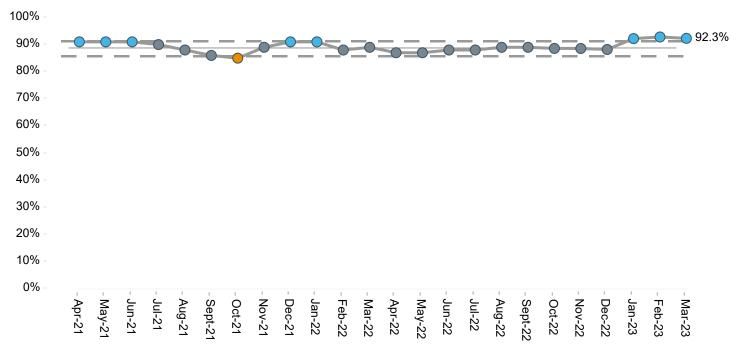
Head of Quality

www.gloshospitals.nhs.uk



[156] Total % positive

- - - Target: No Target



Data Observations

[1] SINGLE POINT

Points which fall outside the grey dotted lines (process limits) are unusual and should be investigated. They represent a system which may be out of control.

[4] 2 OF 3

When 2 out of 3 points lie near the Lower Control Limit (LCL) and Upper Control Limit (UCL), this is a warning that the process may be changing.

Commentary

The overall Trust FFT positive score has seen a slight decrease this month to 92.3% compared to 92.8% in February. Our overall score does, however, move us above the upper control limit for the third month running. This is largely due to increases in the positive FFT score for all care types and above average scores for 3/4 care types including ED which contributes a significant number of responses to our overall score.

Divisions provide updates through QDG each quarter on improvement plans happening within divisions, and the patient experience team have amended the current reporting offer to improve the way that FFT and PALS data is triangulated to support improvement plans. Further improvements will continue to be identified.

Head of Quality

www.gloshospitals.nhs.uk

KEY ISSUES AND ASSURANCE REPORT Audit and Assurance Committee, 28 March 2023 The Committee fulfilled its role as defined within its terms of reference. The reports received by the Committee and the levels of assurance are set out below. Minutes of the meeting are available.				
Item	Rationale for rating	Actions/Outcome		
None Items rated Ambe				
		Actions (Outcome		
Item Internal Audit Progress Report	Rationale for rating The outpatient clinic management review had been finalised; however, executive sign off had been delayed and was not available at the time of the meeting. The Committee was advised that the Head of Internal Audit Opinion would seek assurance from engagement in reviews and follow ups, and improvement in recommendation completions would be required.	Actions/Outcome The outpatient clinic management review would be received in May.		
	Follow up Report The Committee received a summary of completed and overdue recommendations. Fifteen recommendations had been made from 2022-23 audit reports; two recommendations related to risk maturity had been completed, with three risk maturity and two HFMA recommendations now due. There was no response related to one further risk maturity recommendation. Eight recommendations were not yet due.	A data cleansing exercise would be undertaken to close down older outstanding recommendations. A rationale for risk closure would be discussed at the next meeting.		
	Accounts Payable Internal Audit Review			
	The review was given a Substantial rating for Design Opinion and Design Effectiveness, with a number of areas of good practice identified. One key finding had been raised, related to new suppliers and the need to undertake appropriate due diligence checks.			
	Internal Audit Plan 2023-24 The Committee discussed the draft plan, and agreed that the Freedom to Speak Up Guardian review would not take place in Q1, however appraisal and revalidation review could go ahead as planned.	Executives would review and finalise the plan to ensure timings of key reviews were appropriate. Virtual approval would be sought from the		
GMS Report	 Key points were noted as follows: Internal audit progress was slightly behind for 2022-23, although almost completed. The internal audit plan for 2023-24 had been approved by GMS Board. Staffing remained a key concern. A high-level single tender waiver dashboard had been appended to the main report for information; additional analysis would take place to reflect the response to the capital programme. 	Committee. Additional analysis into waiver activity would be discussed at the next meeting.		
Risk Assurance Report	Two new risks had been added to the register. The Committee discussed the assurance that would need to be taken to provide understanding on the risks underlying the key performance indicators and how the report would be structured to highlight the framework used. The report would also include immediate internal learning points, as well as wider strategic learning. Inclusion of immediate internal learning and wider strategic learning.	The CEO and Chair of the Committee would agree the format and level of assurance required within the report.		
Items Rated Green				
Item	Rationale for rating	Actions/Outcome		
External Audit	Interim audit was progressing well, with a few samples outstanding but	None.		

	Assurance key		
Rating	Level of Assurance		
Green	Assured – there are no gaps.		
Amber	Partially assured - there are gaps in assurance but we are assured appropriate plans are in place to address these.		
Red	Not assured - there are significant gaps in assurance and we are not assured as to the adequacy of action plans.		

Progress Report	nothing concerning. Timetables for GMS and charity audits were in		
place.			
	Auditors would test the value of provision for healthcare support		
	workers. The Committee noted that more work would be taking place		
	on site and would be coordinated with teams.		
Losses and	The Committee noted 12 ex-gratia payments totalling £4735 and	None.	
Compensations approved the write-off of 242 invoices with a total credit value of			
Report	£2,600.77.		
Single Tender Actions	Four waivers had been processed within the reporting period, with a	None.	
Report	value of £289,610.		
Items not Rated			
None.			
Impact on Board Assurance Framework (BAF)			

The full Board Assurance Framework was received; the usual monthly review process would be undertaken to continue to refine the risks and associated actions. Further work to ensure the BAF was utilised fully in committee meetings would be undertaken. The Committee encouraged executives to review the risk target scores to ensure they were appropriately ambitious.